

# **DECISION AND RATE ORDER**

EB-2020-0048

## **OSHAWA PUC NETWORKS INC.**

Application for electricity distribution rates and other charges beginning January 1, 2021

**BEFORE: Emad Elsayed** 

Presiding Commissioner

Robert Dodds Commissioner

Cathy Spoel
Commissioner

**February 18, 2021** 



## **TABLE OF CONTENTS**

2       THE PROCESS       3         3       DECISION       4         4       IMPLEMENTATION       6         5       ORDER       7         SCHEDULE A       9         SCHEDULE B       10	1	INTRODUCTION AND SUMMARY	1
4 IMPLEMENTATION	2	THE PROCESS	3
5 ORDER	3	DECISION	4
SCHEDULE A9	4	IMPLEMENTATION	6
	5	ORDER	7
SCHEDULE B10	SCHED	ULE A	9
	SCHED	ULE B	10

## 1 INTRODUCTION AND SUMMARY

Oshawa PUC Networks Inc. (Oshawa PUC Networks) filed an application with the Ontario Energy Board (OEB) to change its electricity distribution rates effective January 1, 2021. Under section 78 of the *Ontario Energy Board Act, 1998*<sup>1</sup>, a distributor must apply to the OEB to change the rates it charges its customers.

Oshawa PUC Networks provides electricity distribution services to approximately 60,000 residential, commercial, and industrial customers in the City of Oshawa.

The OEB's Renewed Regulatory Framework for Electricity (RRF)<sup>2</sup> and Handbook for Utility Rate Applications<sup>3</sup> provide distributors with performance-based rate application options that support the cost-effective planning and efficient operation of a distribution network. This framework provides an appropriate alignment between a sustainable, financially viable electricity sector and the expectations of customers for reliable service at a reasonable price.

Oshawa PUC Networks asked the OEB to approve its rates for five years using the Price Cap Incentive rate-setting (IR) option. With an approved test year (2021), Oshawa PUC Networks can apply to have its rates adjusted mechanistically in each of the following four years based on inflation and the OEB's assessment of Oshawa PUC Networks' efficiency.

A settlement conference was held on January 6, 7, and 8, 2021, which was attended by Oshawa PUC Networks and the intervenors in this proceeding, namely: Association of Major Power Consumers in Ontario (AMPCO), Consumers Council of Canada (CCC), Distributed Resource Coalition (DRC), Energy Probe Research Foundation (Energy Probe), Pollution Probe, School Energy Coalition (SEC) and Vulnerable Energy Consumers Coalition (VECC) (collectively, the parties). OEB staff also attended the conference but was not a party to the settlement. On February 3, 2021, the parties filed a settlement proposal, which represented a complete settlement on all issues. On February 5, 2021, a corrected version of the settlement proposal was filed which only made corrections to Attachment A. OEB staff filed its submission on the settlement proposal on February 10, 2021.

Having considered the corrected settlement proposal and submissions of OEB staff, the OEB approves the corrected settlement proposal as filed.

\_

<sup>&</sup>lt;sup>1</sup> Ontario Energy Board Act, 1998 S.O. 1998, c. 15, Schedule. B

<sup>&</sup>lt;sup>2</sup> Renewed Regulatory Framework for Electricity Distributors: A Performance-Based Approach, October 18, 2012

<sup>&</sup>lt;sup>3</sup> Handbook for Utility Rate Applications, October 13, 2016

As a result of this Decision and Rate Order, it is estimated that for a typical residential customer with a monthly consumption of 750 kWh, the total bill impact will be an increase of about \$1.84 per month before taxes and the Ontario Electricity Rebate, or 1.48%.

## **2 THE PROCESS**

Oshawa PUC Networks filed an application on July 24, 2020 for 2021 rates under the Price-Cap IR option of the RRF. The application was accepted by the OEB as complete as of August 19, 2020. The OEB issued a Notice of Hearing on August 19, 2020, inviting parties to apply for intervenor status. AMPCO, CCC, DRC, Energy Probe, Pollution Probe, SEC, and VECC were granted intervenor status and cost award eligibility. OEB staff also participated in this proceeding.

The OEB received seven letters of comment, which were placed on the record of this proceeding. These comments were taken into consideration during the evaluation of the application by the OEB.

The OEB issued Procedural Order No. 1 on September 14, 2020. This order established, among other things, the timetable for a written interrogatory discovery process and a settlement conference.

The OEB issued Procedural Order No. 2 on October 22, 2020. This order extended the deadlines as set out in Procedural Order No. 1 for the filing of interrogatory responses, and subsequent steps due to an extension request filed by Oshawa PUC Networks.

Oshawa PUC responded to the interrogatories and follow-up questions submitted by OEB staff and the intervenors. The OEB issued its approved Issues List on November 27, 2020.

A settlement conference took place on January 6, 7 and 8, 2021. In accordance with Procedural Order No. 4, issued on February 2, 2021, Oshawa PUC filed a settlement proposal with the OEB on February 3, 2021. A corrected version was filed on February 5, 2021 (see Schedule B attached). OEB staff filed its submission regarding the settlement proposal on February 10, 2021.

## 3 DECISION

The settlement proposal addressed all issues on the OEB's approved Issues List for this proceeding and represented the parties' full settlement on all the issues. The settlement proposal contained further explanation and rationale on specific issues for the OEB to consider.

Key features of the settlement proposal included:

- Reduction of \$1.50 million in test year capital expenditures for 2021.
- Operations, Maintenance & Administration (OM&A) cost reduction of \$275k for 2021.
- The parties agreed to the proposed list of metrics and targets for 2021 as set out in Appendix F of the settlement proposal. As the targets only relate to 2021, the settlement proposal noted that Oshawa PUC Networks may update the metrics and targets after 2021, as it gains more insight and knowledge from the proposed metrics. Oshawa PUC Networks will file its performance on each of these metrics for 2021 to 2025 in its next cost of service application.
- The parties agreed that in the spirit of further continuous improvements, Oshawa PUC Networks will continue to improve its distribution system planning process in the forecast period in cost effective ways to further improve its condition-based asset replacement strategy including incorporating a more risk-based asset prioritization process, which considers the preferences and long-term needs of customers in its service territory.
- Oshawa PUC Networks will continue coordinating with regional and municipal governments as part of its broader distribution system planning process. The parties agreed that Oshawa PUC Networks will qualitatively report on areas of realized cost efficiencies and distribution system planning improvements associated with its coordination with Oshawa and Durham in its next cost of service application.

OEB staff filed a submission on February 10, 2021 supporting the settlement proposal.

## **Findings**

The OEB accepts the settlement proposal as filed on February 3, 2021 and corrected on February 5, 2021. The OEB finds that implementation of the settlement proposal should result in reasonable outcomes for both Oshawa PUC Networks and its customers. The approved Tariff of Rates and Charges is attached in Schedule A to this Decision and Rate Order.

The OEB has the following specific comments on some of the highlights of the settlement proposal.

- The OEB finds that the estimated rate and bill impacts in each rate class resulting from the settlement proposal are reasonable. For a typical residential customer with a monthly consumption of 750 kWh, the total bill impact as a result of the settlement proposal is estimated to be an increase of \$1.69 per month or 1.5%.
- The effective date of the rates arising from the settlement proposal of February 1, 2021, is appropriate in consideration of the COVID-19 related delays.
- Reductions in Oshawa PUC Networks' proposed test year capital expenditures/additions and OM&A spending are reasonable and should not adversely affect Oshawa PUC Networks' ability to maintain a safe and reliable distribution system in the test year.

The approved settlement proposal is attached as Schedule B.

## **4 IMPLEMENTATION**

The new rates approved in this Decision and Rate Order are to be effective February 1, 2021.

Included in the corrected settlement proposal, Oshawa PUC Networks filed tariff sheets and detailed supporting material, including all relevant calculations showing the impact of the implementation of the settlement on its revenue requirement, the allocation of the revenue requirement to its rate classes and the determination of the final rates and rate riders, including bill impacts.

The OEB also made some changes to the wording on the tariff sheets attached to the corrected settlement proposal in order to ensure consistency with the tariff sheets of other Ontario electricity distributors. The final approved Tariffs of Rates and Charges are attached as Schedule A to this Decision and Rate Order.

AMPCO, CCC, DRC, Energy Probe, Pollution Probe, SEC, and VECC are eligible to apply for cost awards in this proceeding. The OEB has made provision in this Decision and Rate Order for these intervenors to file their cost claims. The OEB will issue its cost awards decision after the steps outlined in the following Order section are completed.

## 5 ORDER

## THE ONTARIO ENERGY BOARD ORDERS THAT:

- The Tariffs of Rates and Charges set out in Schedule A of this Decision and Rate
  Order are approved as final effective February 1, 2021. The Tariffs of Rates and
  Charges will apply to electricity consumed, or estimated to have been consumed, on
  and after February 1, 2021. Oshawa PUC Networks Inc. shall notify its customers of
  the rate changes no later than the delivery of the first bill reflecting the new final
  rates.
- 2. Intervenors shall submit their cost claims with the OEB and forward to Oshawa PUC Networks Inc. by **February 25, 2021**.
- 3. Oshawa PUC Networks Inc. shall file with the OEB and forward to intervenors any objections to the claimed costs by **March 8, 2021.**
- 4. Intervenors, to which Oshawa PUC Networks Inc. filed an objection to the claimed costs, shall file with the OEB and forward to Oshawa PUC Networks Inc. any responses to any objections for cost claims by **March 16, 2021.**
- 5. Oshawa PUC Networks Inc. shall pay the OEB's costs incidental to this proceeding upon receipt of the OEB's invoice.

All materials filed with the OEB must quote the file number, **EB-2020-0048**, and be submitted in a searchable/unrestricted PDF format with a digital signature through the OEB's web portal at <a href="https://p-pes.ontarioenergyboard.ca/PivotalUX/">https://p-pes.ontarioenergyboard.ca/PivotalUX/</a>. Filings must clearly state the sender's name, postal address, telephone number, fax number and e-mail address. Parties must use the document naming conventions and document submission standards outlined in the <a href="https://example.cem.new.oeb.ca/">Regulatory Electronic Submission System (RESS) Document Guidelines</a> found at <a href="https://www.oeb.ca/industry">www.oeb.ca/industry</a>. We encourage the use of RESS; however, parties who have not yet <a href="https://example.cem.new.oeb.ca/">set up an account</a>, may email their documents to <a href="https://example.cem.new.oeb.ca/">registrar@oeb.ca/</a>.

All communications should be directed to the attention of the Registrar at the address below and be received no later than 4:45 p.m. on the required date.

With respect to distribution lists for all electronic correspondence and materials related to this proceeding, parties must include the Case Manager, Georgette Vlahos at <a href="mailto:Georgette.Vlahos@oeb.ca">Georgette.Vlahos@oeb.ca</a> and OEB Counsel, Ljuba Djurdjevic at Ljuba.Djurdjevic@oeb.ca.

Email: registrar@oeb.ca

Tel: 1-888-632-6273 (Toll free)

Fax: 416-440-7656

**DATED** at Toronto February 18, 2021

## **ONTARIO ENERGY BOARD**

Original Signed By

Christine E. Long Registrar

# SCHEDULE A DECISION AND RATE ORDER OSHAWA PUC NETWORKS INC. EB-2020-0048 FEBRUARY 18, 2021

Effective and Implementation Date February 1, 2021

This schedule supersedes and replaces all previously approved schedules of Rates, Charges and Loss Factors

EB-2020-0048

## RESIDENTIAL SERVICE CLASSIFICATION

This classification refers to a non-residential account whose monthly average peak demand is less than, or is forecast to be less than 50 kW. Class B consumers are defined in accordance with O. Reg. 429/04. Further servicing details are available in the distributor's Conditions of Service.

#### **APPLICATION**

The application of these rates and charges shall be in accordance with the Licence of the Distributor and any Code or Order of the Ontario Energy Board, and amendments thereto as approved by the Ontario Energy Board, which may be applicable to the administration of this schedule.

No rates and charges for the distribution of electricity and charges to meet the costs of any work or service done or furnished for the purpose of the distribution of electricity shall be made except as permitted by this schedule, unless required by the Distributor's Licence or a Code or Order of the Ontario Energy Board, and amendments thereto as approved by the Ontario Energy Board, or as specified herein.

Unless specifically noted, this schedule does not contain any charges for the electricity commodity, be it under the Regulated Price Plan, a contract with a retailer or the wholesale market price, as applicable. In addition, the charges in the MONTHLY RATES AND CHARGES - Regulatory Component of this schedule do not apply to a customer that is an embedded wholesale market participant.

It should be noted that this schedule does not list any charges, assessments or credits that are required by law to be invoiced by a distributor and that are not subject to Ontario Energy Board approval, such as the Global Adjustment and the HST.

Service Charge	\$	25.77	
Rate Rider for Disposition of Deferral/Variance Accounts (2021) - effective until January 31, 2022	\$	0.14	
Smart Metering Entity Charge - effective until December 31, 2022	\$	0.57	
Rate Rider for Disposition of Lost Revenue Adjustment Mechanism Variance Account (LRAMVA) (2021) - effective until January 31, 2022	\$/kWh	0.0002	
Retail Transmission Rate - Network Service Rate	\$/kWh	0.0089	
Retail Transmission Rate - Line and Transformation Connection Service Rate	\$/kWh	0.0067	
MONTHLY RATES AND CHARGES - Regulatory Component			
Wholesale Market Service Rate (WMS) - not including CBR	\$/kWh	0.0030	
Capacity Based Recovery (CBR) - Applicable for Class B Customers	\$/kWh	0.0004	
Rural or Remote Electricity Rate Protection Charge (RRRP)	\$/kWh	0.0005	
Standard Supply Service - Administrative Charge (if applicable)	\$	0.25	

## Effective and Implementation Date February 1, 2021

This schedule supersedes and replaces all previously approved schedules of Rates, Charges and Loss Factors

EB-2020-0048

## **GENERAL SERVICE LESS THAN 50 KW SERVICE CLASSIFICATION**

This classification refers to a non-residential account whose monthly average peak demand is less than, or is forecast to be less than 50 kW. Class B consumers are defined in accordance with O. Reg. 429/04. Further servicing details are available in the distributor's Conditions of Service.

#### **APPLICATION**

The application of these rates and charges shall be in accordance with the Licence of the Distributor and any Code or Order of the Ontario Energy Board, and amendments thereto as approved by the Ontario Energy Board, which may be applicable to the administration of this schedule.

No rates and charges for the distribution of electricity and charges to meet the costs of any work or service done or furnished for the purpose of the distribution of electricity shall be made except as permitted by this schedule, unless required by the Distributor's Licence or a Code or Order of the Board, and amendments thereto as approved by the Board, or as specified berein

Unless specifically noted, this schedule does not contain any charges for the electricity commodity, be it under the Regulated Price Plan, a contract with a retailer or the wholesale market price, as applicable. In addition, the charges in the MONTHLY RATES AND CHARGES - Regulatory Component of this schedule do not apply to a customer that is an embedded wholesale market participant.

It should be noted that this schedule does not list any charges, assessments or credits that are required by law to be invoiced by a distributor and that are not subject to Ontario Energy Board approval, such as the Global Adjustment and the HST.

Service Charge	\$	17.89		
Smart Metering Entity Charge - effective until December 31, 2022	\$	0.57		
Distribution Volumetric Rate	\$/kWh	0.0182		
Rate Rider for Disposition of Lost Revenue Adjustment Mechanism Variance Account (LRAMVA) (2021) -				
effective until January 31, 2022	\$/kWh	0.0001		
Rate Rider for Disposition of Deferral/Variance Accounts (2021) - effective until January 31, 2022	\$/kWh	0.0002		
Retail Transmission Rate - Network Service Rate	\$/kWh	0.0083		
Retail Transmission Rate - Line and Transformation Connection Service Rate	\$/kWh	0.0062		
MONTHLY RATES AND CHARGES - Regulatory Component				
Wholesale Market Service Rate (WMS) - not including CBR	\$/kWh	0.0030		
Capacity Based Recovery (CBR) - Applicable for Class B Customers	\$/kWh	0.0004		
Rural or Remote Electricity Rate Protection Charge (RRRP)	\$/kWh	0.0005		
Standard Supply Service - Administrative Charge (if applicable)	\$	0.25		

Effective and Implementation Date February 1, 2021

This schedule supersedes and replaces all previously approved schedules of Rates, Charges and Loss Factors

EB-2020-0048

## **GENERAL SERVICE 50 TO 999 KW SERVICE CLASSIFICATION**

This classification refers to a non-residential account whose monthly average peak demand is equal to or greater than 50 kW but less than 1,000 kW, or is forecast to be equal to or greater than 50 kW but less than 1,000 kW. Note that for statistical purposes the following sub-classifications apply:

- General Service 50 to 200 kW
- General Service over 200 kW

Class B consumers are defined in accordance with O. Reg. 429/04. Further servicing details are available in the distributor's Conditions of Service.

#### **APPLICATION**

The application of these rates and charges shall be in accordance with the Licence of the Distributor and any Code or Order of the Ontario Energy Board, and amendments thereto as approved by the Ontario Energy Board, which may be applicable to the administration of this schedule.

No rates and charges for the distribution of electricity and charges to meet the costs of any work or service done or furnished for the purpose of the distribution of electricity shall be made except as permitted by this schedule, unless required by the Distributor's Licence or a Code or Order of the Ontario Energy Board, and amendments thereto as approved by the Ontario Energy Board, or as specified herein.

Unless specifically noted, this schedule does not contain any charges for the electricity commodity, be it under the Regulated Price Plan, a contract with a retailer or the wholesale market price, as applicable. In addition, the charges in the MONTHLY RATES AND CHARGES - Regulatory Component of this schedule do not apply to a customer that is an embedded wholesale market participant.

If included in the following listing of monthly rates and charges, the rate rider for the disposition of WMS - Sub-account CBR Class B is not applicable to wholesale market participants (WMP), customers that transitioned between Class A and Class B during the variance account accumulation period, or to customers that were in Class A for the entire period. Customers who transitioned are to be charged or refunded their share of the variance disposed through customer specific billing adjustments. This rate rider is to be consistently applied for the entire period to the sunset date of the rate rider. In addition, this rate rider is applicable to all new Class B customers.

If included in the following listing of monthly rates and charges, the rate rider for the disposition of Global Adjustment is only applicable to non-RPP Class B customers. It is not applicable to WMP, customers that transitioned between Class A and Class B during the variance account accumulation period, or to customers that were in Class A for the entire period. Customers who transitioned are to be charged or refunded their share of the variance disposed through customer specific billing adjustments. This rate rider is to be consistently applied for the entire period to the sunset date of the rate rider. In addition, this rate rider is applicable to all new non-RPP Class B customers.

It should be noted that this schedule does not list any charges, assessments or credits that are required by law to be invoiced by a distributor and that are not subject to Ontario Energy Board approval, such as the Global Adjustment and the HST.

	Service Charge	\$	60.07	
	Distribution Volumetric Rate	\$/kW	5.1416	
	Rate Rider for Disposition of Lost Revenue Adjustment Mechanism Variance Account (LRAMVA) (2021) - effective until January 31, 2022	\$/kW	(0.2388)	
	Rate Rider for Disposition of Deferral/Variance Accounts (2021) - effective until January 31, 2022	\$/kW	0.0819	
	Retail Transmission Rate - Network Service Rate	\$/kW	3.0281	
	Retail Transmission Rate - Line and Transformation Connection Service Rate	\$/kW	2.1685	
	Retail Transmission Rate - Network Service Rate - Interval Metered	\$/kW	3.8813	
	Retail Transmission Rate - Line and Transformation Connection Service Rate - Interval Metered	\$/kW	2.7547	
MONTHLY RATES AND CHARGES - Regulatory Component				
	Wholesale Market Service Rate (WMS) - not including CBR	\$/kWh	0.0030	
	Capacity Based Recovery (CBR) - Applicable for Class B Customers	\$/kWh	0.0004	
	Rural or Remote Electricity Rate Protection Charge (RRRP)	\$/kWh	0.0005	
	Standard Supply Service - Administrative Charge (if applicable)	\$	0.25	

## Effective and Implementation Date February 1, 2021

This schedule supersedes and replaces all previously approved schedules of Rates, Charges and Loss Factors

EB-2020-0048

## **GENERAL SERVICE 1,000 TO 4,999 KW SERVICE CLASSIFICATION**

This classification refers to a non-residential account whose monthly average peak demand is equal to or greater than 1,000 kW but less than 5,000 kW, or is forecast to be equal to or greater than 1,000 kW but less than 5,000 kW. Class A and Class B consumers are defined in accordance with O. Reg. 429/04. Further servicing details are available in the distributor's Conditions of Service.

#### **APPLICATION**

The application of these rates and charges shall be in accordance with the Licence of the Distributor and any Code or Order of the Ontario Energy Board, and amendments thereto as approved by the Ontario Energy Board, which may be applicable to the administration of this schedule.

No rates and charges for the distribution of electricity and charges to meet the costs of any work or service done or furnished for the purpose of the distribution of electricity shall be made except as permitted by this schedule, unless required by the Distributor's Licence or a Code or Order of the Ontario Energy Board, and amendments thereto as approved by the Ontario Energy Board, or as specified herein.

Unless specifically noted, this schedule does not contain any charges for the electricity commodity, be it under the Regulated Price Plan, a contract with a retailer or the wholesale market price, as applicable. In addition, the charges in the MONTHLY RATES AND CHARGES - Regulatory Component of this schedule do not apply to a customer that is an embedded wholesale market participant.

If included in the following listing of monthly rates and charges, the rate rider for the disposition of WMS - Sub-account CBR Class B is not applicable to wholesale market participants (WMP), customers that transitioned between Class A and Class B during the variance account accumulation period, or to customers that were in Class A for the entire period. Customers who transitioned are to be charged or refunded their share of the variance disposed through customer specific billing adjustments. This rate rider is to be consistently applied for the entire period to the sunset date of the rate rider. In addition, this rate rider is applicable to all new Class B customers.

If included in the following listing of monthly rates and charges, the rate rider for the disposition of Global Adjustment is only applicable to non-RPP Class B customers. It is not applicable to WMP, customers that transitioned between Class A and Class B during the variance account accumulation period, or to customers that were in Class A for the entire period. Customers who transitioned are to be charged or refunded their share of the variance disposed through customer specific billing adjustments. This rate rider is to be consistently applied for the entire period to the sunset date of the rate rider. In addition, this rate rider is applicable to all new non-RPP Class B customers.

It should be noted that this schedule does not list any charges, assessments or credits that are required by law to be invoiced by a distributor and that are not subject to Ontario Energy Board approval, such as the Global Adjustment and the HST.

Service Charge	\$	1,227.87
Distribution Volumetric Rate	\$/kW	2.7004
Rate Rider for Disposition of Lost Revenue Adjustment Mechanism Variance Account (LRAMVA) (2021) - effective until January 31, 2022	\$/kW	0.0804
Rate Rider for Disposition of Deferral/Variance Accounts (2021) - effective until January 31, 2022	\$/kW	0.0865
Retail Transmission Rate - Network Service Rate - Interval Metered	\$/kW	3.8813
Retail Transmission Rate - Line and Transformation Connection Service Rate - Interval Metered	\$/kW	2.7547
MONTHLY RATES AND CHARGES - Regulatory Component		
Wholesale Market Service Rate (WMS) - not including CBR	\$/kWh	0.0030
Capacity Based Recovery (CBR) - Applicable for Class B Customers	\$/kWh	0.0004
Rural or Remote Electricity Rate Protection Charge (RRRP)	\$/kWh	0.0005
Standard Supply Service - Administrative Charge (if applicable)	\$	0.25

Effective and Implementation Date February 1, 2021

This schedule supersedes and replaces all previously approved schedules of Rates, Charges and Loss Factors

EB-2020-0048

## LARGE USE SERVICE CLASSIFICATION

This classification applies to an account whose average monthly maximum demand used for billing purposes is equal to or greater than, or is forecast to be equal to or greater than, 5,000 kW. Class A and Class B consumers are defined in accordance with O. Reg. 429/04. Further servicing details are available in the distributor's Conditions of Service.

#### **APPLICATION**

The application of these rates and charges shall be in accordance with the Licence of the Distributor and any Code or Order of the Ontario Energy Board, and amendments thereto as approved by the Ontario Energy Board, which may be applicable to the administration of this schedule.

No rates and charges for the distribution of electricity and charges to meet the costs of any work or service done or furnished for the purpose of the distribution of electricity shall be made except as permitted by this schedule, unless required by the Distributor's Licence or a Code or Order of the Ontario Energy Board, and amendments thereto as approved by the Ontario Energy Board, or as specified herein.

Unless specifically noted, this schedule does not contain any charges for the electricity commodity, be it under the Regulated Price Plan, a contract with a retailer or the wholesale market price, as applicable. In addition, the charges in the MONTHLY RATES AND CHARGES - Regulatory Component of this schedule do not apply to a customer that is an embedded wholesale market participant.

If included in the following listing of monthly rates and charges, the rate rider for the disposition of WMS - Sub-account CBR Class B is not applicable to wholesale market participants (WMP), customers that transitioned between Class A and Class B during the variance account accumulation period, or to customers that were in Class A for the entire period. Customers who transitioned are to be charged or refunded their share of the variance disposed through customer specific billing adjustments. This rate rider is to be consistently applied for the entire period to the sunset date of the rate rider. In addition, this rate rider is applicable to all new Class B customers.

If included in the following listing of monthly rates and charges, the rate rider for the disposition of Global Adjustment is only applicable to non-RPP Class B customers. It is not applicable to WMP, customers that transitioned between Class A and Class B during the variance account accumulation period, or to customers that were in Class A for the entire period. Customers who transitioned are to be charged or refunded their share of the variance disposed through customer specific billing adjustments. This rate rider is to be consistently applied for the entire period to the sunset date of the rate rider. In addition, this rate rider is applicable to all new non-RPP Class B customers.

It should be noted that this schedule does not list any charges, assessments or credits that are required by law to be invoiced by a distributor and that are not subject to Ontario Energy Board approval, such as the Global Adjustment and the HST.

\$	9,343.15
\$/kW	2.3387
\$/kW	(0.1879)
\$/kW	0.0929
\$/kW	4.1356
\$/kW	3.0056
\$/kWh	0.0030
\$/kWh \$/kWh	0.0030 0.0004
**	
	\$/kW \$/kW \$/kW

Effective and Implementation Date February 1, 2021
This schedule supersedes and replaces all previously
approved schedules of Rates, Charges and Loss Factors

EB-2020-0048

## **UNMETERED SCATTERED LOAD SERVICE CLASSIFICATION**

This classification applies to an account whose average monthly maximum demand at each location is less than, or is forecast to be less than, 50 kW and the consumption is unmetered. Such connections include cable TV power packs, bus shelters, telephone booths, traffic lights, railway crossings, etc. The level of the consumption will be agreed to by the distributor and the customer, based on detailed manufacturer information/ documentation with regard to electrical consumption of the unmetered load or periodic monitoring of actual consumption. Class B consumers are defined in accordance with O. Reg. 429/04. Further servicing details are available in the distributor's Conditions of Service.

### **APPLICATION**

The application of these rates and charges shall be in accordance with the Licence of the Distributor and any Code or Order of the Ontario Energy Board, and amendments thereto as approved by the Ontario Energy Board, which may be applicable to the administration of this schedule.

No rates and charges for the distribution of electricity and charges to meet the costs of any work or service done or furnished for the purpose of the distribution of electricity shall be made except as permitted by this schedule, unless required by the Distributor's Licence or a Code or Order of the Ontario Energy Board, and amendments thereto as approved by the Ontario Energy Board, or as specified herein.

Unless specifically noted, this schedule does not contain any charges for the electricity commodity, be it under the Regulated Price Plan, a contract with a retailer or the wholesale market price, as applicable. In addition, the charges in the MONTHLY RATES AND CHARGES - Regulatory Component of this schedule do not apply to a customer that is an embedded wholesale market participant.

It should be noted that this schedule does not list any charges, assessments or credits that are required by law to be invoiced by a distributor and that are not subject to Ontario Energy Board approval, such as the Global Adjustment and the HST.

Service Charge (per connection)	\$	5.24	
Distribution Volumetric Rate	\$/kWh	0.0215	
Rate Rider for Disposition of Lost Revenue Adjustment Mechanism Variance Account (LRAMVA) (2021) - effective until January 31, 2022	\$/kWh	(0.0017)	
Rate Rider for Disposition of Deferral/Variance Accounts (2021) - effective until January 31, 2022	\$/kWh	0.0002	
Retail Transmission Rate - Network Service Rate	\$/kWh	0.0083	
Retail Transmission Rate - Line and Transformation Connection Service Rate	\$/kWh	0.0062	
MONTHLY RATES AND CHARGES - Regulatory Component			
Wholesale Market Service Rate (WMS) - not including CBR	\$/kWh	0.0030	
Capacity Based Recovery (CBR) - Applicable for Class B Customers	\$/kWh	0.0004	
Rural or Remote Electricity Rate Protection Charge (RRRP)	\$/kWh	0.0005	
Standard Supply Service - Administrative Charge (if applicable)	\$	0.25	

Effective and Implementation Date February 1, 2021
This schedule supersedes and replaces all previously
approved schedules of Rates, Charges and Loss Factors

EB-2020-0048

## SENTINEL LIGHTING SERVICE CLASSIFICATION

This classification refers to accounts that are an unmetered lighting load supplied to a sentinel light. Further servicing details are available in the distributor's Conditions of Service.

#### **APPLICATION**

The application of these rates and charges shall be in accordance with the Licence of the Distributor and any Code or Order of the Ontario Energy Board, and amendments thereto as approved by the Ontario Energy Board, which may be applicable to the administration of this schedule.

No rates and charges for the distribution of electricity and charges to meet the costs of any work or service done or furnished for the purpose of the distribution of electricity shall be made except as permitted by this schedule, unless required by the Distributor's Licence or a Code or Order of the Ontario Energy Board, and amendments thereto as approved by the Ontario Energy Board, or as specified herein.

Unless specifically noted, this schedule does not contain any charges for the electricity commodity, be it under the Regulated Price Plan, a contract with a retailer or the wholesale market price, as applicable. In addition, the charges in the MONTHLY RATES AND CHARGES - Regulatory Component of this schedule do not apply to a customer that is an embedded wholesale market participant.

It should be noted that this schedule does not list any charges, assessments or credits that are required by law to be invoiced by a distributor and that are not subject to Ontario Energy Board approval, such as the Global Adjustment and the HST.

Service Charge (per connection)	\$	5.89	
Distribution Volumetric Rate	\$/kW	8.4126	
Rate Rider for Disposition of Lost Revenue Adjustment Mechanism Variance Account (LRAMVA) (2021) - effective until January 31, 2022	\$/kW	(0.7409)	
Rate Rider for Disposition of Deferral/Variance Accounts (2021) - effective until January 31, 2022	\$/kW	0.0150	
Retail Transmission Rate - Network Service Rate	\$/kW	2.0887	
Retail Transmission Rate - Line and Transformation Connection Service Rate	\$/kW	2.5456	
MONTHLY RATES AND CHARGES - Regulatory Component			
Wholesale Market Service Rate (WMS) - not including CBR	\$/kWh	0.0030	
Capacity Based Recovery (CBR) - Applicable for Class B Customers	\$/kWh	0.0004	
Rural or Remote Electricity Rate Protection Charge (RRRP)	\$/kWh	0.0005	
Standard Supply Service - Administrative Charge (if applicable)	\$	0.25	

Effective and Implementation Date February 1, 2021
This schedule supersedes and replaces all previously

approved schedules of Rates, Charges and Loss Factors

EB-2020-0048

## STREET LIGHTING SERVICE CLASSIFICATION

This classification applies to an account for roadway lighting with a Municipality, Regional Municipality, Ministry of Transportation and private roadway lighting, controlled by photo cells. The consumption for these customers will be based on the calculated connected load times the required lighting times established in the approved OEB street lighting load shape template. Class B consumers are defined in accordance with O. Reg. 429/04. Further servicing details are available in the distributor's Conditions of Service.

## **APPLICATION**

The application of these rates and charges shall be in accordance with the Licence of the Distributor and any Code or Order of the Ontario Energy Board, and amendments thereto as approved by the Ontario Energy Board, which may be applicable to the administration of this schedule.

No rates and charges for the distribution of electricity and charges to meet the costs of any work or service done or furnished for the purpose of the distribution of electricity shall be made except as permitted by this schedule, unless required by the Distributor's Licence or a Code or Order of the Ontario Energy Board, and amendments thereto as approved by the Ontario Energy Board, or as specified herein.

Unless specifically noted, this schedule does not contain any charges for the electricity commodity, be it under the Regulated Price Plan, a contract with a retailer or the wholesale market price, as applicable. In addition, the charges in the MONTHLY RATES AND CHARGES - Regulatory Component of this schedule do not apply to a customer that is an embedded wholesale market participant.

It should be noted that this schedule does not list any charges, assessments or credits that are required by law to be invoiced by a distributor and that are not subject to Ontario Energy Board approval, such as the Global Adjustment and the HST.

Service Charge (per connection)	\$	1.44	
Distribution Volumetric Rate	\$/kW	22.1235	
Rate Rider for Disposition of Lost Revenue Adjustment Mechanism Variance Account (LRAMVA) (2021) - effective until January 31, 2022	\$/kW	18.9166	
Rate Rider for Disposition of Deferral/Variance Accounts (2021) - effective until January 31, 2022	\$/kW	(0.1225)	
Retail Transmission Rate - Network Service Rate	\$/kW	2.0533	
Retail Transmission Rate - Line and Transformation Connection Service Rate	\$/kW	2.5025	
MONTHLY RATES AND CHARGES - Regulatory Component			
Wholesale Market Service Rate (WMS) - not including CBR	\$/kWh	0.0030	
Capacity Based Recovery (CBR) - Applicable for Class B Customers	\$/kWh	0.0004	
Rural or Remote Electricity Rate Protection Charge (RRRP)	\$/kWh	0.0005	
Standard Supply Service - Administrative Charge (if applicable)	\$	0.25	

Effective and Implementation Date February 1, 2021
This schedule supersedes and replaces all previously
approved schedules of Rates, Charges and Loss Factors

EB-2020-0048

## microFIT SERVICE CLASSIFICATION

This classification applies to an electricity generation facility contracted under the Independent Electricity System Operator's microFIT program and connected to the distributor's distribution system. Further servicing details are available in the distributor's Conditions of Service.

#### **APPLICATION**

The application of these rates and charges shall be in accordance with the Licence of the Distributor and any Code or Order of the Ontario Energy Board, and amendments thereto as approved by the Ontario Energy Board, which may be applicable to the administration of this schedule.

No rates and charges for the distribution of electricity and charges to meet the costs of any work or service done or furnished for the purpose of the distribution of electricity shall be made except as permitted by this schedule, unless required by the Distributor's Licence or a Code or Order of the Ontario Energy Board, and amendments thereto as approved by the Ontario Energy Board, or as specified herein.

Unless specifically noted, this schedule does not contain any charges for the electricity commodity, be it under the Regulated Price Plan, a contract with a retailer or the wholesale market price, as applicable.

It should be noted that this schedule does not list any charges, assessments or credits that are required by law to be invoiced by a distributor and that are not subject to Ontario Energy Board approval, such as the Global Adjustment and the HST.

#### **MONTHLY RATES AND CHARGES - Delivery Component**

Service Charge \$ 4.55

## Effective and Implementation Date February 1, 2021

This schedule supersedes and replaces all previously approved schedules of Rates, Charges and Loss Factors

EB-2020-0048

## **ALLOWANCES**

Transformer Allowance for Ownership - per kW of billing demand	\$/kW	(0.60)
Primary Metering Allowance for Transformer Losses - applied to measured demand & energy	%	(1.00)

## **SPECIFIC SERVICE CHARGES**

#### **APPLICATION**

The application of these rates and charges shall be in accordance with the Licence of the Distributor and any Code or Order of the Ontario Energy Board, and amendments thereto as approved by the Ontario Energy Board, which may be applicable to the administration of this schedule.

No charges to meet the costs of any work or service done or furnished for the purpose of the distribution of electricity shall be made except as permitted by this schedule, unless required by the Distributor's Licence or a Code or Order of the Ontario Energy Board, and amendments thereto as approved by the Ontario Energy Board, or as specified herein.

It should be noted that this schedule does not list any charges, assessments or credits that are required by law to be invoiced by a distributor and that are not subject to Ontario Energy Board approval, such as the Global Adjustment and the HST.

#### **Customer Administration**

Arrears certificate	\$	15.00
Easement letter	\$	15.00
Account history	\$	15.00
Credit reference letter	\$	15.00
Credit check (plus credit agency costs)	\$	15.00
Returned cheque charge (plus bank charges)	\$	15.00
Legal letter charge	\$	15.00
Account set up charge/change of occupancy charge (plus credit agency costs if applicable)	\$	30.00
Special meter reads	\$	30.00
Meter dispute charge plus Measurement Canada fees (if meter found correct)	\$	30.00
Non-Payment of Account		
Late payment - per month		
(effective annual rate 19.56% per annum or 0.04896% compounded daily rate)	%	1.50
Reconnection at meter - during regular hours	\$	65.00
Reconnection at meter - after regular hours	\$	185.00
Reconnection at pole - during regular hours	\$	185.00
Reconnection at pole - after regular hours	\$	415.00
Other		
Specific charge for access to the power poles - \$/pole/year		
(with the exception of wireless attachments) - Approved on an Interim Basis	\$	44.50

Effective and Implementation Date February 1, 2021
This schedule supersedes and replaces all previously
approved schedules of Rates, Charges and Loss Factors

EB-2020-0048

## **RETAIL SERVICE CHARGES (if applicable)**

The application of these rates and charges shall be in accordance with the Licence of the Distributor and any Code or Order of the Ontario Energy Board, and amendments thereto as approved by the Ontario Energy Board, which may be applicable to the administration of this schedule.

No rates and charges for the distribution of electricity and charges to meet the costs of any work or service done or furnished for the purpose of the distribution of electricity shall be made except as permitted by this schedule, unless required by the Distributor's Licence or a Code or Order of the Ontario Energy Board, and amendments thereto as approved by the Ontario Energy Board, or as specified herein.

Unless specifically noted, this schedule does not contain any charges for the electricity commodity, be it under the Regulated Price Plan, a contract with a retailer or the wholesale market price, as applicable.

It should be noted that this schedule does not list any charges, assessments or credits that are required by law to be invoiced by a distributor and that are not subject to Ontario Energy Board approval, such as the Global Adjustment and the HST.

Retail Service Charges refer to services provided by a distributor to retailers or customers related to the supply of competitive electricity.

One-time charge, per retailer, to establish the service agreement between the distributor and the retailer	\$	104.24
Monthly fixed charge, per retailer	\$	41.70
Monthly variable charge, per customer, per retailer	\$/cust.	1.04
Distributor-consolidated billing monthly charge, per customer, per retailer	\$/cust.	0.62
Retailer-consolidated billing monthly credit, per customer, per retailer	\$/cust.	(0.62)
Service Transaction Requests (STR)		
Request fee, per request, applied to the requesting party	\$	0.52
Processing fee, per request, applied to the requesting party	\$	1.04
Request for customer information as outlined in Section 10.6.3 and Chapter 11 of the Retail		
Settlement Code directly to retailers and customers, if not delivered electronically through the		
Electronic Business Transaction (EBT) system, applied to the requesting party		
Up to twice a year	\$	no charge
More than twice a year, per request (plus incremental delivery costs)	\$	4.17
Notice of switch letter charge, per letter (unless the distributor has opted out of applying the charge as per the Ontario Energy Board's Decision and Order EB-2015-0304, issued on February 14, 2019)	\$	2.08

## **LOSS FACTORS**

If the distributor is not capable of prorating changed loss factors jointly with distribution rates, the revised loss factors will be implemented upon the first subsequent billing for each billing cycle.

Total Loss Factor – Secondary Metered Customer < 5,000 kW	1.0432
Total Loss Factor – Secondary Metered Customer > 5,000 kW	1.0145
Total Loss Factor – Primary Metered Customer < 5,000 kW	1.0440
Total Loss Factor – Primary Metered Customer > 5,000 kW	1.0045

# SCHEDULE B DECISION AND RATE ORDER OSHAWA PUC NETWORKS INC. EB-2020-0048 FEBRUARY 18, 2021

**IN THE MATTER OF** the *Ontario Energy Board Act,* 1998, S.O. 1998, c. 15, (Schedule B);

**AND IN THE MATTER OF** an application by Oshawa PUC Networks Inc. for an order approving just and reasonable rates and other charges for electricity distribution beginning January 1, 2021.

## OSHAWA PUC NETWORKS INC.

## SETTLEMENT PROPOSAL

**February 3, 2021** 

(Corrected February 5, 2021)

## Oshawa PUC Networks Inc. EB-2020-0048 Settlement Proposal

## **Table of Contents**

1.1	Capital
	Is the level of planned capital expenditures appropriate and is the rationale for planning and pacing choices appropriate and adequately explained, giving due consideration to:
	<ul> <li>customer feedback and preferences</li> </ul>
	• productivity
	benchmarking of costs
	• reliability and service quality
	<ul> <li>impact on distribution rates</li> <li>Investment in non-wires alternatives, including distributed energy resources, where appropriate</li> <li>trade-offs with OM&amp;A spending</li> <li>government-mandated obligations</li> </ul>
	<ul> <li>the objectives of Oshawa PUC Networks and its customers</li> </ul>
	• the distribution system plan
	• the business plan
1.2	OM&A
	Is the level of planned OM&A expenditures appropriate and is the rationale for planning choices appropriate and adequately explained, giving due consideration to:
	<ul> <li>customer feedback and preferences</li> </ul>
	• productivity
	benchmarking of costs
	• reliability and service quality
	<ul><li> impact on distribution rates</li><li> trade-offs with capital spending</li></ul>
	<ul> <li>government-mandated obligations</li> </ul>
	<ul> <li>the objectives of Oshawa PUC Networks and its customers</li> </ul>

• the distribution system plan

• the business plan

2.0	REV	ENUE REQUIREMENT14
	2.1	Are all elements of the revenue requirement reasonable, and have they been appropriately determined in accordance with Ontario Energy Board (OEB) policies and practices?
	2.2	Has the revenue requirement been accurately determined based on these elements?
3.0	LOA	D FORECAST, COST ALLOCATION AND RATE DESIGN 18
	3.1	Are the proposed load and customer forecast, loss factors, and resulting billing determinants appropriate, and, to the extent applicable, are they an appropriate reflection of the energy and demand requirements of Oshawa PUC Networks' customers?
	3.2	Are the proposed cost allocation methodology, allocations, and revenue-to-cost ratios, appropriate?
	3.3	Are Oshawa PUC Networks' proposals for rate design appropriate? 20
	3.4	Are the proposed Retail Transmission Service Rates appropriate?21
4.0	ACC	OUNTING22
	4.1	Have all impacts of any changes in accounting standards, policies, estimates and adjustments been properly identified and recorded, and is the rate-making treatment of each of these impacts appropriate?
	4.2	Are Oshawa PUC Networks' proposals for deferral and variance accounts, including the balances in the existing accounts and their disposition, requests for discontinuation of accounts, and the continuation of existing accounts, appropriate?
5.0	ОТН	ER24
	5.1	Are the Specific Service Charges, Retail Service Charges and Pole Attachment Charge appropriate?24
	5.2	Is the proposed effective date (i.e. January 1, 2021) for 2021 rates appropriate?
	5.3	Has Oshawa PUC Networks responded appropriately to the prior directives or decisions of the OEB from Oshawa PUC Networks' 2015-2019 Custom Incentive Rate-setting Application (EB-2014-0101) and the 2020 Incentive Rate-setting Mechanism Application (EB-2019-0062)?

## **APPENDICES**

Appendix A – Draft Tariff of Rates and Charges

Appendix B – OEB Appendix 2-AB – Capital Expenditures Summary

Appendix C – OEB Appendix 2-BA – 2021 Fixed Asset Continuity Schedule

Appendix D – Revenue Requirement Workform

Appendix E – Bill Impacts

Appendix F – Metrics and Targets

## LIVE EXCEL MODELS

In addition to the Appendices listed above, the following live excel models have been filed together with and form an integral part of this Settlement Proposal:

OPUCN\_2021\_Cost\_Allocation\_Model\_20210203

OPUCN\_2021\_DVA\_Continuity\_Schedule\_CoS\_20210203

OPUCN\_2021\_Filing\_Requirements\_Chapter2\_Appendices\_20210203

OPUCN\_2021\_Generic\_LRAMVA\_Workform\_20210203

OPUCN\_2021\_Rate Design Model 20210203

OPUCN\_2021\_Rev\_Reqt\_Work\_Form\_20210203

OPUCN\_2021\_RTSR\_Workform\_20210203

OPUCN\_2021\_Stand-alone Excel Tariff of Rates and Charges\_20210203

OPUCN\_2021\_Tariff\_Schedule\_and\_Bill\_Impact\_Model\_20210203

OPUCN\_2021\_Test\_year\_Income\_Tax\_PILs\_20210203

OPUCN\_2021\_Weather Normalization Regression Model 20210203

OPUCN\_2021\_Benchmarking-Spreadsheet-Forecast-Model-20210203

## Oshawa PUC Networks Inc. EB-2020-0048 Settlement Proposal

Filed with OEB: February 3, 2021

Oshawa PUC Networks Inc. (the "Applicant" or "OPUCN") filed a Cost of Service application with the Ontario Energy Board (the "OEB") on July 24, 2020 under section 78 of the *Ontario Energy Board Act*, 1998, S.O. 1998, c. 15, (Schedule B) (the "Act"), seeking approval for changes to the rates that OPUCN charges for electricity distribution and other charges, to be effective January 1, 2021 (OEB Docket Number EB-2020-0048) (the "Application"). OPUCN filed additional information on August 12, 2020. The application was accepted by the OEB as complete as of August 19, 2020.

The OEB issued and published a Notice of Hearing dated August 19, 2020, and Procedural Order No. 1 on September 14, 2020, the latter of which required the parties to the proceeding to develop a proposed Issues List by October 30, 2020 and scheduled a Settlement Conference for November 9, 10, and 11, 2020.

Procedural Order No. 1 dated September 14, 2020 set the due date for OPUCN's interrogatory responses as October 20, 2020.

On October 19, 2020, OPUCN filed a letter with the OEB requesting an extension of that deadline to November 16, 2020. In Procedural Order No. 2 dated October 22, 2020, the OEB granted OPUCN's request for an extension and deferred the dates for subsequent procedural steps, which required the parties to the proceeding to develop a proposed issues list by November 26, 2020 and scheduled a Settlement Conference for January 6, 7, and 8, 2021.

OPUCN filed its Interrogatory Responses with the OEB on November 16, 2020, pursuant to which OPUCN updated several models and submitted them to the OEB as Excel documents. On November 26, 2020, following the Interrogatories, Ontario Energy Board staff ("OEB Staff") submitted a proposed Issues List as agreed to by the parties to the proceeding. On November 27, 2020, the OEB issued its Decision on the proposed Issues List, approving the list submitted by OEB Staff with revisions (the "Issues List"). This Settlement Proposal is filed with the OEB in connection with the Application.

A Settlement Conference was convened on January 6 and continued to January 7 and 8, 2021, in accordance with the OEB's *Rules of Practice and Procedure* (the "Rules") and the OEB's *Practice Direction on Settlement Conferences* (the "Practice Direction").

Andrew Pride acted as facilitator for the Settlement Conference.

OPUCN and the following Intervenors (the "Intervenors"), participated in the Settlement Conference:

Oshawa PUC Networks Inc. EB-2020-0048 Settlement Proposal Page 6 of 74

Association of Major Power Consumers in Ontario ("AMPCO")
Consumers Council of Canada ("CCC");
Distributed Resource Coalition ("DRC");
Energy Probe Research Foundation ("EP");
Pollution Probe ("PP");
School Energy Coalition ("SEC"); and
Vulnerable Energy Consumers Coalition ("VECC").

OPUCN and the Intervenors are collectively referred to below as the "Parties".

OEB Staff also participated in the Settlement Conference. The role adopted by OEB Staff is set out in page 5 of the Practice Direction. Although OEB Staff is not a party to this Settlement Proposal, as noted in the Practice Direction, OEB Staff who did participate in the Settlement Conference are bound by the same confidentiality requirements that apply to the Parties to the proceeding.

This document is called a "Settlement Proposal" because it is a proposal by the Parties to the OEB to settle the issues in this proceeding. It is termed a proposal as between the Parties and the OEB. However, as between the Parties, and subject only to the OEB's approval of this Settlement Proposal, this document is intended to be a legal agreement, creating mutual obligations, and binding and enforceable in accordance with its terms. As set forth later in this Preamble, this agreement is subject to a condition subsequent, that if it is not accepted by the OEB in its entirety, then unless amended by the Parties, it is null and void and of no further effect. In entering into this Agreement, the Parties understand and agree that, pursuant to the Act, the OEB has exclusive jurisdiction with respect to the interpretation and enforcement of the terms hereof.

The Parties acknowledge that this Settlement Conference is privileged and confidential in accordance with the Practice Direction. The Parties understand that confidentiality in that context does not have the same meaning as confidentiality in the OEB's Practice Direction on Confidential Filings and the rules of that latter document do not apply. Instead, in this Settlement Conference, and in this Agreement, the Parties have interpreted "confidential" to mean that the documents and other information provided during the course of the Settlement Conference, the discussion of each issue, the offers and counter-offers, and the negotiations leading to the settlement – or not – of each issue during the Settlement Conference are strictly privileged and without prejudice. None of the foregoing is admissible as evidence in this proceeding, or otherwise, with one exception, the need to resolve a subsequent dispute over the interpretation of any provision of this Settlement Proposal. Further, the Parties shall not disclose those documents or other information to persons who were not attendees at the Settlement Conference. However, the Parties agree that "attendees" is deemed to include, in this context, persons who were not in attendance via video conference at the Settlement Conference but were a) any persons or entities that the Parties engage to assist them with the Settlement Conference, and b) any persons or entities from whom they seek instructions with respect to the negotiations; in each case provided that any such persons or entities have agreed to be bound by the same confidentiality provisions.

This Settlement Proposal provides a brief description of each of the settled and partially settled issues, as applicable, together with references to the evidence. The Parties agree that references to the "evidence" in this Settlement Proposal shall, unless the context otherwise requires, include (a) additional information included by the Parties in this Settlement Proposal; (b) the Appendices to this document; and (c) the evidence filed concurrently with this Settlement Proposal titled "Responses to Pre-Settlement Clarification Questions" ("Clarification Responses"). The supporting Parties for each settled and partially settled issue, as applicable, agree that the evidence in respect of that settled or partially settled issue, as applicable, is sufficient in the context of the overall settlement to support the proposed settlement, and the sum of the evidence in this proceeding provides an appropriate evidentiary record to support acceptance by the OEB of this Settlement Proposal.

There are Appendices to this Settlement Proposal which provide further support for the proposed settlement. The Parties acknowledge that the Appendices were prepared by OPUCN. While the Intervenors have reviewed the Appendices, the Intervenors are relying on the accuracy of those Appendices and the underlying evidence in entering into this Settlement Proposal.

Outlined below are the final positions of the Parties following the Settlement Conference. For ease of reference, this Settlement Proposal follows the format of the final approved Issues List.

The Parties are pleased to advise the OEB that they have reached a complete agreement with respect to the settlement of all of the issues in this proceeding. Specifically:

"Complete Settlement" means an issue for which complete settlement was reached by all Parties, and if this Settlement Proposal is accepted by the OEB, the Parties will not adduce any evidence or argument during the oral hearing in respect of these issues.	# issues settled: <b>All</b>
<b>"Partial Settlement"</b> means an issue for which there is partial settlement, as OPUCN and the Intervenors who take any position on the issue were able to agree on some, but not all, aspects of the particular issue. If this Settlement Proposal is accepted by the OEB, the Parties who take any position on the issue will only adduce evidence and argument during the hearing on those portions of the issues not addressed in this Settlement Proposal.	# issues partially settled: None
<b>"No Settlement"</b> means an issue for which no settlement was reached. OPUCN and the Intervenors who take a position on the issue will adduce evidence and/or argument at the hearing on the issue.	# issues not settled: None

According to the Practice Direction (p. 3), the Parties must consider whether a Settlement Proposal should include an appropriate adjustment mechanism for any settled issue that may be affected by external factors. These adjustments are specifically set out in the text of the Settlement Proposal.

Oshawa PUC Networks Inc. EB-2020-0048 Settlement Proposal Page 8 of 74

The Parties have settled the issues as a package and none of the parts of this Settlement Proposal are severable. If the OEB does not accept this Settlement Proposal in its entirety, then there is no settlement (unless the Parties agree in writing that any part(s) of this Settlement Proposal that the OEB does accept, may continue as a valid settlement without inclusion of any part(s) that the OEB does not accept).

In the event that the OEB directs the Parties to make reasonable efforts to revise the Settlement Proposal, the Parties agree to use reasonable efforts to discuss any potential revisions, but no Party will be obligated to accept any proposed revision. The Parties agree that all of the Parties who took a position on a particular issue must agree with any revised Settlement Proposal as it relates to that issue, or decide to take no position on the issue, prior to its resubmission to the OEB.

Unless stated otherwise, the settlement of any particular issue in this proceeding and the positions of the Parties in this Settlement Proposal are without prejudice to the rights of Parties to raise the same issue and/or to take any position thereon in any other proceeding, whether or not OPUCN is a party to such proceeding.

Where in this Agreement, the Parties "Accept" the evidence of OPUCN, or the Parties or any of them "agree" to a revised term or condition, including a revised budget or forecast, then unless the Agreement expressly states to the contrary, the words "for the purpose of settlement of the issues herein" shall be deemed to qualify that acceptance or agreement.

## **SUMMARY**

In reaching this complete settlement, the Parties have been guided by the Filing Requirements for 2021 rates, the approved Issues List attached as Schedule A to the OEB's Issues List Decision of November 27, 2020 and the Report of the OEB titled *Renewed Regulatory Framework for Electricity Distributors: A Performance-Based Approach* dated October 18, 2012 ("RRFE").

This Settlement Proposal reflects a complete settlement of the issues in this proceeding.

OPUCN has made changes to the Revenue Requirement as depicted below in Table A.

**Table A: Revenue Requirement Summary** 

			rrequir emen		· J		
			Interrogatories				
		Original	(Updates to		Settlement		Total
		Application	Rates of Return)	Change	Proposal	Change	Change
Cost of Capital	Regulated Return on Capital	\$8,139,046	\$7,837,347	\$(301,699)	\$7,742,576	\$(94,770)	\$(396,469)
	Regulated Rate of Return	5.52%	5.31%	(0.20)%	5.28%	(0.04)%	(0.24)%
Rate Base and	Rate Base	\$147,471,271	\$147,472,293	\$1,022	\$146,752,101	\$(720,193)	\$(719,171)
Capital	Working Capital	\$135,568,402	\$135,582,030	\$13,628	\$135,804,460	\$222,430	\$236,058
Expenditures	Working Capital Allowance (\$)	\$10,167,630	\$10,168,652	\$1,022	\$10,185,335	\$16,682	\$17,704
Operating	Amortization / Depreciation	\$6,216,997	\$6,216,997	\$0	\$6,190,747	\$(26,250)	\$(26,250)
Expenses	Taxes/PILs	\$0	\$0	\$0	\$0	\$0	\$0
	OM&A	\$14,107,550	\$14,107,550	\$0	\$13,832,550	\$(275,000)	\$(275,000)
Revenue	Service Revenue Requirement	\$28,650,063	\$28,348,364	\$(301,699)	\$27,951,512	\$(396,852)	\$(698,551)
Requirement	Other Revenues	\$1,299,981	\$1,299,981	\$0	\$1,296,999	\$(2,982)	\$(2,982)
	Base Revenue Requirement	\$27,350,082	\$27,048,383	\$(301,699)	\$26,654,513	\$(393,870)	\$(695,569)
	Grossed up Revenue Deficiency /						
	Sufficiency	\$1,947,581	\$1,336,554	\$(611,028)	\$1,009,796	\$(326,758)	\$(937,785)

The Bill Impacts as a result of this Settlement Agreement is summarized in Table B.

**Table B: Summary of Bill Impacts** 

Rate Class	Usag	e	Distribution (Fixed and Volumetric)				Total Bill (incl HST)			
			Current	Proposed		%	Current	Proposed		%
	kWh	kW	2020	2021	\$ Change	Impact	2020	2021	\$ Change	Impact
Residential	750		\$25.05	\$26.06	\$1.02	4.1%	\$113.96	\$115.65	\$1.69	1.5%
GS < 50 kW	2,000		\$53.39	\$54.89	\$1.50	2.8%	\$288.42	\$291.63	\$3.21	1.1%
GS 50 to 999 kW (I1 & I4)	54,052	137	\$726	\$743	\$17.20	2.4%	\$8,837	\$8,908	\$71.01	0.8%
GS 1,000 to 4,999 kW (I2)	601,593	1,329	\$5,092	\$5,039	\$(53.56)	(1.1)%	\$95,875	\$96,505	\$629.45	0.7%
Large Use (I3)	3,559,916	8,052	\$26,679	\$27,409	\$730.32	2.7%	\$553,199	\$561,187	\$7,987.80	1.4%
Street Lighting	31	0.085	\$3.17	\$4.92	\$1.75	55.3%	\$8.45	\$10.44	\$2.00	23.6%
USL	738		\$17.27	\$20.00	\$2.73	15.8%	\$104.14	\$107.33	\$3.18	3.1%
Sentinel Lights	120		\$8.66	\$8.59	\$(0.08)	(0.9)%	\$22.71	\$22.71	\$(0.01)	0.0%

OPUCN has consulted with the Streetlight customer, the City of Oshawa, about the >10% rate increase and confirms that no rate mitigation is required.

The impact of the Settlement Agreement with regards to capital expenditures and OM&A expenses results in an estimated efficiency assessment of 12.9% below predicted costs using the PEG forecasting model provided by the OEB, as can be seen in Table C. This assessment was calculated by OPUCN, and has not been reviewed by the Intervenors.

**Table C: Summary of Cost Benchmarking Results** 

Cost Benchmarking Summary	2019	2020	2021
	(Actual)	(Bridge)	(Test Year)
Actual Total Cost	35,391,377	35,820,117	36,562,659
Predicted Total Cost	39,910,432	40,266,778	41,609,632
Difference	(4,519,055)	(4,446,661)	(5,046,972)
Percentage Difference (Cost Performance)	-12.0%	-11.7%	-12.9%
Three-Year Average Performance			-12.2%
Stretch Factor Cohort	•		
Annual Result	2	2	2
Three Year Average			2

The increase in benchmarking efficiency from the 2019 Actuals to the 2021 test year represents a productivity improvement of 12.9% over a three-year period and reflects OPUCN's commitment to continuous improvement.

The Parties believe that, since there are no areas of disagreement among the Parties, no oral hearing is required if this Settlement Proposal is accepted.

Based on the foregoing, and the evidence and rationale provided below, the Parties agree that this Settlement Proposal is appropriate and recommend its acceptance by the OEB. Refer to Appendix A for the Schedule of Draft Tariff of Rates Charges resulting if this settlement is accepted by the OEB.

This Settlement Proposal reflects the Parties' agreement on an effective date for new rates of February 1, 2021.

This Settlement Proposal has incorporated the OEB's updated cost of capital parameters issued on November 9, 2020, for rates effective January 1, 2021, into its calculations. OPUCN has filed a draft rate order enclosed as Appendix A together with underlying supporting materials including a full set of models with the updated cost of capital parameters.

## 1.0 Planning

## 1.1 Capital

Is the level of planned capital expenditures appropriate and is the rationale for planning and pacing choices appropriate and adequately explained, giving due consideration to:

- customer feedback and preferences
- productivity
- benchmarking of costs
- reliability and service quality
- impact on distribution rates
- Investment in non-wires alternatives, including distributed energy resources, where appropriate
- trade-offs with OM&A spending
- government-mandated obligations
- the objectives of Oshawa PUC Networks and its customers
- the distribution system plan
- the business plan

**Complete Settlement:** The Parties agree to the opening rate base of \$145,795,331, (inclusive of 2020 net capital expenditures of \$16,592,654) provided that OPUCN agrees to reduce the 2021 test year capital expenditures by \$1,500,000.

OPUCN agrees to reduce its test year capital expenditures and in-service additions by \$1,500,000. This would result in OPUCN adjusting its Net Capital Expenditures and Net In-Service Additions to \$12,949,000 in the 2021 test year.

The rationale for the proposed reduction in test year capital expenditures includes more appropriate pacing of capital expenditures through the distribution system plan planning period and better aligning asset replacement needs, timing and prioritization.

The Applicant confirms that this level of spending in the Test Year is sufficient to maintain a safe and reliable distribution system in the Test Year.

Appendix B provides a summary of capital expenditures for the test year and the forecast period as revised to reflect this Settlement Proposal. The total test year capital expenditures are set out in the Table 1.1 below, and is more fully justified in the Applicant's distribution system plan.

Since only the 2021 Test Year expenditures are being sought for approval in this proceeding, the revised Forecast Period (2022-2025) expenditures included in Table 1.1 and the revised version of Appendix 2-B are being provided by the Applicant and are not meant to be construed as the Parties agreement that the amounts are appropriate.

Table 1.1
2021 Test Year Capital Expenditures

CATEGORY	Test Year	Forecast Period					
\$ '000	2021	2022	2023	2024	2025		
System Access	5,911	5,016	4,662	4,767	4,772		
System Renewal	6,198	9,636	9,122	9,209	9,143		
System Service	1,109	799	1,383	886	995		
General Plant	1,775	851	994	875	713		
TOTAL EXPENDITURE	14,993	16,302	16,161	15,737	15,623		
Capital Contributions	(2,043)	(1,813)	(1,718)	(1,738)	(1,733)		
Net Capital Expenditures	12,949	14,489	14,443	13,999	13,890		
System O&M	3,168	3,232	3,296	3,362	3,430		

OPUCN distribution system plan includes evidence on improvements it has made to its planning process since EB-2014-0101. The Parties agree that in the spirit of further continuous improvements, OPUCN will continue to improve its distribution system planning process in the forecast period in cost effective ways to further improve its condition-based asset replacement strategy including incorporating a more risk-based asset prioritization process, which considers the preferences and long-term needs of customers in its service territory.

OPCUN will commit to improving its ability to efficiently track the number of assets that it installs in a given year by major asset category so that execution of the distribution system plan can be more appropriately measured.

As noted in the response to PP-1, OPUCN expects to achieve efficiencies and enhanced customer experience through coordination with the City of Oshawa ("Oshawa") and the Regional Municipality of Durham ("Durham") on their energy and emissions plans. OPUCN considers the goals, objectives, and targets of Oshawa and Durham energy and emissions plans and planning with a view to pursuing cost efficiencies and reduced emissions as outlined in Exhibit 2, Appendix 2-1 Distribution System Plan, Appendix K – Grid Modernization Plan, and OPUCN will continue to do so. In addition, OPUCN will continue coordinating with regional and municipal governments as part of its broader distribution system planning process. The Parties agree that OPUCN will qualitatively report on areas of realized cost efficiencies and distribution system planning improvements associated with its coordination with Oshawa and Durham in its next cost of service application.

With the above adjustments, and for the purposes of settlement of all the issues in this proceeding, the Parties accept that the level of planned capital expenditures and the rationale for planning and pacing choices are appropriate and adequately explained, giving due consideration to:

- The customer feedback and preferences as more fully detailed in Exhibit 1 at Customer Engagement Sections beginning at page 11 and page 63, Performance Measurement Section beginning at page 75, Appendix 1.1, Appendix 1.2, Appendix 1.3, Appendix 1.4, Appendix 2-AC, and in Exhibit 2 at Appendix 2-1 Section 5.2.1b, 5.2.2, 5.2.3.1, 5.4a, 5.4.1b, Appendix C;
- The past and planned productivity initiatives of OPUCN as more fully detailed in Exhibit 1 at Executive Summary and Business Plan section beginning at page 5, Performance Measurement Section beginning at page 75, Appendix 2-1 at Strategic Themes Areas of Focus section at page 8, Alignment to Renewed Regulatory Framework for Electricity Distributors section at page 9, and in Exhibit 2 at Appendix 2-1 at Section 5.2.3.d;
- OPUCN's benchmarking performance as more fully detailed in Exhibit 1 at Cost Efficiency and Effectiveness section beginning at page 80, Continuous Improvement and Plan Going Forward section at page 89, Appendix 2, and in Exhibit 2 at Appendix 2-1 Section 5.2.3, Appendix C(ii);
- OPUCN's past reliability and service quality performance as more fully detailed in Exhibit 1 at Reliability Performance section starting at page 46, Customer Focus section starting at page 76 and in Exhibit 2 at Service Quality and Reliability Performance section starting at page 61, Appendix 2-1 at section 5.2.3.c;
- The total impact on distribution rates as more fully detailed in Appendix E to this Settlement Proposal;
- OPUCN's investment in non-wires alternatives, including distributed energy resources as more fully detailed in Exhibit 2 Appendix H and Appendix K;
- The settlement on OM&A as described under issue 1.2 of this Settlement Proposal;
- OPUCN's performance meeting government-mandated obligations as more fully detailed in Exhibit 1, Public Policy Responsiveness section at page 86, Appendix 6 at page 33;
- OPUCN's objectives and those of its customers as more fully detailed in Exhibit 1 at Executive Summary and Business Plan section at page 5, Appendix 6 at page 8 and in Exhibit 2 Appendix 2-1 at section 5.2.1.b, 5.3.1.a,;
- OPUCN's distribution system plan as more fully detailed in Exhibit 2 at Appendix 2-1; and
- OPUCN's business plan as more detailed in Exhibit 1 Appendix 6.

Appendix C of this Settlement Proposal provides an updated OEB Appendix 2-BA 2021 Fixed Asset Continuity Schedule to reflect this settlement.

## **Evidence:**

Application: Exhibit 1 - Administration, Sections: Customer Summary, Customer Engagement, Budgeting and Accounting Assumptions, Cost Allocation and Rate Design, Performance Measurement, Appendix 1.1 to 1.4, Appendix 6, Exhibit 2 – Rate Base in its entirety, in particular Appendix 2-1.

- OPUCN\_2021\_Filing\_Requirements\_Chapter2\_Appendices\_20200724
- OPUCN\_2021\_Filing\_Requirements\_Chapter2\_Appendices\_OEBstaff\_U pdated\_20200923

IRRs: 1-Staff-4, 1-Staff-6, 1-Staff-15, 1-Staff-16, 2-Staff-26, 2-Staff-29, 2-Staff-34, CCC-15, 1-EP-7, 1-DRC-7, 2-Staff-19, 2-Staff-20, 2-Staff-21, 2-Staff-22, 2-Staff-23, 2-Staff-24, 2-Staff-26, 2-Staff-27, 2-Staff-28, 2-Staff-29, 2-Staff-30, 2-Staff-31, 2-Staff-32, 2-Staff-33, 2-Staff-35, 2-Staff-36, 2-Staff-37, 2-Staff-38, 2-Staff-39, 2-Staff-40, 2-Staff-43, 2-Staff-47, 2-Staff-48, 2-Staff-49, 2-Staff-50, 1-SEC-6, 1-SEC-7, 1-SEC-8, 1-SEC-9, 1-SEC-10, 2-SEC-12, 2-SEC-13, 2-SEC-15, 2-SEC-16, 2-SEC-23, 2-SEC-24, 2-SEC-25, 2-SEC-27, 2-SEC-28, 4-SEC-36, 1-AMPCO-2, 2-AMPCO-3, 2-AMPCO-4, 2-AMPCO-5, 2-AMPCO-6, 2-AMPCO-7, 2-AMPCO-9, 2-AMPCO-10, 2-AMPCO-11, 2-AMPCO-12, 2-AMPCO-13, 2-AMPCO-14, 2-AMPCO-16, 2-AMPCO-17, 2-AMPCO-19, 2-AMPCO-20, 2-AMPCO-27, 2.0-VECC-3, 2.0-VECC-5, 2.0-VECC-7, 2.0-VECC-8, 2.0-VECC-9, 2.0-VECC-13, 2.0-VECC-17, 2.0-VECC-18, 2.0-VECC-19, 2.0-VECC-20, 2.0-VECC-22, 4.0-VECC-35, CCC-12, CCC-13, CCC-16, CCC-17, CCC-18, CCC-19, CCC-20, CCC-24, 1-EP-1, 1-EP-2, 1-EP-6, 2-EP-8, 2-EP-9, 2-EP-10, 2-EP-11, 2-EP-12, 2-EP-14, 2-EP-15, 2-EP-16, 2-EP-17, 2-DRC-1, 2-DRC-2, 2-DRC-3, 1-DRC-4, 2-DRC-5, 2-DRC-6, PP-1, PP-2, PP-3,

• OPUCN\_IRR\_2021\_Filing\_Requirements\_Chapter2\_Appendices\_OEBsta ff\_Updated\_20201116

Appendices to this Settlement Proposal:

Appendix B – OEB Appendix 2-AB – Capital Expenditures Summary

Appendix C – OEB Appendix 2-BA – 2021 Fixed Asset Continuity Schedule

Appendix E – Bill Impacts

#### Settlement Models:

OPUCN\_2021\_Filing\_Requirements\_Chapter2\_Appendices\_20210129

#### Clarification Responses:

1-Staff-124, 2-Staff-126, 2-Staff-127, 2-Staff-129, 2-Staff-131, 2-Staff-132, 2-Staff-133, 2-Staff-135, 2-Staff-136, AMPCO-36, AMPCO-37, 2-AMPCO-39, AMPCO-40, AMPCO-41, AMPCO-42, AMPCO-43, AMPCO-46, SEC-2 (2-SEC-25),

• 1-Staff-121 OPUCN\_2021-Benchmarking-Spreadsheet-Forecast-Model-20201203.xlsx

#### 1.2 OM&A

Is the level of planned OM&A expenditures appropriate and is the rationale for planning choices appropriate and adequately explained, giving due consideration to:

- customer feedback and preferences
- productivity
- benchmarking of costs
- reliability and service quality
- impact on distribution rates
- trade-offs with capital spending
- government-mandated obligations
- the objectives of Oshawa PUC Networks and its customers
- the distribution system plan
- the business plan

**Complete Settlement:** OPUCN agrees to reduce its proposed OM&A expenses in the Test Year by \$275,000 to \$13,832,550.

Based on the foregoing and the evidence filed by OPUCN, the Parties accept the revised level of planned OM&A expenditures, and accept that the rationale for planning and pacing choices are appropriate and adequately explained, giving due consideration to:

- The customer feedback and preferences as more fully detailed in Exhibit 1 at Customer Engagement Sections beginning at page 11 and page 63, Performance Measurement Section beginning at page 75, Appendix 1.1, Appendix 1.2, Appendix 1.3, Appendix 1.4, Appendix 2-AC, and in Exhibit 2 at Appendix 2-1 Section 5.2.1b, 5.2.2, 5.2.3.1, 5.4a, 5.4.1b, Appendix C;
- The past and planned productivity initiatives of OPUCN as more fully detailed in Exhibit 1 at Executive Summary and Business Plan section beginning at page 5, Performance Measurement Section beginning at page 75, Appendix 2-1 at Strategic Themes Areas of Focus section at page 8, Alignment to Renewed Regulatory Framework for Electricity Distributors section at page 9, and in Exhibit 2 at Appendix 2-1 at Section 5.2.3.d;
- OPUCN's benchmarking performance as more fully detailed in Exhibit 1 at Cost Efficiency and Effectiveness section beginning at page 80, Continuous Improvement and Plan Going Forward section at page 89, Appendix 2, and in Exhibit 2 at Appendix 2-1 Section 5.2.3, Appendix C(ii);
- OPUCN's past reliability and service quality performance as more fully detailed in Exhibit 1 at Reliability Performance section starting at page 46, Customer Focus section starting at page 76 and in Exhibit 2 at Service Quality and Reliability Performance section starting at page 61, Appendix 2-1 at section 5.2.3.c;

- The total impact on distribution rates as more fully detailed in Appendix E to this Settlement Proposal;
- The settlement on capital as described under issue 1.1 of this Settlement Proposal;
- OPUCN's performance meeting government-mandated obligations as more fully detailed in Exhibit 1, Public Policy Responsiveness section at page 86, Appendix 6 at page 33;
- OPUCN's objectives and those of its customers as more fully detailed in Exhibit 1 at Executive Summary and Business Plan section at page 5, Appendix 6 at page 8 and in Exhibit 2 Appendix 2-1 at section 5.2.1.b, 5.3.1.a,;
- OPUCN's distribution system plan as more fully detailed in Exhibit 2 at Appendix 2-1; and
- OPUCN's business plan as more detailed in Exhibit 1 Appendix 6.

OPUCN notes that there is a bad debt allowance built into OM&A budget approved in this Settlement Proposal of \$431,056. See also Clarification Responses to 1-Staff-125.

Subject to the foregoing, the Parties agrees that any COVID-19 related impacts in the 2021 Test Year will be dealt with in the future, pending further accounting guidance from the OEB (EB-2020-0133) on the use of Account 1509 – Impacts Arising from the COVID-19 Emergency, together with four sub-accounts (Sub-account Costs Associated With Billing and System Changes, Sub-account Lost Revenues, Sub-account Other Costs, and Bad Debt Sub-Account).

OPUCN's OM&A expenses are summarized in Table 1.2A below.

As shown in Table 1.2A below, Total 2021 Settlement Test Year OM&A Expenses have increased by 18.5% compared to 2015 Actuals, and increased by 7.4% compared to 2019 Actuals. Table 1.2B below is a Summary of OM&A expenses with variance. The Applicant confirms that this level of spending is sufficient to maintain a safe and reliable distribution system.

# Table 1.2A Appendix 2-JA Summary of OM&A Expenses

	2015 OEB Approved	2015 Actuals	2019 OEB Approved	2019 Actuals	2021 Test Year					
Operations	\$1,288,019	\$1,591,251	\$1,410,513	\$1,995,035	\$1,855,101					
Maintenance	\$1,346,279	\$1,205,389	\$1,467,354	\$1,019,828	\$1,313,348					
Billing and Collecting	\$2,653,062	\$2,169,794	\$2,914,572	\$2,176,290	\$2,573,086					
Community Relations	\$1,161,723	\$1,192,223	\$1,395,314	\$1,171,525	\$1,553,443					
Administrative and General	\$5,604,762	\$5,519,231	\$5,914,459	\$6,511,282	\$6,537,572					
SubTotal	\$12,053,844	\$11,677,888	\$13,102,212	\$12,873,961	\$13,832,550					
Vs 2015 Approved					14.8%					
Vs 2015 Actuals	vs 2015 Actuals 18.5%									
Vs 2019 Approved	/s 2019 Approved 5.6%									
Vs 2019 Actuals					7.4%					

Table 1.2B Summary of OM&A Expenses with Variance

				2024				
				2021				
	2019 Last			Interrogatories				
	Rebasing		2021	(Updates to		2021		
	Year OEB	2019	Original	Rates of		Settlement		Total
	Approved	Actuals	Application	Return)	Change	Proposal	Change	Change
Operations	\$1,410,513	\$1,995,035	\$1,855,101	\$1,855,101	\$0	\$1,855,101	\$0	\$0
Maintenance	\$1,467,354	\$1,019,828	\$1,313,348	\$1,313,348	\$0	\$1,313,348	\$0	\$0
SubTotal	\$2,877,866	\$3,014,864	\$3,168,448	\$3,168,448	\$0	\$3,168,448	\$0	\$0
%Change (Test Year vs Last Rebasing Year - Approved)			10.1%	10.1%		10.1%		
%Change (Test Year vs Last Rebasing Year - Actual)			5.1%	5.1%		5.1%		
Billing and Collecting	\$2,914,572	\$2,176,290	\$2,573,086	\$2,573,086	\$0	\$2,573,086	\$0	\$0
Community Relations	\$1,395,314	\$1,171,525	\$1,553,443	\$1,553,443	\$0	\$1,553,443	\$0	\$0
Administrative and General	\$5,914,459	\$6,511,282	\$6,812,572	\$6,812,572	\$0	\$6,537,572	\$(275,000)	\$(275,000)
SubTotal	\$10,224,346	\$9,859,098	\$10,939,101	\$10,939,101	\$0	\$10,664,101	\$(275,000)	\$(275,000)
%Change (Test Year vs Last Rebasing Year - Approved)			7.0%	7.0%		4.3%		
%Change (Test Year vs Last Rebasing Year - Actual)			11.0%	11.0%		8.2%		
Total	\$13,102,212	\$12,873,961	\$14,107,550	\$14,107,550	\$0	\$13,832,550	\$(275,000)	\$(275,000)
%Change (Test Year vs Last Rebasing Year - Approved)			7.7%	7.7%		5.6%		
%Change (Test Year vs Last Rebasing Year - Actual)			9.6%	9.6%		7.4%		

# **Evidence:**

Application: Exhibit 1 - Administration, Sections: Customer Summary, Customer Engagement, Budgeting and Accounting Assumptions, Cost Allocation and Rate Design, Performance Measurement, Appendix 1.1 to 1.4, Appendix 6, Exhibit 4 – Operating Expenses, Sections: Overview, Summary and Cost Driver Tables, Overall

Trends in Costs, OM&A Cost Drivers, Increase in OM&A Expense in Relation to a Decrease in Capitalized Overhead, Program Delivery Costs with Variance Analysis, One-Time Costs, Regulatory Costs.

IRRs: 1-Staff-8, 1-Staff-15, 1-Staff-17, 2-Staff-25, 2-Staff-47, 2-Staff-51, 4-Staff-85, CCC-4, CCC-5, CCC-6, CCC-7, CCC-8, CCC-10, CCC-11, CCC-24, CCC-26, CCC-27, CCC-29, CCC-31, 1-EP-3, 1-EP-4, 2-AMPCO-29, 1-SEC-6, 1-SEC-7, 2-SEC-33, 4-SEC-33, 4-SEC-35, 4-SEC-36, 4-Staff-96, 4-Staff-61, 4-Staff-62, 4-Staff-63, 4-Staff-64, 4-Staff-65, 4-Staff-66, 4-Staff-67, 4-Staff-68, 4-Staff-69, 4-Staff-70, 4-Staff-71, 4-Staff-72, 4-Staff-73, 4-Staff-74, 4-Staff-75, 4-Staff-76, 4-Staff-77, 4-Staff-78, 4-Staff-80, 4-Staff-81, 4-Staff-82, 4-Staff-83, 4-Staff-84, 4-Staff-85, 4-Staff-86, 4-Staff-88, 4-Staff-90, 4-Staff-92, 9-Staff-115, 4-AMPCO-28, 4-AMPCO-29, 4-AMPCO-30, 4-AMPCO-32, 4-AMPCO-33, 4-AMPCO-34, 3.0-VECC-23, 4.0-VECC-32, 4.0-VECC-33, 4.0-VECC-34, 4.0-VECC-35, 4.0-VECC-36, 4.0-VECC-39, 4.0-VECC-40, 4.0-VECC-41, 4-EP-19, 4-EP-20, 4-EP-21, 4-EP-22, 4-EP-23.

- OPUCN\_2021\_Filing\_Requirements\_Chapter2\_Appendices\_20200724
- OPUCN\_2021\_Filing\_Requirements\_Chapter2\_Appendices\_OEBstaff\_U pdated 20200923

Appendices to this Settlement Proposal: Appendix E – Bill Impacts

Settlement Models:

OPUCN\_2021\_Filing\_Requirements\_Chapter2\_Appendices\_20210129

Clarification Responses: 1-Staff-123, 1-Staff-25, 2-Staff-134, AMPCO-44, AMPCO-45, SEC-1, SEC-4, SEC-6.

# 2.0 Revenue Requirement

**2.1** Are all elements of the revenue requirement reasonable, and have they been appropriately determined in accordance with Ontario Energy Board (OEB) policies and practices?

**Complete Settlement:** The Parties accept that the Base Revenue Requirement (see Table 2.2A below) is reasonable and has been appropriately determined in accordance with OEB policies and practices. Specifically:

- a) *Rate Base* (see Table 2.2B below): The Parties accept that the rate base calculations, as updated to reflect this Settlement Proposal, have been appropriately determined in accordance with OEB policies and practices.
- b) Working Capital (see Table 2.2D below): The Parties accept that the working capital calculations, as updated to reflect this Settlement Proposal, have been appropriately determined in accordance with OEB policies and practices.
- c) Cost of Capital (see Table 2.2E below): Subject to the adjustments noted below, the Parties accept that the cost of capital calculations, as updated to reflect this Settlement Proposal, have been appropriately determined in accordance with OEB policies and practices. OPUCN has agreed to make the following adjustments to its cost of capital calculation:
  - To use a long-term debt rate of 2.227% on \$5 million long-term debt proposed to be issued in 2021, which is the actual rate OPUCN obtained on its \$10 million 2020 issuance and reflects the best available information about currently available market rates; and
  - To use the Board's deemed long-term debt rate of 2.85% for the unfunded portion of the deemed long-term debt (the notional debt), consistent with methodology approved by the OEB in the EB-2014-0101 Decision. This results in a revised WACD of 3.34% for long-term debt.
- d) *Other Revenue* (see Table 2.2H below): The Parties accept that the other revenue calculations, as updated to reflect this Settlement Proposal and Clarification Question VECC-59, have been appropriately determined in accordance with OEB policies and practices. Specifically, the adjustment to Other Revenue was updated to reflect the OEB Wireline Pole Attachment Charge Order (EB-2020-0288), dated December 10, 2020, whereby the Wireline Pole Attachment Charge will remain at the 2020 rate of \$44.50 per attachment per year per pole on an interim basis. OPUCN also updated the Retail Service Revenue Rates using the 2021 inflation factor of 2.2%.
- e) *Depreciation* (see Table 2.2F below): The Parties accept that the depreciation calculations, as updated to reflect this Settlement Proposal, have been appropriately determined in accordance with OEB policies and practices.
- f) *Taxes* (see Table 2.2G below): The Parties accept that the PILs calculations, as updated to reflect this Settlement Proposal, have been appropriately determined in accordance with OEB policies and practices. OPUCN agrees that there is no smoothing of PILs that was calculated based on accelerated CCA.

#### **Evidence:**

Application: Exhibit 1, Sections: Application Summary - Revenue Requirement, Rate Base and Distribution System Plan, Cost of Capital, Exhibit 2, Sections: Rate Base, Allowance for Working Capital, Exhibit 3, Sections: Other Operating Revenue, Variance Analysis Other Revenue Actuals to Board Approved, Exhibit 4, Sections: Depreciation, Amortization and Depletion, Details for Depreciation, Amortization and Depletion by Asset Group, Payments in Lieu of Corporate Taxes and Property Tax, Exhibit 5 in its entirety.

- OPUCN\_2021\_Test\_year\_Income\_Tax\_PILs\_20200724
- OPUCN\_2021\_Rev\_Reqt\_Work\_Form\_20200724
- OPUCN\_2021\_Filing\_Requirements\_Chapter2\_Appendices\_20200724
- OPUCN\_2021\_Filing\_Requirements\_Chapter2\_Appendices\_OEBstaff\_U pdated\_20200923

*IRRs*: CCC-21, CCC-32, 4-Staff-97, 3-SEC-32, 3-Staff-57, 3-Staff-58, 3-Staff-59, 3-Staff-60, 4-Staff-93, 4-Staff-94, 4-Staff-95, 5-Staff-97, 5-Staff-98, 5-Staff-99, 6-Staff-100, 7-Staff-102, 3-SEC-31, 3-SEC-32, 4-SEC-38, 5-SEC-39, 5-SEC-41, 5.0-VECC-43, 5.0-VECC-44, 5.0-VECC-45, 5.0-VECC-46, 5.0-VECC-47, 5-EP-24, 5-EP-25,

- OPUCN\_IRR\_2021\_Test\_year\_Income\_Tax\_PILs\_20200520-rev w2019 Tax Return\_20201116
- OPUCN\_IRR\_2021\_Filing\_Requirements\_Chapter2\_Appendices\_OEBsta ff\_Updated\_20201116

*Appendices to this Settlement Proposal:* 

Appendix B – OEB Appendix 2-AB – Capital Expenditures Summary Appendix C – OEB Appendix 2-BA – 2021 Fixed Asset Continuity Schedule

# Settlement Models:

OPUCN\_2021\_Filing\_Requirements\_Chapter2\_Appendices\_20210129 OPUCN\_2021\_Rev\_Reqt\_Work\_Form\_20210129 OPUCN\_2021\_Test\_year\_Income\_Tax\_PILs\_20210129

Clarification Responses:

VECC-58, VECC-59, SEC-7, 3-Staff-138.

2.2 Has the revenue requirement been accurately determined based on these elements?

**Complete Settlement:** The Parties accept that the proposed Revenue Requirement has been accurately determined based on the elements in 2.1 of this Settlement Proposal.

The elements of Revenue Requirement are detailed in Tables 2.2A to 2.2I below.

Table 2.2A Revenue Requirement

2021 Test Year		Interrogatories				
	Original	(Updates to		Settlement		Total
	Application	Rates of Return)	Change	Proposal	Change	Change
OM&A Expenses	\$14,107,550	\$14,107,550	\$0	\$13,832,550	\$(275,000)	\$(275,000)
Amortization/Depreciation	\$6,216,997	\$6,216,997	\$0	\$6,190,747	\$(26,250)	\$(26,250)
Property Taxes	\$152,097	\$152,097	\$0	\$152,097	\$0	\$0
Capital Taxes	\$0	\$0	\$0	\$0	\$0	\$0
Income Taxes (Grossed up)	\$0	\$0	\$0	\$0	\$0	\$0
Other Expenses	\$34,374	\$34,374	\$0	\$33,542	\$(832)	\$(832)
Return						
Deemed Interest Expense	\$3,113,225	\$2,917,671	\$(195,554)	\$2,846,926	\$(70,745)	\$(266,298)
Return on Deemed Equity	\$5,025,821	\$4,919,676	\$(106,145)	\$4,895,650	\$(24,026)	\$(130,171)
Service Revenue Requirement	\$28,650,063	\$28,348,364	\$(301,699)	\$27,951,512	\$(396,852)	\$(698,551)
Revenue Offsets	\$1,299,981	\$1,299,981	\$0	\$1,296,999	\$(2,982)	\$(2,982)
Base Revenue Requirement	\$27,350,082	\$27,048,383	\$(301,699)	\$26,654,513	\$(393,870)	\$(695,569)
Distribution revenue	\$27,350,082	\$27,048,383	\$(301,699)	\$26,654,513	\$(393,870)	\$(695,569)
Other revenue	\$1,299,981	\$1,299,981	\$0	\$1,296,999	\$(2,982)	\$(2,982)
Total revenue	\$28,650,062	\$28,348,364	\$(301,699)	\$27,951,511	\$(396,852)	\$(698,551)

Table 2.2B Rate Base

2021 Test Year		Interrogatories				
	Original	(Updates to		Settlement		Total
	Application	Rates of Return)	Change	Proposal	Change	Change
Gross Fixed Assets (average)	\$239,332,460	\$239,332,460	\$0	\$238,582,460	\$(750,000)	\$(750,000)
Accumulated Depreciation						
(average)	\$(102,028,819)	\$(102,028,819)	\$0	\$(102,015,694)	\$13,125	\$13,125
Net Fixed Assets (average)	\$137,303,641	\$137,303,641	\$0	\$136,566,766	\$(736,875)	\$(736,875)
Working Capital Base	\$135,568,402	\$135,582,030	\$13,628	\$135,804,460	\$222,430	\$236,058
Working Capital Rate %	7.5%	7.5%	0.0%	7.5%	0.0%	0.0%
Allowance for Working Capital	\$10,167,630	\$10,168,652	\$1,022	\$10,185,335	\$16,682	\$17,704
Total Rate Base	\$147,471,271	\$147,472,293	\$1,022	\$146,752,101	\$(720,193)	\$(719,171)

Table 2.2C Cost of Power

2021 Test Year		Interrogatories				
	Original	(Updates to		Settlement		Total
	Application	Rates of Return)	Change	Proposal	Change	Change
Power Purchased	\$68,618,685	\$68,618,685	\$0	\$67,080,074	\$(1,538,611)	\$(1,538,611)
Global Adjustment	\$37,687,528	\$37,687,528	\$0	\$36,889,937	\$(797,591)	\$(797,591)
Charges-WMS	\$3,332,796	\$3,332,796	\$0	\$3,595,387	\$262,590	\$262,590
Charges-NW	\$6,177,202	\$6,176,876	\$(326)	\$8,192,401	\$2,015,525	\$2,015,200
Charges-CN	\$5,185,564	\$5,185,084	\$(479)	\$5,699,266	\$514,182	\$513,703
Charges-LV	\$0	\$0	\$0	\$0	\$0	\$0
IESO SME	\$272,608	\$287,040	\$14,433	\$329,206	\$42,166	\$56,599
TOTAL	\$121,274,382	\$121,288,010	\$13,628	\$121,786,272	\$498,261	\$511,889

Table 2.2D Working Capital Allowance Calculation

2021 Test Year		Interrogatories				
	Original	(Updates to		Settlement		Total
	Application	Rates of Return)	Change	Proposal	Change	Change
Operations	\$1,855,101	\$1,855,101	\$0	\$1,855,101	\$0	\$0
Maintenance	\$1,313,348	\$1,313,348	\$0	\$1,313,348	\$0	\$0
Billing and Collecting	\$2,573,086	\$2,573,086	\$0	\$2,573,086	\$0	\$0
Community Relations	\$1,553,443	\$1,553,443	\$0	\$1,553,443	\$0	\$0
Administrative and General	\$6,812,572	\$6,812,572	\$0	\$6,537,572	\$(275,000)	\$(275,000)
Property taxes	\$152,097	\$152,097	\$0	\$152,097	\$0	\$0
Other expenses	\$34,374	\$34,374	\$0	\$33,542	\$(832)	\$(832)
Controllable Expenses	\$14,294,020	\$14,294,020	\$0	\$14,018,188	\$(275,832)	\$(275,832)
Cost of Power	\$121,274,382	\$121,288,010	\$13,628	\$121,786,272	\$498,262	\$511,889
Working Capital Base	\$135,568,402	\$135,582,030	\$13,628	\$135,804,460	\$222,430	\$236,058
Working Capital Rate %	7.5%	7.5%	0.0%	7.5%	0.0%	0.0%
Working Capital Allowance	\$10,167,630	\$10,168,652	\$1,022	\$10,185,335	\$16,683	\$17,705

# Table 2.2E Cost of Capital

To at Vo or 2024	Capital-		Interrogatories (Updates to				
Test Year 2021	ization	Original	Rates of		Settlement		Total
	Ratio	Application	Return)	Change	Proposal	Change	Change
Rate Base							
Long-term Debt	56.0%	\$82,583,912	\$82,584,484	\$572	\$82,181,176	\$(403,308)	\$(402,736)
Short-term Debt	4.0%	\$5,898,851	\$5,898,892	\$41	\$5,870,084	\$(28,808)	\$(28,767)
Common Equity	40.0%	\$58,988,508	\$58,988,917	\$409	\$58,700,840	\$(288,077)	\$(287,668)
Total Rate Base	100.0%	\$147,471,271	\$147,472,293	\$1,022	\$146,752,101	\$(720,193)	\$(719,171)
Rates of Return							
Long-term Debt		3.57%	3.41%	(0.17)%	3.34%	(0.07)%	(0.23)%
Short-term Debt		2.75%	1.75%	(1.00)%	1.75%	0.00%	(1.00)%
Common Equity		8.52%	8.34%	(0.18)%	8.34%	0.00%	(0.18)%
Total		5.52%	5.31%	(0.20)%	5.28%	(0.04)%	(0.24)%
\$ Return							
Long-term Debt		\$2,951,006	\$2,814,441	\$(136,566)	\$2,744,200	\$(70,241)	\$(206,806)
Short-term Debt		\$162,218	\$103,231	\$(58,988)	\$102,726	\$(504)	\$(59,492)
Common Equity		\$5,025,821	\$4,919,676	\$(106,145)	\$4,895,650	\$(24,026)	\$(130,171)
Total		\$8,139,046	\$7,837,347	\$(301,699)	\$7,742,576	\$(94,770)	\$(396,469)

Table 2.2F Amortization & Depreciation

2021 Test Year		Interrogatories				
	Original	(Updates to		Settlement		Total
	Application	Rates of Return)	Change	Proposal	Change	Change
Amortization / Depreciation	\$6,216,997	\$6,216,997	\$0	\$6,190,747	\$(26,250)	\$(26,250)

# Table 2.2G Grossed Up PILs

2021 Test Year		Interrogatories				
	Original	(Updates to		Settlement		Total
	Application	Rates of Return)	Change	Proposal	Change	Change
Taxes/PILs	\$0	\$0	\$0	\$0	\$0	\$0

# Table 2.2H Other Revenue

2021 Test Year		Interrogatories				
	Original	(Updates to Settle		Settlement		Total
	Application	Rates of Return)	Change	Proposal	Change	Change
Specific Service Charges	\$770,659	\$770,659	\$0	\$767,678	\$(2,982)	\$(2,982)
Late Payment Charges	\$257,473	\$257,473	\$0	\$257,473	\$0	\$0
Other Distribution Revenue	\$197,418	\$197,418	\$0	\$197,418	\$0	\$0
Other Income and Deductions	\$74,431	\$74,431	\$0	\$74,431	\$0	\$0
Total Other Revenues	\$1,299,981	\$1,299,981	\$0	\$1,296,999	\$(2,982)	\$(2,982)

Table 2.2I OEB Appendix 2-R

				Historical Years			5-Year Average
		2015	2016	2017	2018	2019	o rour rivorago
	Losses Within Distributor's System						
A(1)	"Wholesale" kWh delivered to distributor (higher value)	1,123,341,032	1,122,297,700	1,074,174,685	1,124,625,518	1,095,245,453	1,107,936,877
A(2)	"Wholesale" kWh delivered to distributor (lower value)	1,118,817,791	1,117,783,416	1,069,852,333	1,120,102,135	1,090,839,192	1,103,478,974
В	Portion of "Wholesale" kWh delivered to distributor for its Large Use Customer(s)	39,267,728	42,298,615	41,364,189	41,852,628	42,368,466	41,430,325
С	Net "Wholesale" kWh delivered to distributor = <b>A(2) - B</b>	1,079,550,063	1,075,484,801	1,028,488,143	1,078,249,507	1,048,470,727	1,062,048,648
D	"Retail" kWh delivered by distributor	1,070,779,248	1,082,034,739	1,038,848,724	1,075,414,784	1,048,925,886	1,063,200,676
E	Portion of "Retail" kWh delivered by distributor to its Large Use Customer(s)	38,878,939	41,879,817	40,954,643	41,438,246	41,948,976	41,020,124
F	Net "Retail" kWh delivered by distributor = <b>D</b> - <b>E</b>	1,031,900,309	1,040,154,922	997,894,081	1,033,976,538	1,006,976,910	1,022,180,552
G	Loss Factor in Distributor's system = C / F	1.0462	1.0340	1.0307	1.0428	1.0412	1.0390
	Losses Upstream of Distributor's System	ses Upstream of Distributor's System					
Н	Supply Facilities Loss Factor	1.0040	1.0040	1.0040	1.0040	1.0040	1.0040
	Total Losses	osses					
I	Total Loss Factor = <b>G x H</b>	1.0504	1.0381	1.0348	1.0470	1.0454	1.0432

#### **Evidence:**

Application: Exhibit 1, Sections: Application Summary - Revenue Requirement, Rate Base and Distribution System Plan, Cost of Capital, Exhibit 2, Sections: Rate Base, Allowance for Working Capital, Exhibit 3, Sections: Other Operating Revenue, Variance Analysis Other Revenue Actuals to Board Approved, Exhibit 4, Sections: Depreciation, Amortization and Depletion, Details for Depreciation, Amortization and Depletion by Asset Group, Payments in Lieu of Corporate Taxes and Property Tax, Exhibit 5 in its entirety.

- OPUCN\_2021\_Test\_year\_Income\_Tax\_PILs\_20200724
- OPUCN\_2021\_Rev\_Reqt\_Work\_Form\_20200724

- OPUCN\_2021\_Filing\_Requirements\_Chapter2\_Appendices\_20200724
- OPUCN\_2021\_Filing\_Requirements\_Chapter2\_Appendices\_OEBstaff\_U pdated\_20200923

*IRRs*: CCC-21, CCC-32, 4-Staff-97, 3-SEC-32, 3-Staff-57, 3-Staff-58, 3-Staff-59, 3-Staff-60, 4-Staff-93, 4-Staff-94, 4-Staff-95, 5-Staff-97, 5-Staff-98, 5-Staff-99, 6-Staff-100, 7-Staff-102, 3-SEC-31, 3-SEC-32, 4-SEC-38, 5-SEC-39, 5-SEC-41, 5.0-VECC-43, 5.0-VECC-44, 5.0-VECC-45, 5.0-VECC-46, 5.0-VECC-47, 5-EP-24, 5-EP-25,

- OPUCN\_IRR\_2021\_Test\_year\_Income\_Tax\_PILs\_20200520-rev w2019 Tax Return\_20201116
- OPUCN\_IRR\_2021\_Filing\_Requirements\_Chapter2\_Appendices\_OEBsta ff\_Updated\_20201116

Appendices to this Settlement Proposal:

Appendix B – OEB Appendix 2-AB – Capital Expenditures Summary Appendix C – OEB Appendix 2-BA – 2021 Fixed Asset Continuity Schedule

Settlement Models:

OPUCN\_2021\_Filing\_Requirements\_Chapter2\_Appendices\_20210129 OPUCN\_2021\_Rev\_Reqt\_Work\_Form\_20210129 OPUCN\_2021\_Test\_year\_Income\_Tax\_PILs\_20210129

Clarification Responses: VECC-58, VECC-59, SEC-7, 3-Staff-138

#### 3.0 Load Forecast, Cost Allocation and Rate Design

3.1 Are the proposed load and customer forecast, loss factors, and resulting billing determinants appropriate, and, to the extent applicable, are they an appropriate reflection of the energy and demand requirements of Oshawa PUC Networks' customers?

**Complete Settlement:** The Parties accept that the customer forecast, load forecast, loss factors, and the resulting billing determinants are an appropriate forecast of the energy and demand requirements of OPUCN's customers, consistent with OEB policies and practices.

The load and customer forecast is reproduced below as Table 3.1A:

Table 3.1A Load and Customer Forecast

Stage in Process:	ı	nitial Application			Settlement	
Customer Class	Customer / Connections	kWh	kW	Customer / Connections	kWh	kW
Residential	56,190	496,495,068	-	56,190	496,495,068	-
GS < 50 kW	4,269	128,706,195	-	4,269	128,706,195	-
GS 50 to 999 kW (I1 & I4)	535	328,035,469	825,711	535	328,035,469	825,711
GS 1,000 to 4,999 kW (I2)	13	76,465,711	182,480	13	76,465,711	182,480
Large Use (I3)	1	38,878,939	86,319	1	38,878,939	86,319
Street Lighting	14,391	4,555,628	12,698	14,391	4,555,628	12,504
Sentinel Lights	22	24,360	81	22	24,360	81
USL	273	2,506,367	-	273	2,506,367	-
Total		1,075,667,737	1,107,288		1,075,667,737	1,107,094

Note the change to the Street Lighting demand was a correction made to the initial application during the interrogatory process, as explained in response to 3-Staff-56.

#### **Evidence:**

Application: Exhibit 3, Sections: Weather Normalized Load and Customer/Connection Forecast, Load Forecast, Purchased kWh Load Forecast, Billed kWh Load Forecast, Billed kWh Load Forecast, Billed kWh Load Forecast and Customer Connection Forecast by Rate Class, Accuracy of Load Forecast and Variance Analysis.

- OPUCN\_2021\_Filing\_Requirements\_Chapter2\_Appendices\_20200724
- OPUCN\_2021\_Filing\_Requirements\_Chapter2\_Appendices\_OEBstaff\_U pdated 20200923
- OPUCN 2021 Weather Normalization Regression Model 20200724

Oshawa PUC Networks Inc. EB-2020-0048 Settlement Proposal Page **27** of **74** 

*IRRs*: CCC-22, 3-Staff-55, 3-Staff-56, 8-Staff-106, 3-SEC-30, 3.0-VECC-24, 3.0-VECC-25, 3.0-VECC-27, 3.0-VECC-28, 3.0-VECC-29, 3.0-VECC-30, 3.0-VECC-31, 8.0-VECC-56.

- OPUCN\_IRR\_2021\_Filing\_Requirements\_Chapter2\_Appendices\_OEBstaff\_Upd ated\_20201116
- OPUCN\_IRR\_2021\_Weather Normalization Regression Model\_20201116

Appendices to this Settlement Proposal: None.

Settlement Models:

OPUCN\_2021\_Weather Normalization Regression Model 20210129

Clarification Responses: VECC-64, 3-Staff-137

3.2 Are the proposed cost allocation methodology, allocations, and revenue-to-cost ratios, appropriate?

**Complete Settlement:** Subject to the adjustments expressly noted in this Settlement Proposal, the Parties accept that the proposed cost allocation methodology, allocations, and revenue-to-cost ratios are appropriate and consistent with OEB policies and practices.

The cost allocation model has been updated to reflect the following changes:

- Updates to the GS<50 meter count as per VECC-61 of the Clarification Questions;</li>
- Sheet 6", Primary connected customers Data from Tech Services "Consolidated Transformer Query" workbook GS 50 to 999 kW (I1 & I4), Cell C59 has been corrected and as a result, the I6.2 Customer Data, GS 50 to 999 kW, Secondary Customer Base is changed to 516, which is equal to the Line Transformer Customer Base.

The revenue-to-cost ratios are reproduced below in Table 3.2.

Table 3.2 Revenue to Cost Ratios

Rate Class	Cost Ratios from Cost Allocation Model - Line 75 from O1 in CA	Proposed Revenue to Cost Ratios	Board Target Low	Board Target High
Residential	96.23%	97.65%	85%	115%
GS Less Than 50 KW	110.94%	110.94%	80%	120%
GS 50 To 999 KW	99.05%	99.05%	80%	120%
GS Intermediate 1,000-4,999 KW	108.31%	108.31%	80%	120%
Large Use	104.82%	104.82%	85%	115%
Street Lighting	175.81%	120.00%	80%	120%
Sentinel Lighting	123.14%	120.00%	80%	120%
Unmetered Scattered Load	93.54%	97.65%	80%	120%

#### **Evidence:**

Application: Exhibit 1, Section: Application Summary – Cost Allocation and Rate Design, Exhibit 4, Section: Shared Services and Corporate Cost Allocation, Variance Analysis – Shared Services and Corporate Cost Allocation, Exhibit 7, Sections: Cost Allocation, Class Revenue Requirements and Revenue to Cost Ratios.

OPUCN 2021 Cost Allocation Model 20200724

Oshawa PUC Networks Inc. EB-2020-0048 Settlement Proposal Page **29** of **74** 

*IRRs*: 7-Staff-101, 7-Staff-102, 7-Staff-103, 7.0-VECC-48, 7.0-VECC-49, 7.0-VECC-50, 7.0-VECC-51, 4-Staff-87, 4-Staff-88.

Appendices to this Settlement Proposal: None.

Settlement Models: OPUCN\_2021\_Cost\_Allocation\_Model\_20210129

Clarification Responses: VECC, 60, VECC-61

# **3.3** Are Oshawa PUC Networks' proposals for rate design appropriate?

**Complete Settlement:** Subject to the adjustments expressly noted in this Settlement Proposal, the Parties accept the OPUCN proposal for rate design.

OPUCN agrees to adjust its rate design proposal such that the 2020 fixed rate will apply to the GS>1,000 to 4,999kW and Large Use rate classes for the Test Year so as to not adjust the rate further above the Minimum System with PLCC level, and OPUCN will update the calculation of the proposed variable charge accordingly.

Table 3.3 2021 Proposed Distribution Charges

	2020 Actual Distribution Rates	2021 Rates (Initial Application)	2021 Rates (Interrog- atories)	Variance	2021 Rates (Settlement)	Variance	Fixed/ Variable Split
Residential							•
Fixed Charge / Mth	24.67	26.44	26.15	\$(0.29)	25.77	\$(0.38)	100.0%
Volumetric Rate / kWh	0.0000	0.0000	0.0000	\$0.00	0.0000	\$0.00	0.0%
GS < 50 kW							
Fixed Charge / Mth	17.39	18.35	18.15	\$(0.20)	17.89	\$(0.26)	28.1%
Volumetric Rate / kWh	0.0177	0.0187	0.0185	\$(0.00)	0.0182	\$(0.00)	71.9%
GS 50 to 999 kW							
Fixed Charge / Mth	58.43	61.62	60.96	\$(0.66)	60.07	\$(0.89)	8.4%
Volumetric Rate / kW	4.9998	5.2727	5.2167	\$(0.06)	5.1416	\$(0.08)	91.6%
GS 1,000 to 4,999 kW							
Fixed Charge / Mth	1,227.87	1,295.49	1,281.56	\$(13.93)	1,227.87	\$(53.69)	32.9%
Volumetric Rate / kW	2.6132	2.7246	2.7017	\$(0.02)	2.7004	\$(0.00)	67.1%
Large Use							
Fixed Charge / Mth	9,343.15	9,859.73	9,753.75	\$(105.98)	9,343.15	\$(410.60)	43.2%
Volumetric Rate / kW	2.2526	2.3466	2.3273	\$(0.02)	2.3387	\$0.01	56.8%
Street Lighting							
Fixed Charge / Mth	2.11	1.48	1.45	\$(0.03)	1.44	\$(0.01)	47.3%
Volumetric Rate / kW	32.5022	22.7268	22.3856	\$(0.34)	22.1235	\$(0.26)	52.7%
Sentinel Lighting							
Fixed Charge / Mth	5.88	6.07	5.95	\$(0.12)	5.89	\$(0.06)	69.5%
Volumetric Rate / kWh	8.4045	8.6772	8.5025	\$(0.17)	8.4126	\$(0.09)	30.6%
Unmetered Scattered Load		<u> </u>	<u> </u>				
Fixed Charge / Mth	4.87	5.41	5.31	\$(0.10)	5.24	\$(0.07)	24.1%
Volumetric Rate / kW	0.0200	0.0222	0.0218	\$(0.00)	0.0215	\$(0.00)	75.9%

# **Evidence:**

*Application*: Exhibit 1, Section: Application Summary – Cost Allocation and Rate Design, Exhibit 8, Sections: Rate Design Overview, Fixed/Variable Proportion.

- OPUCN\_2021\_Rate Design Model\_20200724
- OPUCN\_2021\_Rev\_Reqt\_Work\_Form\_20200724

IRRs: 8-Staff-104, 8-AMPCO-36, 8.0-VECC-52, 8.-VECC-53

• OPUCN\_IRR\_2021\_Rev\_Reqt\_Work\_Form\_20201116

Appendices to this Settlement Proposal: None.

Settlement Models:

OPUCN\_2021\_Rev\_Reqt\_Work\_Form\_20210129

Clarification Responses: VECC-62

# **3.4** *Are the proposed Retail Transmission Service Rates appropriate?*

**Complete Settlement:** The Parties agree that the proposed Retail Transmission Service Rates, as updated to reflect the 2021 Uniform Transmission Rates issued by the OEB (EB-2020-0251), are appropriate.

The Retail Transmission Service Rates have been updated and provided below in Table 3.4.

Table 3.4
Retail Transmission Service Rates (RTSR)

2021 Test Year							
RTSR Network Rates		Original	Interrog-		Settlement		Total
	Unit	Application	atories	Variance	Proposal	Variance	Change
		(a)	(b)	(c) = (b)-(a)	(d)	(e) = (d)-(b)	(f) = (d)-(a)
Residential	kWh	0.0075	0.0075	(0.0000)	0.0089	0.0014	0.0014
GS < 50 kW	kWh	0.0070	0.0070	(0.0000)	0.0083	0.0013	0.0013
GS 50 to 999 kW	kW	2.5363	2.5418	0.0055	3.0281	0.4863	0.4919
GS 50 to 999 kW (Interval)	kW	3.2508	3.2580	0.0071	3.8813	0.6233	0.6305
GS 1,000 to 4,999 kW	kW	3.2508	3.2580	0.0071	3.8813	0.6233	0.6305
Large Use	kW	3.4638	3.4715	0.0076	4.1356	0.6642	0.6718
USL	kWh	0.0070	0.0070	(0.0000)	0.0083	0.0013	0.0013
Sentinel Lights	kW	1.7494	1.7533	0.0039	2.0887	0.3355	0.3393
Street Lighting	kW	1.7198	1.7236	0.0038	2.0533	0.3298	0.3336

	2021 Test Year						
RTSR Connection Rates		Original	Interrog-		Settlement		Total
	Unit	Application	atories	Variance	Proposal	Variance	Change
		(a)	(b)	(c) = (b)-(a)	(d)	(e) = (d)-(b)	(f) = (d)-(a)
Residential	kWh	0.0067	0.0067	0.0000	0.0067	(0.0000)	0.0000
GS < 50 kW	kWh	0.0062	0.0062	(0.0000)	0.0062	(0.0000)	(0.0000)
GS 50 to 999 kW	kW	2.1694	2.1686	(0.0008)	2.1685	(0.0001)	(0.0009)
GS 50 to 999 kW (Interval)	kW	2.7558	2.7547	(0.0010)	2.7547	(0.0001)	(0.0011)
GS 1,000 to 4,999 kW	kW	2.7558	2.7547	(0.0010)	2.7547	(0.0001)	(0.0011)
Large Use	kW	3.0069	3.0057	(0.0012)	3.0056	(0.0001)	(0.0013)
USL	kWh	0.0062	0.0062	(0.0000)	0.0062	(0.0000)	(0.0000)
Sentinel Lights	kW	2.5466	2.5456	(0.0009)	2.5456	(0.0001)	(0.0010)
Street Lighting	kW	2.5035	2.5026	(0.0010)	2.5025	(0.0001)	(0.0010)

# **Evidence:**

Application: Exhibit 8, Sections: Retail Transmission Service Rates

Oshawa PUC Networks Inc. EB-2020-0048 Settlement Proposal Page 33 of 74

• OPUCN\_2021\_RTSR\_Workform\_20200724

IRRs: 8-Staff-105, 8.0-VECC-54

Appendices to this Settlement Proposal: Appendix A – Draft Tariff of Rates and Charges

Settlement Models:
OPUCN\_2021\_Tariff\_Schedule\_and\_Bill\_Impact\_Model\_20210129
OPUCN\_2021\_RTSR\_Workform\_20210129

Clarification Responses: VECC-63,

Oshawa PUC Networks Inc. EB-2020-0048 Settlement Proposal Page **34** of **74** 

# 4.0 Accounting

4.1 Have all impacts of any changes in accounting standards, policies, estimates and adjustments been properly identified and recorded, and is the rate-making treatment of each of these impacts appropriate?

**Complete Settlement:** The Parties accept that all impacts of any changes in accounting standards, policies, estimates and adjustments have been properly identified and recorded, and the rate-making treatment of each of these impacts are appropriate.

#### **Evidence:**

Application: Exhibit 1, Sections: Statement of Accounting Standard Used; Reconciliation – Audited Financial Statements & Regulatory Accounting, Non-Utility Business Accounting, Exhibit 2, Section: Capitalization Policy; Exhibit 4, Sections: Depreciation, Amortization and Depletion.

IRRs: 4-Staff-94

Appendices to this Settlement Proposal:

None.

Settlement Models:

None.

Clarification Responses:

4-Staff-156

Oshawa PUC Networks Inc. EB-2020-0048 Settlement Proposal Page 35 of 74

4.2 Are Oshawa PUC Networks' proposals for deferral and variance accounts, including the balances in the existing accounts and their disposition, requests for discontinuation of accounts, and the continuation of existing accounts, appropriate?

**Complete Settlement:** The Parties accept OPUCN's proposal to defer disposal of all Group 1 deferral and variance accounts until after the Group 1 account audit is completed.

The Parties accept OPUCN's proposal to dispose of Account 1568 LRAM Variance Account, in which OPUCN calculated lost revenue from Conservation and Demand Management projects after the Audited Financial Statements were complete. Although the lost revenue balance is recorded in 2020, it exists at December 31, 2019.

With regards to all other Group 2 deferral and variance accounts, OPUCN agrees to dispose of the 2019 balances shown in Table 4.2 below. OPUCN is not disposing of 2020 balances for Group 2 deferral and variance accounts as OPUCN would prefer to await audited balances before disposition.

OPUCN agrees that the calculation of the balance in Account 1592 - PILs and Tax Variances-Sub-account CCA Changes will be on actual additions incurred where Accelerated Investment Incentive has been claimed and will include a tax gross-up at the tax rate of 26.5% and will be 100% refunded to ratepayers. OPUCN further agrees to use the same methodology when it seeks to dispose of the 2020 balances of this Sub-account.

Table 4.2
Deferral and Variance Account Balances

2021 Test Year							
Account Description		Total Disposition			Total Disposition		
	Account	Original	Interrog-		Settlement		Total
	Number	Application	atories	Variance	Proposal	Variance	Change
		(a)	(b)	(c) = (b)-(a)	(d)	(e) = (d)-(b)	
Total Group 1 Accounts for Disposition		0	0	0	0	0	0
Group 2 and Other Accounts							
Sub-Account - OEB Cost Assessment Variance	1508	0	0	0	416,658	416,658	416,658
Sub-Account - Pole Attachment Revenue Variance	1508	0	0	0	(196,406)	(196,406)	(196,406)
Sub-Account - Lost Revenue for Collection of Account							
and Reconnection Charges	1508	0	0	0	183,277	183,277	183,277
Sub-Account - Retail Service Charges Incremental							
Revenue	1508	0	0	0	(13,129)	(13,129)	(13,129)
Smart Meter Capital and Recovery Offset Variance -							
Sub-Account - Stranded Meter Costs	1555	0	0	0	(55,783)	(55,783)	(55,783)
PILs and Tax Variance for 2006 and Subsequent Years							
Sub-account CCA Changes	1592	0	0	0	(125,774)	(125,774)	(125,774)
LRAM Variance Account	1568	159,247	159,247	0	159,247	0	0
Total Group 2 and Other Accounts for Disposition		159,247	159,247	0	368,091	208,843	208,843
Total Deferral and Variance Accounts for Disposition		159,247	159,247	0	368,091	208,843	208,843

#### **Evidence:**

*Application*: Exhibit 9 in its entirety.

• OPUCN\_2021\_Generic\_LRAMVA\_Workform\_20200724

*IRRs*: CCC-33, 9-SEC-43, 4-Staff-93, 4-Staff-96, 9-Staff-107, 9-Staff-108, 9-Staff-109, 9-Staff-110, 9-Staff-111, 9-Staff-112, 9-Staff-113, 9-Staff-114, 9-Staff-115, 9-Staff-116, 9-Staff-117, 9-Staff-118, 9-Staff-119, 9-Staff-120, 9-SEC-42, 9-SEC-43, 9.0-VECC-57, 9-EP-26

Appendices to this Settlement Proposal: None.

Settlement Models:

OPUCN\_2021\_DVA\_Continuity\_Schedule\_CoS\_20210129 OPUCN\_2021\_Generic\_LRAMVA\_Workform\_20210129

Clarification Responses: SEC-5, 4-Staff-156, 9-Staff-162, 9-Staff-163, 9-Staff-164, 9-Staff-165,

Oshawa PUC Networks Inc. EB-2020-0048 Settlement Proposal Page **37** of **74** 

# 5.0 Other

**5.1** Are the Specific Service Charges, Retail Service Charges and Pole Attachment Charge appropriate?

**Complete Settlement:** The Parties accept OPUCN's proposed Specific Service Charges, Retail Service Charges and Pole Attachment Charge, as shown in the tariff sheet in Appendix A.

# **Evidence:**

*Application*: Exhibit 1, Section: Administration – Specific Approvals Requested and Relevant Sections of the Legislation, Exhibit 8 – Retail Service Charges, Specific Service Charges, Wireline Pole Attachment Charge.

IRRs: CCC-23, 8.0-VECC-55, 9-Staff-108

Appendices to this Settlement Proposal: Appendix A – Draft Tariff of Rates and Charges

Settlement Models: OPUCN\_2021\_Tariff\_Schedule\_and\_Bill\_Impact\_Model\_20210129

Clarification Responses: VECC-59

5.2 Is the proposed effective date (i.e. January 1, 2021) for 2021 rates appropriate?

Complete Settlement: The Parties agree that an effective date of February 1, 2021 is appropriate. The Parties believe that this effective date is appropriate in consideration of COVID-19 related delays. The Parties anticipate that a decision and rate order will be issued in time for new rates to be implemented for February 1, 2021. Should the Decision and Order not be received in time to implement new rates for February 1, 2021 (which cut-off date is on or around February 19, 2021), OPUCN would be permitted to recover such lost revenue between February 1, 2021 and the implementation date, if required.

# **Evidence:**

Application: Exhibit 1, Section: Requested Effective Date.
IRRs: None.
Appendices to this Settlement Proposal: None.
Settlement Models: None.
Clarification Responses: None.

5.3 Has Oshawa PUC Networks responded appropriately to the prior directives or decisions of the OEB from Oshawa PUC Networks' 2015-2019 Custom Incentive Rate-setting Application (EB-2014-0101) and the 2020 Incentive Rate-setting Mechanism Application (EB-2019-0062)?

#### **Complete Settlement:**

#### OEB Directives in EB-2014-0101:

The OEB encouraged OPUCN to develop additional meaningful metrics and targets to demonstrate continuous improvement in its OM&A and capital programs, and required OPUCN to file a revised set of metrics and targets as part of its first rate application after the completion of the term of this plan.

The OEB encouraged Oshawa PUC to continue to refine its investment optimization and prioritization tools and to develop appropriate metrics to measure the efficiency of capital projects planning and execution.

The OEB approved a system renewal capital variance account (Account 1508 – Sub-account Revenue Requirement Differential Variance Account related to System Renewal Capital Additions). The Accounting Order for this account indicated that the balance in this account, if applicable, will be refunded to Oshawa PUC's customers at the time of Oshawa PUC's next rebasing.

#### OPUCN's Response to Directives in EB-2014-0101:

#### Metrics and Targets

In response to the OEB's directives in EB-2014-0101, OPUCN developed and implemented the use of an internal corporate scorecard to develop metrics aligned with the OEB scorecard and corporate strategy of the company. OPUCN set its internal target to be better than or equal to the OEB's industry target. OPUCN provided this internal performance scorecard as part of this rate application.

OPUCN has also proposed significantly more detailed metrics as part of this rate application to monitor the efficiency of capital projects planning and execution and other important performance areas For purposes of settlement in this proceeding, the Parties have agreed that OPUCN will use the metrics and targets for 2021 as set out at Appendix F.

As these are new metrics for OPUCN, the targets included in Appendix F only related to 2021. OPUCN may update these targets after 2021 as it gains more experience. OPUCN will file its performance on each of these metrics for 2021 to 2025 in its next cost of service rate application.

#### System Renewal Capital Variance Account

The balance in sub-account 1508 Revenue Requirement Differential Variance Account related to System Renewal Capital Additions has a balance of \$0 as of Dec 31, 2019.

From 2015-2019, OPUC overspent on system renewal compared to OEB approved budget by a cumulative \$1.3M. This is an asymmetrical account, in that overspending or faster pace of spending will not result in recording debit balances in this variance account. As OPUC overspent, by the end of 2019 on system renewal, no balance is available for disposition in 1508 Other Regulatory Asset – Sub-account Revenue Requirement Differential Variance Account related to System Renewal Capital Additions.

# OEB Directives in EB-2019-0062:

The OEB ordered an audit at a minimum for accounts 1588 and 1589, for the period January 1, 2017 to December 31, 2019.

The 2020 IRM decision also approved the establishment of Account 1508 – Other Regulatory Assets, Sub-account Lost Revenue for Collection of Account and Reconnection Charges, effective July 1, 2019. The accounting order indicated that this account would be disposed at OPUCN's next rebasing application and subsequently discontinued

#### OPUCN's Response to Directives in EB-2019-0062:

# <u>Audit</u>

OPUCN engaged external auditors KPMG to perform this audit and provide an opinion on all Group 1 Deferral and Variance Accounts ("DVAs"), prior to requesting the disposition of Group 1 DVAs. The audit is in progress and will continue at the same time as OPUCN's year-end financial statement audit.

# Sub-account Lost Revenue for Collection of Account and Reconnection Charges

The balance in Account 1508 - Other Regulatory Assets, Sub-Account Lost Revenue for Collection of Account and Reconnection Charges recorded in OPUCN's general ledger as of Dec 31, 2019 is \$0. The balance pertaining to the 2019 year, including interest, is \$179,383 and OPUCN is now requesting disposition. There will be a small 2020 balance (interest) for disposition which we will clear at next rebasing.

Due to the timing of OPUCN's year-end 2019 external financial statement audit, and the approval obtained from the OEB for the use of the variance account, OPUCN did not record a balance for lost revenues associated with the elimination of the Collection of Account charge and the waiving of the Reconnection charge to eligible low-income customers until 2020. The balance in Account 1508 - Other Regulatory Assets, Sub-Account Lost Revenue for Collection of Account and Reconnection Charges will be audited as part of our 2020 year-end.

Oshawa PUC Networks Inc. EB-2020-0048 Settlement Proposal Page **41** of **74** 

As part of this application, OPUCN requested to continue to utilize this sub-account in order to have the balance as of Dec 31, 2020 audited and available for disposition. The account records the cumulative balance of lost revenue from the elimination of the Collection of Account charge and the waiving of the Reconnection charge to eligible low-income customers from July 1, 2019 to Dec 31, 2020. OPUCN will seek to dispose of the remaining 2020 balance in the account at its next rebasing application and discontinue its use thereafter.

Subject to the foregoing, the Parties accept that OPUCN has responded appropriately to the prior directives or decisions of the OEB in EB-2014-0101 and EB-2019-0062.

#### **Evidence:**

Application: Exhibit 1, Section: OEB Directions from Previous OEB Decisions and/or Orders

IRRs: 2-Staff-27, 9-Staff-107, 9-Staff-112, 2-Staff-28, 9-Staff-113, 1-AMPCO-2.

Appendices to this Settlement Proposal: Appendix F – Metrics and Targets

Settlement Models:

Clarification Responses:

AMPCO-36

None.

Oshawa PUC Networks Inc. EB-2020-0048 Settlement Proposal Page **42** of **74** 

# Appendix A Proposed Tariff of Rates and Charges Effective Date February 1, 2021

# Oshawa PUC Networks Inc. TARIFF OF RATES AND CHARGES

Effective and Implementation Date February 1, 2021
This schedule supersedes and replaces all previously
approved schedules of Rates, Charges and Loss Factors

EB-2020-0048

# RESIDENTIAL SERVICE CLASSIFICATION

This classification refers to a non-residential account whose monthly average peak demand is less than, or is forecast to be less than 50 kW. Class B consumers are defined in accordance with O. Reg. 429/04. Further servicing details are available in the distributor's Conditions of Service.

#### **APPLICATION**

The application of these rates and charges shall be in accordance with the Licence of the Distributor and any Code or Order of the Ontario Energy Board, and amendments thereto as approved by the Ontario Energy Board, which may be applicable to the administration of this schedule.

No rates and charges for the distribution of electricity and charges to meet the costs of any work or service done or furnished for the purpose of the distribution of electricity shall be made except as permitted by this schedule, unless required by the Distributor's Licence or a Code or Order of the Ontario Energy Board, and amendments thereto as approved by the Ontario Energy Board, or as specified herein.

Unless specifically noted, this schedule does not contain any charges for the electricity commodity, be it under the Regulated Price Plan, a contract with a retailer or the wholesale market price, as applicable. In addition, the charges in the MONTHLY RATES AND CHARGES - Regulatory Component of this schedule do not apply to a customer that is an embedded wholesale market participant.

It should be noted that this schedule does not list any charges, assessments or credits that are required by law to be invoiced by a distributor and that are not subject to Ontario Energy Board approval, such as the Global Adjustment and the HST.

Service Charge	\$	25.77
Rate Rider for Disposition of Deferral/Variance Accounts - effective until January 31, 2022	\$	0.14
Smart Metering Entity Charge - effective until December 31, 2022	\$	0.57
Rate Rider for Disposition of Lost Revenue Adjustment Mechanism Variance Account (LRAMVA) (2021) - effective until January 31, 2022	\$/kWh	0.0002
Retail Transmission Rate - Network Service Rate	\$/kWh	0.0089
Retail Transmission Rate - Line and Transformation Connection Service Rate	\$/kWh	0.0067
MONTHLY RATES AND CHARGES - Regulatory Component		
Wholesale Market Service Rate (WMS) - not including CBR	\$/kWh	0.0030
Capacity Based Recovery (CBR) - Applicable for Class B Customers	\$/kWh	0.0004
Rural or Remote Electricity Rate Protection Charge (RRRP)	\$/kWh	0.0005
Standard Supply Service - Administrative Charge (if applicable)	\$	0.25

# GENERAL SERVICE LESS THAN 50 KW SERVICE CLASSIFICATION

This classification refers to a non-residential account whose monthly average peak demand is less than, or is forecast to be less than 50 kW. Class B consumers are defined in accordance with O. Reg. 429/04. Further servicing details are available in the distributor's Conditions of Service.

#### **APPLICATION**

The application of these rates and charges shall be in accordance with the Licence of the Distributor and any Code or Order of the Ontario Energy Board, and amendments thereto as approved by the Ontario Energy Board, which may be applicable to the administration of this schedule.

No rates and charges for the distribution of electricity and charges to meet the costs of any work or service done or furnished for the purpose of the distribution of electricity shall be made except as permitted by this schedule, unless required by the Distributor's Licence or a Code or Order of the Board, and amendments thereto as approved by the Board, or as specified herein.

Unless specifically noted, this schedule does not contain any charges for the electricity commodity, be it under the Regulated Price Plan, a contract with a retailer or the wholesale market price, as applicable. In addition, the charges in the MONTHLY RATES AND CHARGES - Regulatory Component of this schedule do not apply to a customer that is an embedded wholesale market participant.

It should be noted that this schedule does not list any charges, assessments or credits that are required by law to be invoiced by a distributor and that are not subject to Ontario Energy Board approval, such as the Global Adjustment and the HST.

Service Charge Smart Metering Entity Charge - effective until December 31, 2022 Distribution Volumetric Rate Parts Bider for Disposition of Local Revenue Adjustment Mechanism Vorigons Assount (LDANN/A)	\$ \$ \$/kWh	17.89 0.57 0.0182
Rate Rider for Disposition of Lost Revenue Adjustment Mechanism Variance Account (LRAMVA) (2021) - effective until January 31, 2022  Rate Rider for Disposition of Deferral/Variance Accounts - effective until January 31, 2022	\$/kWh \$/kWh	0.0001 0.0002
Retail Transmission Rate - Network Service Rate	\$/kWh	0.0083
Retail Transmission Rate - Line and Transformation Connection Service Rate	\$/kWh	0.0062
MONTHLY RATES AND CHARGES - Regulatory Component		
Wholesale Market Service Rate (WMS) - not including CBR	\$/kWh	0.0030
Capacity Based Recovery (CBR) - Applicable for Class B Customers	\$/kWh	0.0004
Rural or Remote Electricity Rate Protection Charge (RRRP)	\$/kWh	0.0005
Standard Supply Service - Administrative Charge (if applicable)	\$	0.25

#### **GENERAL SERVICE 50 TO 999 KW SERVICE CLASSIFICATION**

This classification refers to a non-residential account whose monthly average peak demand is equal to or greater than 50 kW but less than 1,000 kW, or is forecast to be equal to or greater than 50 kW but less than 1,000 kW. Note that for statistical purposes the following sub-classifications apply:

- General Service 50 to 200 kW
- General Service over 200 kW

Class B consumers are defined in accordance with O. Reg. 429/04. Further servicing details are available in the distributor's Conditions of Service.

#### **APPLICATION**

The application of these rates and charges shall be in accordance with the Licence of the Distributor and any Code or Order of the Ontario Energy Board, and amendments thereto as approved by the Ontario Energy Board, which may be applicable to the administration of this schedule.

No rates and charges for the distribution of electricity and charges to meet the costs of any work or service done or furnished for the purpose of the distribution of electricity shall be made except as permitted by this schedule, unless required by the Distributor's Licence or a Code or Order of the Ontario Energy Board, and amendments thereto as approved by the Ontario Energy Board, or as specified herein.

Unless specifically noted, this schedule does not contain any charges for the electricity commodity, be it under the Regulated Price Plan, a contract with a retailer or the wholesale market price, as applicable. In addition, the charges in the MONTHLY RATES AND CHARGES - Regulatory Component of this schedule do not apply to a customer that is an embedded wholesale market participant.

If included in the following listing of monthly rates and charges, the rate rider for the disposition of WMS - Sub-account CBR Class B is not applicable to wholesale market participants (WMP), customers that transitioned between Class A and Class B during the variance account accumulation period, or to customers that were in Class A for the entire period. Customers who transitioned are to be charged or refunded their share of the variance disposed through customer specific billing adjustments. This rate rider is to be consistently applied for the entire period to the sunset date of the rate rider. In addition, this rate rider is applicable to all new Class B customers.

If included in the following listing of monthly rates and charges, the rate rider for the disposition of Global Adjustment is only applicable to non-RPP Class B customers. It is not applicable to WMP, customers that transitioned between Class A and Class B during the variance account accumulation period, or to customers that were in Class A for the entire period. Customers who transitioned are to be charged or refunded their share of the variance disposed through customer specific billing adjustments. This rate rider is to be consistently applied for the entire period to the sunset date of the rate rider. In addition, this rate rider is applicable to all new non-RPP Class B customers.

It should be noted that this schedule does not list any charges, assessments or credits that are required by law to be invoiced by a distributor and that are not subject to Ontario Energy Board approval, such as the Global Adjustment and the HST.

•		
Service Charge	\$	60.07
Distribution Volumetric Rate	\$/kW	5.1416
Rate Rider for Disposition of Lost Revenue Adjustment Mechanism Variance Account (LRAMVA)		
(2021) - effective until January 31, 2022	\$/kW	(0.2388)
Rate Rider for Disposition of Deferral/Variance Accounts - effective until January 31, 2022	\$/kW	0.0819
Retail Transmission Rate - Network Service Rate	\$/kW	3.0281
Retail Transmission Rate - Line and Transformation Connection Service Rate	\$/kW	2.1685
Retail Transmission Rate - Network Service Rate - Interval Metered	\$/kW	3.8813
Retail Transmission Rate - Line and Transformation Connection Service Rate - Interval Metered	\$/kW	2.7547
MONTHLY RATES AND CHARGES - Regulatory Component		
Wholesale Market Service Rate (WMS) - not including CBR	\$/kWh	0.0030
Capacity Based Recovery (CBR) - Applicable for Class B Customers	\$/kWh	0.0004
Rural or Remote Electricity Rate Protection Charge (RRRP)	\$/kWh	0.0005
Standard Supply Service - Administrative Charge (if applicable)	\$	0.25

# **GENERAL SERVICE 1,000 TO 4,999 KW SERVICE CLASSIFICATION**

This classification refers to a non-residential account whose monthly average peak demand is equal to or greater than 1,000 kW but less than 5,000 kW, or is forecast to be equal to or greater than 1,000 kW but less than 5,000 kW. Class A and Class B consumers are defined in accordance with O. Reg. 429/04. Further servicing details are available in the distributor's Conditions of Service.

#### **APPLICATION**

The application of these rates and charges shall be in accordance with the Licence of the Distributor and any Code or Order of the Ontario Energy Board, and amendments thereto as approved by the Ontario Energy Board, which may be applicable to the administration of this schedule.

No rates and charges for the distribution of electricity and charges to meet the costs of any work or service done or furnished for the purpose of the distribution of electricity shall be made except as permitted by this schedule, unless required by the Distributor's Licence or a Code or Order of the Ontario Energy Board, and amendments thereto as approved by the Ontario Energy Board, or as specified herein.

Unless specifically noted, this schedule does not contain any charges for the electricity commodity, be it under the Regulated Price Plan, a contract with a retailer or the wholesale market price, as applicable. In addition, the charges in the MONTHLY RATES AND CHARGES - Regulatory Component of this schedule do not apply to a customer that is an embedded wholesale market participant.

If included in the following listing of monthly rates and charges, the rate rider for the disposition of WMS - Sub-account CBR Class B is not applicable to wholesale market participants (WMP), customers that transitioned between Class A and Class B during the variance account accumulation period, or to customers that were in Class A for the entire period. Customers who transitioned are to be charged or refunded their share of the variance disposed through customer specific billing adjustments. This rate rider is to be consistently applied for the entire period to the sunset date of the rate rider. In addition, this rate rider is applicable to all new Class B customers.

If included in the following listing of monthly rates and charges, the rate rider for the disposition of Global Adjustment is only applicable to non-RPP Class B customers. It is not applicable to WMP, customers that transitioned between Class A and Class B during the variance account accumulation period, or to customers that were in Class A for the entire period. Customers who transitioned are to be charged or refunded their share of the variance disposed through customer specific billing adjustments. This rate rider is to be consistently applied for the entire period to the sunset date of the rate rider. In addition, this rate rider is applicable to all new non-RPP Class B customers.

It should be noted that this schedule does not list any charges, assessments or credits that are required by law to be invoiced by a distributor and that are not subject to Ontario Energy Board approval, such as the Global Adjustment and the HST.

Service Charge	\$	1,227.87
Distribution Volumetric Rate	\$/kW	2.7004
Rate Rider for Disposition of Lost Revenue Adjustment Mechanism Varian	ce Account (LRAMVA)	
(2021) - effective until January 31, 2022	\$/kW	0.0804
Rate Rider for Disposition of Deferral/Variance Accounts - effective until	January 31, 2022 \$/kW	0.0865
Retail Transmission Rate - Network Service Rate - Interval Metered	\$/kW	3.8813
Datail Transporting Data Line and Transformation Connection Comition D	ota lotamial Matara d	0.7547
Retail Transmission Rate - Line and Transformation Connection Service Ra	ate - Interval Metered \$/kW	2.7547
MONTHLY RATES AND CHARGES - Regulatory Compone	nt	
Wholesale Market Service Rate (WMS) - not including CBR	\$/kWh	0.0030
Capacity Based Recovery (CBR) - Applicable for Class B Customers	\$/kWh	0.0004
Rural or Remote Electricity Rate Protection Charge (RRRP)	\$/kWh	0.0005
Standard Supply Service - Administrative Charge (if applicable)	\$	0.25

# LARGE USE SERVICE CLASSIFICATION

This classification applies to an account whose average monthly maximum demand used for billing purposes is equal to or greater than, or is forecast to be equal to or greater than, 5,000 kW. Class A and Class B consumers are defined in accordance with O. Reg. 429/04. Further servicing details are available in the distributor's Conditions of Service.

#### **APPLICATION**

The application of these rates and charges shall be in accordance with the Licence of the Distributor and any Code or Order of the Ontario Energy Board, and amendments thereto as approved by the Ontario Energy Board, which may be applicable to the administration of this schedule.

No rates and charges for the distribution of electricity and charges to meet the costs of any work or service done or furnished for the purpose of the distribution of electricity shall be made except as permitted by this schedule, unless required by the Distributor's Licence or a Code or Order of the Ontario Energy Board, and amendments thereto as approved by the Ontario Energy Board, or as specified herein.

Unless specifically noted, this schedule does not contain any charges for the electricity commodity, be it under the Regulated Price Plan, a contract with a retailer or the wholesale market price, as applicable. In addition, the charges in the MONTHLY RATES AND CHARGES - Regulatory Component of this schedule do not apply to a customer that is an embedded wholesale market participant.

If included in the following listing of monthly rates and charges, the rate rider for the disposition of WMS - Sub-account CBR Class B is not applicable to wholesale market participants (WMP), customers that transitioned between Class A and Class B during the variance account accumulation period, or to customers that were in Class A for the entire period. Customers who transitioned are to be charged or refunded their share of the variance disposed through customer specific billing adjustments. This rate rider is to be consistently applied for the entire period to the sunset date of the rate rider. In addition, this rate rider is applicable to all new Class B customers.

If included in the following listing of monthly rates and charges, the rate rider for the disposition of Global Adjustment is only applicable to non-RPP Class B customers. It is not applicable to WMP, customers that transitioned between Class A and Class B during the variance account accumulation period, or to customers that were in Class A for the entire period. Customers who transitioned are to be charged or refunded their share of the variance disposed through customer specific billing adjustments. This rate rider is to be consistently applied for the entire period to the sunset date of the rate rider. In addition, this rate rider is applicable to all new non-RPP Class B customers.

It should be noted that this schedule does not list any charges, assessments or credits that are required by law to be invoiced by a distributor and that are not subject to Ontario Energy Board approval, such as the Global Adjustment and the HST.

Service Charge Distribution Volumetric Rate	\$ \$/kW	9,343.15 2.3387
Rate Rider for Disposition of Lost Revenue Adjustment Mechanism Variance Account (LRAMVA) (2021) - effective until January 31, 2022 Rate Rider for Disposition of Deferral/Variance Accounts - effective until January 31, 2022	\$/kW \$/kW	(0.1879) 0.0929
Retail Transmission Rate - Network Service Rate - Interval Metered	\$/kW	4.1356
Retail Transmission Rate - Line and Transformation Connection Service Rate - Interval Metered	\$/kW	3.0056
MONTHLY RATES AND CHARGES - Regulatory Component		
Wholesale Market Service Rate (WMS) - not including CBR Capacity Based Recovery (CBR) - Applicable for Class B Customers Rural or Remote Electricity Rate Protection Charge (RRRP) Standard Supply Service - Administrative Charge (if applicable)	\$/kWh \$/kWh \$/kWh \$	0.0030 0.0004 0.0005 0.25

# UNMETERED SCATTERED LOAD SERVICE CLASSIFICATION

This classification applies to an account whose average monthly maximum demand at each location is less than, or is forecast to be less than, 50 kW and the consumption is unmetered. Such connections include cable TV power packs, bus shelters, telephone booths, traffic lights, railway crossings, etc. The level of the consumption will be agreed to by the distributor and the customer, based on detailed manufacturer information/ documentation with regard to electrical consumption of the unmetered load or periodic monitoring of actual consumption. Class B consumers are defined in accordance with O. Reg. 429/04. Further servicing details are available in the distributor's Conditions of Service.

#### **APPLICATION**

The application of these rates and charges shall be in accordance with the Licence of the Distributor and any Code or Order of the Ontario Energy Board, and amendments thereto as approved by the Ontario Energy Board, which may be applicable to the administration of this schedule.

No rates and charges for the distribution of electricity and charges to meet the costs of any work or service done or furnished for the purpose of the distribution of electricity shall be made except as permitted by this schedule, unless required by the Distributor's Licence or a Code or Order of the Ontario Energy Board, and amendments thereto as approved by the Ontario Energy Board, or as specified herein.

Unless specifically noted, this schedule does not contain any charges for the electricity commodity, be it under the Regulated Price Plan, a contract with a retailer or the wholesale market price, as applicable. In addition, the charges in the MONTHLY RATES AND CHARGES - Regulatory Component of this schedule do not apply to a customer that is an embedded wholesale market participant.

It should be noted that this schedule does not list any charges, assessments or credits that are required by law to be invoiced by a distributor and that are not subject to Ontario Energy Board approval, such as the Global Adjustment and the HST.

Service Charge (per connection)	\$	5.24
Distribution Volumetric Rate	\$/kWh	0.0215
Rate Rider for Disposition of Lost Revenue Adjustment Mechanism Variance Account (LRAMVA)		
(2021) - effective until January 31, 2022	\$/kWh	(0.0017)
Rate Rider for Disposition of Deferral/Variance Accounts - effective until January 31, 2022	\$/kWh	0.0002
Retail Transmission Rate - Network Service Rate	\$/kWh	0.0083
Retail Transmission Rate - Line and Transformation Connection Service Rate	\$/kWh	0.0062
MONTHLY DATES AND SHARSES D		
MONTHLY RATES AND CHARGES - Regulatory Component		
Wholesale Market Service Rate (WMS) - not including CBR	\$/kWh	0.0030
Capacity Based Recovery (CBR) - Applicable for Class B Customers	\$/kWh	0.0004
Rural or Remote Electricity Rate Protection Charge (RRRP)	\$/kWh	0.0005
Standard Supply Service - Administrative Charge (if applicable)	\$	0.25

# SENTINEL LIGHTING SERVICE CLASSIFICATION

This classification refers to accounts that are an unmetered lighting load supplied to a sentinel light. Further servicing details are available in the distributor's Conditions of Service.

#### **APPLICATION**

The application of these rates and charges shall be in accordance with the Licence of the Distributor and any Code or Order of the Ontario Energy Board, and amendments thereto as approved by the Ontario Energy Board, which may be applicable to the administration of this schedule.

No rates and charges for the distribution of electricity and charges to meet the costs of any work or service done or furnished for the purpose of the distribution of electricity shall be made except as permitted by this schedule, unless required by the Distributor's Licence or a Code or Order of the Ontario Energy Board, and amendments thereto as approved by the Ontario Energy Board, or as specified herein.

Unless specifically noted, this schedule does not contain any charges for the electricity commodity, be it under the Regulated Price Plan, a contract with a retailer or the wholesale market price, as applicable. In addition, the charges in the MONTHLY RATES AND CHARGES - Regulatory Component of this schedule do not apply to a customer that is an embedded wholesale market participant.

It should be noted that this schedule does not list any charges, assessments or credits that are required by law to be invoiced by a distributor and that are not subject to Ontario Energy Board approval, such as the Global Adjustment and the HST.

Service Charge (per connection) Distribution Volumetric Rate	\$	5.89
Rate Rider for Disposition of Lost Revenue Adjustment Mechanism Variance Account (LRAMVA)	\$/kW	8.4126
(2021) - effective until January 31, 2022	\$/kW	(0.7409)
Rate Rider for Disposition of Deferral/Variance Accounts - effective until January 31, 2022	\$/kW	0.0150
Retail Transmission Rate - Network Service Rate	\$/kW	2.0887
Retail Transmission Rate - Line and Transformation Connection Service Rate	\$/kW	2.5456
MONTHLY RATES AND CHARGES - Regulatory Component		
Wholesale Market Service Rate (WMS) - not including CBR	\$/kWh	0.0030
Capacity Based Recovery (CBR) - Applicable for Class B Customers	\$/kWh	0.0004
Rural or Remote Electricity Rate Protection Charge (RRRP)	\$/kWh	0.0005
Standard Supply Service - Administrative Charge (if applicable)	\$	0.25

### STREET LIGHTING SERVICE CLASSIFICATION

This classification applies to an account for roadway lighting with a Municipality, Regional Municipality, Ministry of Transportation and private roadway lighting, controlled by photo cells. The consumption for these customers will be based on the calculated connected load times the required lighting times established in the approved OEB street lighting load shape template. Class B consumers are defined in accordance with O. Reg. 429/04. Further servicing details are available in the distributor's Conditions of Service.

### **APPLICATION**

The application of these rates and charges shall be in accordance with the Licence of the Distributor and any Code or Order of the Ontario Energy Board, and amendments thereto as approved by the Ontario Energy Board, which may be applicable to the administration of this schedule.

No rates and charges for the distribution of electricity and charges to meet the costs of any work or service done or furnished for the purpose of the distribution of electricity shall be made except as permitted by this schedule, unless required by the Distributor's Licence or a Code or Order of the Ontario Energy Board, and amendments thereto as approved by the Ontario Energy Board, or as specified herein.

Unless specifically noted, this schedule does not contain any charges for the electricity commodity, be it under the Regulated Price Plan, a contract with a retailer or the wholesale market price, as applicable. In addition, the charges in the MONTHLY RATES AND CHARGES - Regulatory Component of this schedule do not apply to a customer that is an embedded wholesale market participant.

It should be noted that this schedule does not list any charges, assessments or credits that are required by law to be invoiced by a distributor and that are not subject to Ontario Energy Board approval, such as the Global Adjustment and the HST.

### **MONTHLY RATES AND CHARGES - Delivery Component**

Service Charge (per connection)	\$	1.44
Distribution Volumetric Rate	\$/kW	22.1235
Rate Rider for Disposition of Lost Revenue Adjustment Mechanism Variance Account (LRAMVA)		
(2021) - effective until January 31, 2022	\$/kW	18.9166
Rate Rider for Disposition of Deferral/Variance Accounts - effective until January 31, 2022	\$/kW	(0.1225)
Retail Transmission Rate - Network Service Rate	\$/kW	2.0533
Retail Transmission Rate - Line and Transformation Connection Service Rate	\$/kW	2.5025
MONTHLY RATES AND CHARGES - Regulatory Component		
Wholesale Market Service Rate (WMS) - not including CBR	\$/kWh	0.0030
Capacity Based Recovery (CBR) - Applicable for Class B Customers	\$/kWh	0.0004
Rural or Remote Electricity Rate Protection Charge (RRRP)	\$/kWh	0.0005
Standard Supply Service - Administrative Charge (if applicable)	\$	0.25

44.50

### microFIT SERVICE CLASSIFICATION

This classification applies to an electricity generation facility contracted under the Independent Electricity System Operator's microFIT program and connected to the distributor's distribution system. Further servicing details are available in the distributor's Conditions of Service.

### **APPLICATION**

The application of these rates and charges shall be in accordance with the Licence of the Distributor and any Code or Order of the Ontario Energy Board, and amendments thereto as approved by the Ontario Energy Board, which may be applicable to the administration of this schedule.

No rates and charges for the distribution of electricity and charges to meet the costs of any work or service done or furnished for the purpose of the distribution of electricity shall be made except as permitted by this schedule, unless required by the Distributor's Licence or a Code or Order of the Ontario Energy Board, and amendments thereto as approved by the Ontario Energy Board, or as specified herein.

Unless specifically noted, this schedule does not contain any charges for the electricity commodity, be it under the Regulated Price Plan, a contract with a retailer or the wholesale market price, as applicable.

It should be noted that this schedule does not list any charges, assessments or credits that are required by law to be invoiced by a distributor and that are not subject to Ontario Energy Board approval, such as the Global Adjustment and the HST.

### **MONTHLY RATES AND CHARGES - Delivery Component**

Service Charge	\$	4.55
ALLOWANCES		
Transformer Allow ance for Ow nership - per kW of billing demand	\$/kW	(0.60)
Primary Metering Allowance for Transformer Losses - applied to measured demand & energy	%	(1.00)

### SPECIFIC SERVICE CHARGES

Specific charge for access to the pow er poles - \$/pole/year

### **APPLICATION**

The application of these rates and charges shall be in accordance with the Licence of the Distributor and any Code or Order of the Ontario Energy Board, and amendments thereto as approved by the Ontario Energy Board, which may be applicable to the administration of this schedule.

No charges to meet the costs of any work or service done or furnished for the purpose of the distribution of electricity shall be made except as permitted by this schedule, unless required by the Distributor's Licence or a Code or Order of the Ontario Energy Board, and amendments thereto as approved by the Ontario Energy Board, or as specified herein.

It should be noted that this schedule does not list any charges, assessments or credits that are required by law to be invoiced by a distributor and that are not subject to Ontario Energy Board approval, such as the Global Adjustment and the HST.

### **Customer Administration**

Customer Administration		
Arrears certificate	\$	15.00
Easement letter	\$	15.00
Account history	\$	15.00
Credit reference letter	\$	15.00
Credit check (plus credit agency costs)	\$	15.00
Returned cheque charge (plus bank charges)	\$	15.00
Legal letter charge	\$	15.00
Account set up charge/change of occupancy charge (plus credit agency costs if applicable)	\$	30.00
Special meter reads	\$	30.00
Meter dispute charge plus Measurement Canada fees (if meter found correct)	\$	30.00
Non-Payment of Account		
Late payment - per month		
(effective annual rate 19.56% per annum or 0.04896% compounded daily rate)	%	1.50
Reconnection at meter - during regular hours	\$	65.00
Reconnection at meter - after regular hours	\$	185.00
Reconnection at pole - during regular hours	\$	185.00
Reconnection at pole - after regular hours	\$	415.00
Other		

### **RETAIL SERVICE CHARGES (if applicable)**

The application of these rates and charges shall be in accordance with the Licence of the Distributor and any Code or Order of the Ontario Energy Board, and amendments thereto as approved by the Ontario Energy Board, which may be applicable to the administration of this schedule.

No rates and charges for the distribution of electricity and charges to meet the costs of any work or service done or furnished for the purpose of the distribution of electricity shall be made except as permitted by this schedule, unless required by the Distributor's Licence or a Code or Order of the Ontario Energy Board, and amendments thereto as approved by the Ontario Energy Board, or as specified herein.

Unless specifically noted, this schedule does not contain any charges for the electricity commodity, be it under the Regulated Price Plan, a contract with a retailer or the wholesale market price, as applicable.

It should be noted that this schedule does not list any charges, assessments or credits that are required by law to be invoiced by a distributor and that are not subject to Ontario Energy Board approval, such as the Global Adjustment and the HST.

Retail Service Charges refer to services provided by a distributor to retailers or customers related to the supply of competitive electricity.

One-time charge, per retailer, to establish the service agreement between the distributor and the retailer	\$	104.24
	•	
Monthly fixed charge, per retailer	\$	41.70
Monthly variable charge, per customer, per retailer	\$/cust.	1.04
Distributor-consolidated billing monthly charge, per customer, per retailer	\$/cust.	0.62
Retailer-consolidated billing monthly credit, per customer, per retailer	\$/cust.	(0.62)
Service Transaction Requests (STR)		
Request fee, per request, applied to the requesting party	\$	0.52
Processing fee, per request, applied to the requesting party	\$	1.04
Request for customer information as outlined in Section 10.6.3 and Chapter 11 of the Retail		
Settlement Code directly to retailers and customers, if not delivered electronically through the		
Electronic Business Transaction (EBT) system, applied to the requesting party		
Up to twice a year	\$	no charge
More than twice a year, per request (plus incremental delivery costs)	\$	4.17
Notice of switch letter charge, per letter (unless the distributor has opted out of applying the charge		
as per the Ontario Energy Board's Decision and Order EB-2015-0304, issued on February 14, 2019)	\$	2.08

### LOSS FACTORS

If the distributor is not capable of prorating changed loss factors jointly with distribution rates, the revised loss factors will be implemented upon the first subsequent billing for each billing cycle.

Total Loss Factor – Secondary Metered Customer < 5,000 kW	1.0432
Total Loss Factor – Secondary Metered Customer > 5,000 kW	1.0145
Total Loss Factor - Primary Metered Customer < 5,000 kW	1.044
Total Loss Factor – Primary Metered Customer > 5,000 kW	1.0045

### Appendix B – OEB Appendix 2-AB Capital Expenditure Summary

See below for an updated Appendix 2-AB revised to reflect this Settlement Proposal.

Appendix 2-AB

Table 2 - Capital Expenditure Summary from Chapter 5 Consolidated
Distribution System Plan Filing Requirements

First year of Forecast Period:

2021

								Histor	rical Period (p	previous plan1 & a	actual)									Forecas	st Period (p	olanned)	
CATEGORY		2015			2016		2017			2018		2019		2020			2021	2022	2023	2024	2025		
GAILGORI	Plan	Actual	Var	Plan	Actual	Var	Plan	Actual	Var	Plan	Actual	Var	Plan	Actual	Var	Plan	Actual <sup>2</sup>	Var	2021	2022	2023	2024	2025
	\$ 0	100	%	\$ 70	000	%	\$ '0	100	%	\$ '00	)	%	\$ 7	000	%	\$ 0	000	%			\$ '000		
System Access	8,595	6,236	-27.4%	3,740	3,207	-14.3%	3,150	1,793	-43.1%	3,435	3,438	0.1%	3,455	10,318	198.6%	5,790	1,637	-71.7%	5,911	5,016	4,662	4,767	4,772
System Renewal	5,943	7,233	21.7%	4,932	4,193	-15.0%	4,472	5,475	22.4%	4,761	3,779	-20.6%	4,851	6,524	34.5%	8,129	3,939	-51.5%	6,198	9,636	9,122	9,209	9,143
System Service	1,068	722	-32.4%	1,380	1,192	-13.6%	420	941	124.1%	10,455	8,514	-18.6%	15,763	11,621	-26.3%	2,508	1,146	-54.3%	1,109	799	1,383	886	995
General Plant	1,675	988	-41.0%	1,180	1,448	22.7%	755	874	15.7%	889	1,299	46.1%	510	704	38.1%	2,124	223	-89.5%	1,775	851	994	875	713
TOTAL EXPENDITURE	17,281	15,179	-12.2%	11,232	10,040	-10.6%	8,797	9,083	3.3%	19,540	17,030	-12.8%	24,579	29,168	18.7%	18,551	6,945	-62.6%	14,993	16,302	16,161	15,737	15,623
Capital Contributions	(4,911)	(3,324)	-32.3%	(1,455)	(843)	-42.1%	(1,075)	(1,207)	12.3%	(1,095)	(4,073)	271.9%	(1,105)	(5,931)	436.7%	(1,958)	(411)	-79.0%	(2,043)	(1,813)	(1,718)	(1,738)	(1,733)
Net Capital	12.370	44.055	-4.2%	9.777	9.197	-5.9%	7.722	7.876	2.0%	18.445	12.957	20.00/	23.474	22 227	4.00/	16,593	C F24	-60.6%	12.040	14,489	14,443	42,000	42.000
Expenditures	12,370	11,855	-4.2%	9,777	9,197	-5.9%	7,722	7,876	2.0%	18,445	12,957	-29.8%	23,474	23,237	-1.0%	10,593	6,534	-60.6%	12,949	14,489	14,443	13,999	13,890
System O&M	\$ 2,634	\$ 2,797	6.2%	\$ 2,860	\$ 3,017	5.5%	\$ 2,999	\$ 2,724	-9.2%	\$ 3,015	\$ 3,154	4.6%	\$ 2,878	\$ 3,015	4.8%	\$ 3,271	\$ 1,184	-63.8%	\$ 3,168	\$ 3,232	\$ 3,296	\$ 3,362	\$ 3,430

### Appendix C – OEB Appendix 2-BA 2021 Fixed Asset Continuity Schedule

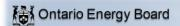
See below for an updated Appendix 2-BA revised to reflect this Settlement Proposal.

## Appendix 2-BA Fixed Asset Continuity Schedule <sup>1</sup>

Accounting Standard MIFRS
Year 20

				Со	st		Accumulated Depreciation				
CCA	OEB										
Class 2	Account 3	Description <sup>3</sup>	Opening Balance	Additions 4	Disposals 6	Closing Balance	Opening Balance	Additions	Disposals <sup>6</sup>	Closing Balance	Net Book Value
	1609	Capital Contributions Paid	4,136,705		0	4,136,705	(165,468)	(82,734)	0	(248,202)	3,888,502
12	1611	Computer Software (Formally known as Account 1925)	2,648,223	200,000	0	2,848,223	(2,055,793)	(232,891)	0	(2,288,684)	559,539
CEC	1612	Land Rights (Formally known as Account 1906)	0	0	0	0	0	0	0	0	0
N/A	1805	Land	293,875	0	0	293,875	0	0	0	0	293,875
47	1808	Buildings	6,036,005	100,000	0	6,136,005	(758,721)	(109,429)	0	(868,150)	5,267,855
13	1810	Leasehold Improvements	0	0	0	0	0	0	0	0	0
47	1815	Transformer Station Equipment >50 kV	0	0	0	0	0	0	0	0	0
47	1820	Distribution Station Equipment <50 kV	27,060,797	580,300	(125,000)	27,516,097	(10,015,834)	(612,491)	113,125	(10,515,200)	17,000,896
47	1825	Storage Battery Equipment	0	0	0	0	0	0	0	0	0
47	1830	Poles, Towers & Fixtures	53,540,749	2,709,830	(750,000)	55,500,579	(15,296,170)	(1,007,784)	678,750	(15,625,204)	39,875,375
47	1835	Overhead Conductors & Devices	27,168,452	2,274,548	(950,000)	28,492,999	(8,690,941)	(509, 195)	859,750	(8,340,386)	20,152,613
47	1840	Underground Conduit	0	0	0	0	0	0	0	0	0
47	1845	Underground Conductors & Devices	61,616,733	4,028,875	(750,000)	64,895,608	(19,536,715)	(1,327,104)	678,750	(20,185,069)	44,710,539
47	1850	Line Transformers	68,317,543	2,431,968	(100,000)	70,649,511	(34,278,130)	(1,220,213)	90,500	(35,407,843)	35,241,669
47	1855	Services (Overhead & Underground)	0	0	0	0	0	0	0	0	0
47	1860	Meters	13,973,650	303,300	(200,000)	14,076,950	(9,452,443)	(707,907)	181,000	(9,979,351)	4,097,600
47	1860	Meters (Smart Meters)	480,900	371,700	0	852,600	0	0	0	0	852,600
N/A	1905	Land	0	0	0	0	0	0	0	0	0
47	1908	Buildings & Fixtures	0		0	0	0	0	0	0	0
13	1910	Leasehold Improvements	1,377,705	100,000	0	1,477,705	(1,208,218)	(132,360)	0	(1,340,578)	137,127
8	1915	Office Furniture & Equipment (10 years)		0	0	0	, , , , ,	0	0	0	0
8	1915	Office Furniture & Equipment (5 years)	800,129	0	0	800,129	(712,419)	0	0	(712,419)	87,710
10	1920	Computer Equipment - Hardware	4,055,726	1,412,000	0	5,467,726	(3,018,494)	(576,275)	0	(3,594,769)	1,872,957
45	1920	Computer EquipHardware(Post Mar. 22/04)	0	0	0	0	0	0	0	0	0
50	1920	Computer EquipHardware(Post Mar. 19/07)	0	0	0	0	0	0	0	0	0
10	1930	Transportation Equipment	5,601,219	330,000	(50,000)	5,881,219	(3,613,931)	(409,194)	45,250	(3,977,875)	1,903,344
8	1935	Stores Equipment	90,767	0	0		(45,849)	(26,887)	0	(72,736)	18,030
8	1940	Tools, Shop & Garage Equipment	2,793,042	0	0	2,793,042	(2,761,166)	(73,011)	0	(2,834,177)	(41,135)
8	1945	Measurement & Testing Equipment	1,313,545	0	0	1,313,545	(817.347)	(42,872)	0	(860,219)	453,326
8	1950	Power Operated Equipment	1,010,040	0	0	1,010,040	011,041)	(42,012)	0	0	100,020
8	1955	Communications Equipment	861,287	150,000	0	1,011,287	(486,890)	(67,070)	0	(553,960)	457,327
8	1955	Communication Equipment (Smart Meters)	001,207	0	0	1,011,207	(400,000)	(01,010)	0	(000,000)	101,021
8	1960	Miscellaneous Equipment	242,998	0	0	242,998	(105,552)	0	0	(105,552)	137,445
U		Load Management Controls Customer	242,990	0	0	242,990	(100,002)	U	0	(100,002)	137,443
47	1970	Premises	107,035	0	0	107,035	(107,035)	0	0	(107,035)	0
47	1975	Load Management Controls Utility Premises	2,366,234	0	0	2,366,234	(1,665,404)	(169,674)	0	(1,835,078)	531,156
47	1980	System Supervisor Equipment	293,582	0	0	293,582	(293,582)	0	0	(293,582)	0
47	1985	Miscellaneous Fixed Assets	0	0	0	0	0	0	0	0	0
47	1990	Other Tangible Property	0	0	0	0	0	0	0	0	0
47	1995	Contributions & Grants	(49,648,616)		0	(49,648,616)	14,787,358	1,116,345	0	15,903,703	(33,744,913)
47	2440	Deferred Revenue <sup>5</sup>	(1,958,057)	(2,043,057)		(4,001,113)	21,756	66,213	0	87,969	(3,913,144)
	2005	Property Under Finance Lease <sup>7</sup>				0				0	0
		Sub-Total	233,570,228	12,949,464	(2,925,000)	243,594,693	(100,276,990)	(6,124,534)	2,647,125	(103,754,399)	139,840,294
		Less Socialized Renewable Energy Generation Investments (input as negative)				0				0	0
		Less Other Non Rate-Regulated Utility								0	
		Assets (input as negative)				0				0	0
		Total PP&E	233,570,228	12,949,464	(2,925,000)	243,594,693	(100,276,990)	(6,124,534)	2,647,125	(103,754,399)	139,840,294
			200,0.0,220	,0 .0, 707	(=,0=0,000)	0,00 .,000	(.55,2.5,550)	(5, .= .,004)	-,0,120	(.55,.5.,555)	.00,040,204

## Appendix D – Revenue Requirement Workform



## Revenue Requirement Workform (RRWF) for 2021 Filers



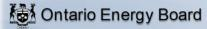
Version 1.00

Utility Name	Oshawa PUC Networks Inc.	
Service Territory		
Assigned EB Number	EB-2020-0048	
Name and Title	David Savage, Corporate Controller	
Phone Number	(905) 743 5219	
Email Address	dsavage@opuc.on.ca	
Test Year	2021	
Bridge Year	2020	
Last Rebasing Yea	2015	

The RRWF has been enhanced commencing with 2017 rate applications to provide estimated base distribution rates. The enhanced RRWF is not intended to replace a utility's formal rate generator model which should continue to be the source of the proposed rates as well as the final ones at the conclusion of the proceeding. The load forecasting addition made to this model is intended to be demonstrative only and does not replace the information filed in the utility's application. In an effort to minimize the incremental work required from utilities, the cost allocation and rate design additions to this model do in fact replace former appendices that were required to be filed as part of the cost of service (Chapter 2) filing requirements.

This Workbook Model is protected by copyright and is being made available to you solely for the purpose of filing your application. You may use and copy this model for that purpose, and provide a copy of this model to any person that is advising or assisting you in that regard. Except as indicated above, any copying, reproduction, publication, sale, adaptation, translation, modification, reverse engineering or other use or dissemination of this model without the express written consent of the Ontario Energy Board is prohibited. If you provide a copy of this model to a person that is advising or assisting you in preparing the application or reviewing your draft rate order, you must ensure that the person understands and agrees to the restrictions noted above.

While this model has been provided in Excel format and is required to be filed with the applications, the onus remains on the applicant to ensure the accuracy of the data and the results



1. Info 8. Rev\_Def\_Suff

2. Table of Contents 9. Rev\_Reqt

3. Data\_Input\_Sheet 10. Load Forecast

4. Rate\_Base 11. Cost Allocation

5. Utility Income 12. Residential Rate Design

6. Taxes\_PlLs 13. Rate Design and Revenue Reconciliation

7. Cost\_of\_Capital 14. Tracking Sheet

### Notes:

(1) Pale green cells represent inputs

(2) Pale green boxes at the bottom of each page are for additional notes

(3) Pale yellow cells represent drop-down lists

(4) Please note that this model uses MACROS. Before starting, please ensure that macros have been enabled.

(5) Completed versions of the Revenue Requirement Work Form are required to be filed in working Microsoft Excel format.

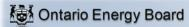


### Data Input (1)

		Initial Application	(2)	Adjustments	Settlement Agreement	(6)	Adjustments	Per Board Decision	
1	Rate Base								
	Gross Fixed Assets (average)	\$239,332,460		(\$750,000)	\$ 238,582,460			\$238,582,460	
	Accumulated Depreciation (average)	(\$102,028,819)	(5)	\$13,125	(\$102,015,694)			(\$102,015,694)	
	Allowance for Working Capital:								
	Controllable Expenses	\$14,294,020		(\$275,832)	\$ 14,018,188			\$14,018,188	
	Cost of Power Working Capital Rate (%)	\$121,274,382 7.50%	(9)	\$511,890 \$0	\$ 121,786,272 7.50%	(9)	\$0	\$121,786,272 7.50%	(9)
		1.0070		•	1,0070		•	1.00%	
2	Utility Income Operating Revenues:								
	Distribution Revenue at Current Rates	\$25,918,610		(\$6,297)	\$25,912,313		\$0	\$25,912,313	
	Distribution Revenue at Proposed Rates	\$27,350,082		(\$695,569)	\$26,654,513		\$0	\$26,654,513	
	Other Revenue:								
	Specific Service Charges	\$770,659		(\$2,982)	\$767,678		\$0	\$767,678	
	Late Payment Charges	\$257,473		\$0	\$257,473		\$0	\$257,473	
	Other Distribution Revenue	\$197,418		\$0	\$197,418		\$0	\$197,418	
	Other Income and Deductions	\$74,431		\$0	\$74,431		\$0	\$74,431	
	Total Revenue Offsets	\$1,299,981	(7)	(\$2,982)	\$1,296,999		\$0	\$1,296,999	
	Operating Expenses:								
	OM+A Expenses	\$14,107,550		(\$275,000)	\$ 13,832,550			\$13,832,550	
	Depreciation/Amortization	\$6,216,997		(\$26,250)	\$ 6,190,747			\$6,190,747	
	Property taxes	\$152,097		\$-	\$ 152,097			\$152,097	
	Other expenses	\$34,374		(\$832)	\$33,542			\$33,542	
3	Taxes/PILs								
	Taxable Income:		(2)	****					
	Adjustments required to arrive at taxable	(\$5,687,149)	(3)	\$303,828	(\$5,383,321)		\$0	(\$5,383,321)	
	income Utility Income Taxes and Rates:								
	Income taxes (not grossed up)	\$-		\$0	\$ -		\$0	\$-	
	Income taxes (grossed up)	\$ -		ΨΟ	\$ -		40	\$ -	
	Federal tax (%)	15.00%		\$0	15.00%		\$0	15.00%	
	Provincial tax (%)	11.50%		\$0	11.50%		\$0	11.50%	
	Income Tax Credits	\$-		\$0	0.00%		\$0	\$-	
4	Capitalization/Cost of Capital								
	Capital Structure:								
	Long-term debt Capitalization Ratio (%)	56.0%		\$0	56.0%		\$0	56.0%	
	Short-term debt Capitalization Ratio (%)	4.0%	(8)	\$0	4.0%	(8)	\$0	4.0%	(8)
	Common Equity Capitalization Ratio (%)	40.0%		\$0	40.0%		\$0	40.0%	
	Prefered Shares Capitalization Ratio (%)	0.0%		\$0	0.0%		\$0	0.0%	
		100.0%			100.0%			100.0%	
	Cost of Capital								
	Long-term debt Cost Rate (%)	3.57%		(\$0)	3.34%		\$0	3.34%	
	Short-term debt Cost Rate (%)	2.75%		(\$0)	1.75%		\$0	1.75%	
	Common Equity Cost Rate (%)	8.52%		(\$0)	8.34%		\$0	8.34%	
	Prefered Shares Cost Rate (%)	0.00%		\$0	0.00%		\$0	0.00%	

General Data inputs are required on Sheets 3. Data from Sheet 3 will automatically complete calculations on sheets 4 through 9 (Rate Base through Revenue Requirement). Sheets 4 through 9 do not require any inputs except for notes that the Applicant may wish to enter to support the results. Pale green cells are available on sheets 4 through 9 to enter both footnotes beside key cells and the related text for the notes at the bottom of each sheet.

- All inputs are in dollars (\$) except where inputs are individually identified as percentages (%)
- Data in column E is for Application as originally filed. For updated revenue requirement as a result of interrogatory responses, technical or settlement conferences, etc., use column M and Adjustments in column I
- Net of addbacks and deductions to arrive at taxable income.
- Average of Gross Fixed Assets at beginning and end of the Test Year
- Average of Accumulated Depreciation at the beginning and end of the Test Year. Enter as a negative amount.
- Select option from drop-down list by clicking on cell M12. This column allows for the application update reflecting the end of discovery or Argument-in-Chief. Also, the outcome of any Settlement Process can be reflected.
- Input total revenue offsets for deriving the base revenue requirement from the service revenue requirement
- 4.0% unless an Applicant has proposed or been approved for another amount.
- The default Working Capital Allowance factor is 7.5% (of Cost of Power plus controllable expenses), per the letter issued by the Board on June 3, 2015. Alternatively, a WCA factor based on lead-lag study, with supporting rationale could be provided.



### Rate Base and Working Capital

-		_			
Ra	te	в	а	s	E

	rate base					
No.	Particulars	Initial Application	Adjustments	Settlement Agreement	Adjustments	Per Board Decision
1	Gross Fixed Assets (average) (2)	\$239,332,460	(\$750,000)	\$238,582,460	\$ -	\$238,582,460
2	Accumulated Depreciation (average) (2)	(\$102,028,819)	\$13,125	(\$102,015,694)	\$ -	(\$102,015,694)
3	Net Fixed Assets (average) (2)	\$137,303,641	(\$736,875)	\$136,566,766	\$ -	\$136,566,766
4	Allowance for Working Capital (1)	\$10,167,630	\$17,704	\$10,185,335	\$-	\$10,185,335
5	Total Rate Base	\$147,471,271	(\$719,171)	\$146,752,101	\$ -	\$146,752,101

### (1) Allowance for Working Capital - Derivation

Controllable Expenses		\$14,294,020	(\$275,832)	\$14,018,188	\$ -	\$14,018,188
Cost of Power		\$121,274,382	\$511,890	\$121,786,272	\$ -	\$121,786,272
Working Capital Base		\$135,568,402	\$236,058	\$135,804,460	\$ -	\$135,804,460
Working Capital Rate %	(1)	7.50%	0.00%	7.50%	0.00%	7.50%
Working Capital Allowance		\$10,167,630	\$17,704	\$10,185,335	\$ -	\$10,185,335

### Notes

9

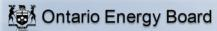
Some Applicants may have a unique rate as a result of a lead-lag study. The default rate for 2021 cost of service applications is 7.5%, per the letter issued by the Board on June 3, 2015.

Average of opening and closing balances for the year.



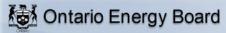
### **Utility Income**

Line No.	Particulars	Initial Application	Adjustments	Settlement Agreement	Adjustments	Per Board Decision
	Operating Revenues:					
1	Distribution Revenue (at Proposed Rates)	\$27,350,082	(\$695,569)	\$26,654,513	\$ -	\$26,654,513
2	Other Revenue	\$1,299,981	(\$2,982)	\$1,296,999	<u> </u>	\$1,296,999
3	Total Operating Revenues	\$28,650,062	(\$698,551)	\$27,951,511	\$-	\$27,951,511
	Operating Expenses:					
4	OM+A Expenses	\$14,107,550	(\$275,000)	\$13,832,550	S -	\$13,832,550
5	Depreciation/Amortization	\$6,216,997	(\$26,250)	\$6,190,747	\$ -	\$6,190,747
6	Property taxes	\$152,097	\$ -	\$152,097	S -	\$152,097
7	Capital taxes	\$ -	\$ -	S -	S -	\$ -
8	Other expense	\$34,374	(\$832)	\$33,542	<u> </u>	\$33,542
9	Subtotal (lines 4 to 8)	\$20,511,017	(\$302,082)	\$20,208,935	\$ -	\$20,208,935
10	Deemed Interest Expense	\$3,113,225	(\$266,298)	\$2,846,926	\$ -	\$2,846,926
11	Total Expenses (lines 9 to 10)	\$23,624,242	(\$568,380)	\$23,055,862	<u> </u>	\$23,055,862
12	Utility income before					
	income taxes	\$5,025,821	(\$130,171)	\$4,895,650	\$ -	\$4,895,650
13	Income taxes (grossed-up)	\$ -	\$ -	\$ -	<u> </u>	\$-
14	Utility net income	\$5,025,821	(\$130,171)	\$4,895,650	<u> </u>	\$4,895,650
Notes	Other Revenues / Revenues	nue Offsets				
(1)	Specific Service Charges	\$770,659	(\$2,982)	\$767,678	\$ -	\$767,678
	Late Payment Charges	\$257,473	\$ -	\$257,473	S -	\$257,473
	Other Distribution Revenue	\$197,418	\$ -	\$197,418	S -	\$197,418
	Other Income and Deductions	\$74,431	\$ -	\$74,431	<u> </u>	\$74,431
	Total Revenue Offsets	\$1,299,981	(\$2,982)	\$1,296,999	S -	\$1,296,999



### Taxes/PILs

Line No.	Particulars	Application	Settlement Agreement	Per Board Decision
	<b>Determination of Taxable Income</b>			
1	Utility net income before taxes	\$5,025,821	\$4,895,650	\$4,895,650
2	Adjustments required to arrive at taxable utility income	(\$5,687,149)	(\$5,383,321)	(\$5,383,321)
3	Taxable income	(\$661,328)	(\$487,671)	(\$487,671)
	Calculation of Utility income Taxes			
4	Income taxes	\$ -	\$ -	\$ -
6	Total taxes	<u> </u>	<u> </u>	<u> </u>
7	Gross-up of Income Taxes	\$-	<u> </u>	\$-
8	Grossed-up Income Taxes	<u> </u>	\$ -	\$ -
9	PILs / tax Allowance (Grossed-up Income taxes + Capital taxes)	<u> </u>	<u> </u>	<u> </u>
10	Other tax Credits	\$ -	\$ -	\$ -
	Tax Rates			
11 12 13	Federal tax (%) Provincial tax (%) Total tax rate (%)	15.00% 11.50% 26.50%	15.00% 11.50% 26.50%	15.00% 11.50% 26.50%



### Capitalization/Cost of Capital

Line No.	Particulars	Capitaliz	zation Ratio	Cost Rate	Return
		Initial A	Application		
		(%)	(\$)	(%)	(\$)
	Debt	, ,	.,,	, ,	***
1	Long-term Debt	56.00%	\$82,583,912	3.57%	\$2,951,006
2	Short-term Debt	4.00%	\$5,898,851	2.75%	\$162,218
3	Total Debt	60.00%	\$88,482,763	3.52%	\$3,113,225
	Equity				
4	Common Equity	40.00%	\$58,988,508	8.52%	\$5,025,821
5	Preferred Shares	0.00%	\$ -	0.00%	<u> </u>
6	Total Equity	40.00%	\$58,988,508	8.52%	\$5,025,821
7	Total	100.00%	\$147,471,271	5.52%	\$8,139,046
		C a ## a *** a **			
		Settlemen	nt Agreement		
		(%)	(\$)	(%)	(\$)
	Debt				
1	Long-term Debt	56.00%	\$82,181,176	3.34%	\$2,744,200
2	Short-term Debt	4.00%	\$5,870,084	1.75%	\$102,726
3	Total Debt	60.00%	\$88,051,260	3.23%	\$2,846,926
	Equity				
4	Common Equity	40.00%	\$58,700,840	8.34%	\$4,895,650
5	Preferred Shares	0.00%	\$ -	0.00%	\$ -
6	Total Equity	40.00%	\$58,700,840	8.34%	\$4,895,650
7	Total	100.00%	\$146,752,101	5.28%	\$7,742,576
		Per Roa	rd Decision		
		1 01 500	ru Dedision		
		(%)	(\$)	(%)	(\$)
_	Debt		*** .** .		
8	Long-term Debt	56.00%	\$82,181,176	3.34%	\$2,744,200
9	Short-term Debt	4.00%	\$5,870,084	1.75%	\$102,726
10	Total Debt	60.00%	\$88,051,260	3.23%	\$2,846,926
	Equity				
11	Common Equity	40.00%	\$58,700,840	8.34%	\$4,895,650
12	Preferred Shares	0.00%	\$ -	0.00%	<u> </u>
13	Total Equity	40.00%	\$58,700,840	8.34%	\$4,895,650
14	Total	100.00%	\$146,752,101	5.28%	\$7,742,576

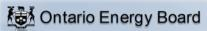


### Revenue Deficiency/Sufficiency

		Initial Appl	ication	Settlement A	greement	Per Board Decision			
Line No.	Particulars	At Current Approved Rates	At Proposed Rates	At Current Approved Rates	At Proposed Rates	At Current Approved Rates	At Proposed Rates		
1	Revenue Deficiency from Below		\$1,947,581		\$1,009,796		\$1,009,796		
2	Distribution Revenue	\$25,918,610	\$25,402,500	\$25,912,313	\$25,644,716	\$25,912,313	\$25,644,716		
3	Other Operating Revenue Offsets - net	\$1,299,981	\$1,299,981	\$1,296,999	\$1,296,999	\$1,296,999	\$1,296,999		
4	Total Revenue	\$27,218,590	\$28,650,062	\$27,209,311	\$27,951,511	\$27,209,311	\$27,951,511		
5	Operating Expenses	\$20,511,017	\$20,511,017	\$20,208,935	\$20,208,935	\$20,208,935	\$20,208,935		
6	Deemed Interest Expense	\$3,113,225	\$3,113,225	\$2,846,926	\$2,846,926	\$2,846,926	\$2,846,926		
8	Total Cost and Expenses	\$23,624,242	\$23,624,242	\$23,055,862	\$23,055,862	\$23,055,862	\$23,055,862		
9	Utility Income Before Income Taxes	\$3,594,349	\$5,025,821	\$4,153,450	\$4,895,650	\$4,153,450	\$4,895,650		
10	Tax Adjustments to Accounting Income per 2013 PILs model	(\$5,687,149)	(\$5,687,149)	(\$5,383,321)	(\$5,383,321)	(\$5,383,321)	(\$5,383,321)		
11	Taxable Income	(\$2,092,800)	(\$661,328)	(\$1,229,871)	(\$487,671)	(\$1,229,871)	(\$487,671)		
12	Income Tax Rate	26.50%	26.50%	26.50%	26.50%	26.50%	26.50%		
13	Income Tax on Taxable Income	\$ -	\$ -	\$ -	\$ -	\$-	\$ -		
14	Income Tax Credits	\$ -	S -	\$ -	\$ -	S -	S -		
15	Utility Net Income	\$3,594,349	\$5,025,821	\$4,153,450	\$4,895,650	\$4,153,450	\$4,895,650		
16	Utility Rate Base	\$147,471,271	\$147,471,271	\$146,752,101	\$146,752,101	\$146,752,101	\$146,752,101		
17	Deemed Equity Portion of Rate Base	\$58,988,508	\$58,988,508	\$58,700,840	\$58,700,840	\$58,700,840	\$58,700,840		
18	Income/(Equity Portion of Rate Base)	6.09%	8.52%	7.08%	8.34%	7.08%	8.34%		
19	Target Return - Equity on Rate Base	8,52%	8.52%	8.34%	8.34%	8.34%	8,34%		
20	Deficiency/Sufficiency in Return on Equity	-2.43%	0.00%	-1.26%	0.00%	-1.26%	0.00%		
21	Indicated Rate of Return	4.55%	5.52%	4.77%	5.28%	4.77%	5.28%		
22	Requested Rate of Return on	5.52%	5.52%	5.28%	5.28%	5.28%	5.28%		
23	Rate Base Deficiency/Sufficiency in Rate of Return	-0.97%	0.00%	-0.51%	0.00%	-0.51%	0.00%		
24	Target Return on Equity	\$5,025,821	\$5,025,821	\$4,895,650	\$4,895,650	\$4,895,650	\$4,895,650		
25 26	Revenue Deficiency/(Sufficiency)  Gross Revenue  Deficiency/(Sufficiency)	\$1,431,472 \$1,947,581 (1)	(\$0)	\$742,200 \$1,009,796 (1)	(\$0)	\$742,200 \$1,009,796 (1)	(\$0)		

### Notes:

(1) Revenue Deficiency/Sufficiency divided by (1 - Tax Rate)

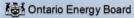


### Revenue Requirement

Line No.	Particulars	Application		Settlement Agreement	Pe	Per Board Decision			
1	OM&A Expenses	\$14,107,550		\$13,832,550		\$13,832,550			
2	Amortization/Depreciation	\$6,216,997		\$6,190,747		\$6,190,747			
3	Property Taxes	\$152,097		\$152,097		\$152,097			
5	Income Taxes (Grossed up)	\$ -		\$ -		\$ -			
6	Other Expenses	\$34,374		\$33,542		\$33,542			
7	Return			,		,			
	Deemed Interest Expense	\$3,113,225		\$2,846,926		\$2,846,926			
	Return on Deemed Equity	\$5,025,821		\$4,895,650	_	\$4,895,650			
8	Service Revenue Requirement								
	(before Revenues)	\$28,650,063		\$27,951,512	_	\$27,951,512			
9	Revenue Offsets	\$1,299,981		\$1,296,999		\$1,296,999			
10	Base Revenue Requirement	\$27,350,082		\$26,654,513		\$26,654,513			
	(excluding Tranformer Owership Allowance credit adjustment)				_				
11	Distribution revenue	\$27,350,082		\$26,654,513		\$26,654,513			
12	Other revenue	\$1,299,981		\$1,296,999	_	\$1,296,999			
13	Total revenue	\$28,650,062		\$27,951,511		\$27,951,511			
14	Difference (Total Revenue Less Distribution Revenue								
	Requirement before Revenues)	(\$0)	(1)	(\$0)	(1)	(\$0)	(1)		

### Summary Table of Revenue Requirement and Revenue Deficiency/Sufficiency

Application	Settlement Agreement	Δ% (2)	Per Board Decision	Δ% (2)
\$28,650,063	\$27,951,512	(\$0)	\$27,951,512	(\$1)
\$1,947,581	\$1,009,796	(\$0)	\$1,009,796	(\$1)
#07.0F0.000	#00.0F4.F40	(00)	000 054 540	(0.4)
\$27,350,082	\$26,654,513	(\$0)	\$26,654,513	(\$1)
	\$28,650,063	\$28,650,063 \$27,951,512 \$1,947,581 \$1,009,796	\$28,650,063 \$27,951,512 <b>(\$0)</b> \$1,947,581 \$1,009,796 <b>(\$0)</b>	\$28,650,063 \$27,951,512 <b>(\$0)</b> \$27,951,512 \$1,947,581 \$1,009,796 <b>(\$0)</b> \$1,009,796



### Load Forecast Summary

This spreadsheet provides a summary of the customer and load forecast on which the test year revenue requirement is derived. The amounts serve as the denominators for deriving the rates to recover the test year revenue requirement for purposes of this RRWF.

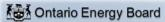
The information to be input is inclusive of any adjustments to KWh and kW to reflect the impacts of CDM programs up to and including CDM programs planned to be executed in the test year. i.e., the load forecast adjustments determined in Appendix 24 should be incorporated into the entries. The inputs should correspond with the summary of the Load Forecast for the Test Year in Appendix 24B and in Exhibit 3 of the application.

Appendix 2-IB is still required to be filled out, as it also provides a year-over-year variance analysis of demand growth andf trends from historical actuals to the Bridge and Test Year forecasts.

	Stage in Process:	Sel	tlement Agreement	,						
	Customer Class	In	itial Application		Settle	ment Agreement		Per	Board Decision	
	input the name of each customer class,	Customer / Connections Test Year average or mid-year	kWh Annual	kW/kVA (1) Annual	Customer / Connections Test Year average or mid-year	kWh Annual	kW/kVA <sup>(1)</sup> Annual	Customer / Connections Test Year average or mid-year	kWh Annual	kW/kVA (1) Annual
1 2 3 4 5 6 7 8 9 10 11 12 13 14 15 16 17 18 19 20	Residential GS < 50 kW GS 50 to 999 kW (11 & I4) GS 1,000 to 4,999 kW (I2) Large Use (I3) Street Lighting Sentinel Lights USL	56,190 4,269 535 13 1 14,391 22 273	496, 495, 068 128, 706, 195 328, 038, 469 76, 465, 711 38, 878, 939 4, 555, 628 24, 360 2, 506, 367	825,711 182,480 86,319 12,698 81	56,190 4,269 535 13 1 14,391 22 273	496,495,068 128,706,195 328,035,469 76,465,711 38,878,939 4,555,628 24,360 2,506,367	825,711 182,480 86,319 12,504 81			
	Total		1,075,667,737	1,107,288		*********	1,107,094			

### Notes:

<sup>(1)</sup> Input kW or kVA for those customer classes for which billing is based on demand (kW or kVA) versus energy consumption (kWh)



### Cost Allocation and Rate Design

This spreadsheet replaces Appendix 2-P and provides a summary of the results from the Cost Allocation spreadsheet, and is used in the determination of the class revenue

Settlement Agreement Stage in Application Process:

Name of Customer Class (3) From Sheet 10. Load Forecast	 Allocated from vious Study <sup>(1)</sup>	%	 Revenue equirement (1)	%
1 Residential	\$ 17,508,798	65.27%	\$ 18,746,577	67.07%
GS < 50 kW	\$ 2,833,131	10.56%	\$ 3,049,686	10.91%
GS 50 to 999 kW (I1 & I4)	\$ 4,391,044	16.37%	\$ 4,783,605	17.11%
GS 1,000 to 4,999 kW (I2)	\$ 561,412	2.09%	\$ 549,408	1.97%
Large Use (I3)	\$ 255,893	0.95%	\$ 263,648	0.94%
Street Lighting	\$ 1,199,029	4.47%	\$ 480,662	1.72%
Sentinel Lights	\$ 2,017	0.01%	\$ 1,952	0.01%
USL	\$ 75,309	0.28%	\$ 75,973	0.27%
1				
3				
;				
:				
1				
		(0.133%)		(3,18)3%
Total	\$ 26,826,633	100.00%	\$ 27,951,512	100.00%
		Service Revenue Requirement (from Sheet 9)	\$ 27,951,511.65	

- (1) Class Allocated Revenue Requirement, from Sheet O-1, Revenue to Cost || RR, row 40, from the Cost Allocation Study in this application. This excludes costs in deferral and variance accounts. For Embedded Distributors, Account 4750 - Low Voltage (LV) Costs are also excluded.
- Host Distributors Provide information on any embedded distributor(s) as a separate class, if applicable. If embedded distributors are billed in a General Service class, include the allocated costs and revenues of the embedded distributor(s) in the applicable class, and also complete Appendix 2-Q.
- Customer Classes If these differ from those in place in the previous cost allocation study, modify the customer classes to match the proposal in the current application as closely as possible.

### Calculated Class Revenues

Name of Customer Class		Load Forecast (LF) X current approved rates		LF X current approved rates X (1+d)		LF X Proposed Rates		cellaneous Revenues
		(7B)		(7C)		(7D)		(7E)
Residential	\$	16,634,415	\$	17,110,872	\$	17,376,069	\$	929,156
GS < 50 kW	\$	3,168,984	\$	3,259,753	\$	3,259,753	\$	123,527
GS 50 to 999 kW (I1 & I4)	\$	4,454,629	\$	4,582,222	\$	4,582,221	\$	156,056
GS 1,000 to 4,999 kW (I2)	\$	555,750	\$	571,669	\$	571,669	\$	23,382
Large Use (I3)	\$	259,438	\$	266,869	\$	266,869	\$	9,487
Street Lighting	\$	770,799	\$	792,875	\$	524,621	\$	52,173
Sentinel Lights	\$	2,216	\$	2,279	\$	2,218	\$	125
USL	\$	66,082	\$	67,974	\$	71,093	\$	3,092
Total	s	25,912,313	s	26,654,512	s	26,654,512	s	1,296,999

- (4) In columns 7B to 7D, LF means Load Forecast of Annual Billing Quantities (i.e., customers or connections, as applicable X12 months, and kWh, kW or kVA as applicable. Revenue quantities should be net of the Transformer Ownership Allowance for applicable customer classes. Exclude revenues from rate adders and rate riders.
- Columns 7C and 7D Column Total should equal the Base Revenue Requirement for each.

  Column 7C The OEB-issued cost allocation model calculates "1+d" on worksheet O-1, cell C22. "d" is defined as Revenue Deficiency/Revenue at Current Rates.
- (7) Column 7E If using the OEB-issued cost allocation model, enter Miscellaneous Revenues as it appears on worksheet O-1, row 19,

### C) Rebalancing Revenue-to-Cost Ratios

Name of Customer Class	Previously Approved Ratios	Status Quo Ratios	Proposed Ratios	Policy Range
	Most Recent Year: 2019	(7C + 7E) / (7A)	(7D + 7E) / (7A)	
	%	%	%	%
Residential	96.57%	96.23%	97.65%	85 - 115
GS < 50 kW	119.63%	110.94%	110.94%	80 - 120
GS 50 to 999 kW (I1 & I4)	108.29%	99.05%	99.05%	80 - 120
GS 1,000 to 4,999 kW (I2)	101.81%	108.31%	108.31%	80 - 120
Large Use (I3)	105.36%	104.82%	104.82%	85 - 115
Street Lighting	71.59%	175.81%	120.00%	80 - 120
Sentinel Lights	110.37%	123.15%	120.00%	80 - 120
USL	95.57%	93.54%	97.65%	80 - 120
)				

- (8) Previously Approved Revenue-to-Cost (R/C) Ratios For most applicants, the most recent year would be the third year (at the latest) of the Price Cap IR period. For example, if the applicant, rebased in 2012 with further adjustments to move within the range over two years, the Most Recent Year would be 2015. However, the ratios in 2015 would be equal to those after the adjustment in 2014.
- (9) Status Quo Ratios The OEB-issued cost allocation model provides the Status Quo Ratios on Worksheet O-1. The Status Quo means "Before Rebalancing".
- (10) Ratios shown in red are outside of the allowed range. Applies to both Tables C and D.

### (D) Proposed Revenue-to-Cost Ratios (11)

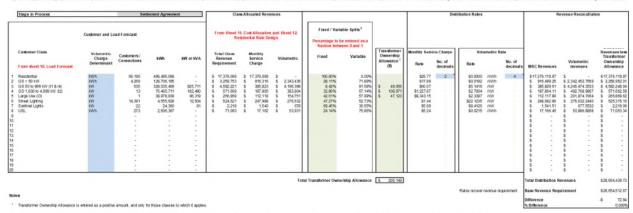
Name of Customer Class	Propose	Policy Range		
	Test Year	Price Cap IR F	Period	
	2021	2022	2023	
1 Residential	97.65%	97.65%	97.65%	85 - 115
2 GS < 50 kW	110.94%	110.94%	110.94%	80 - 120
3 GS 50 to 999 kW (I1 & I4)	99.05%	99.05%	99.05%	80 - 120
4 GS 1,000 to 4,999 kW (I2)	108.31%	108.31%	108.31%	80 - 120
5 Large Use (I3)	104.82%	104.82%	104.82%	85 - 115
6 Street Lighting	120.00%	120.00%	120.00%	80 - 120
7 Sentinel Lights	120.00%	120.00%	120.00%	80 - 120
8 USL 9	97.65%	97.65%	97.65%	80 - 120
o o				
1 2				
3				
4				
5				
6				
7				
8				
9				
0				

(11) The applicant should complete Table D if it is applying for approval of a revenue-to-cost ratio in 2021 that is outside of the OEB's policy range for any customer class. Table D will show that the distributor is likely to enter into the 2022 and 2023 Price Cap IR models, as necessary. For 2022 and 2023, enter the planned revenue-to-cost ratios that will be "Change" or "No Change" in 2019 (in the current Revenue/Cost Ratio Adjustment Workform, Worksheet C1.1 'Decision - Cost Revenue Adjustment, column d), and enter TBD for class(es) that will be entered as 'Rebalance'.



### Rate Design and Revenue Reconciliation

This sheer replaces Appendix 2V, and provides a implified model for calculating the standard monthly and outside classed collars and fined-valuate sign resulting from the cost allocation study, and sub-design and as proposed by the applicant. However, the Review of the relating precision model that an applicant distribution many and in supplication distribution and result in the provision of the application. The review registered is a personal to a summary information into an overall result and or the provision day distribution that an overall result in the provision of the provision of the provision of the provision of the provision from the provision of the p



The Fixed Variable split, to each customer class, drives the Trial generator portion of this sheet af the RRVIN'. Only the "See" displays a the sum of the "See" displays a the sum of the "See" and "variable" portions must sum to 100%. For a detributor that may set the Monthly Device Charge, the "Fixed" salicion is entered, as the sum of the "See" and "variable" portions must sum to 100%. For a detributor that may set the Monthly Device Charge, the "Fixed" salicion is entered, as the sum of the "See" and "variable" portions must sum to 100%. For a detributor that may set the Monthly Device Charge, the "Fixed" salicion is entered, as the sum of the "See" and "variable" portions must sum to 100%. For a detributor that may set the Monthly Device Charge, the "Fixed See" and "variable" portions must sum to 100%. For a detributor that may set the Monthly Device Charge, the "Fixed See" and "variable" portions must sum to 100%. For a detributor that may set the Monthly Device Charge, the "Fixed See" and "variable" portions must sum to 100%. For a detributor that may set the Monthly Device Charge, the "Fixed See" and "variable" portions must sum to 100%. For a detributor that may set the Monthly Device Charge, the "Fixed See" and "variable" portions must sum to 100%. For a detributor that may set the Monthly Device Charge, the "Fixed See" and "variable" portions must sum to 100%. For a detributor that may set the Monthly Device Charge, the "Fixed See" and "variable" portions must sum to 100%. For a detributor that may set the Monthly Device Charge Charge

### Ontario Energy Board

## Revenue Requirement Workform (RRWF) for 2021 Filers

### Tracking Form

The first row shown, labelled "Ungmail appreaation", summarizes key statistics based on the data injusts into the cover in After the original application firing, the application firing, the application firing, the application firing the application firing the application firing the application firing first application firing first and any updates provided by the application firing the processing of the application. First and any updates provided by the application firing the processing of the application firing first and any updates provided by the application first provided by

Please ensure a Reference (Column B) and/or item Description (Column C) is entered. Please note that unused rows will automatically be hidden and the PRINT.

19 Short reference to evidence material (interpolatory response, undertaking, exhibit number, Board Decision, Code, Guideline, Report of the Board, etc.)

(iii Short description of change, issue, etc.

### Summary of Proposed Changes

		Cost of Capital		Rate Base	and Capital Exp	enditures	Operating Expenses			Revenue Requirement			
Reference 1%	item / Description <sup>(4)</sup>	Regulated Return on Capital	Regulated Rate of Return	Rate Base	Working Capital	Working Capital Allowance (\$)	Amortization / Depreciation	Taxes/PiLs	OMBA	Service Revenue Requirement	Other Revenues		Grossed u Revenue Deficiency Sufficience
	Original Application	\$6,139,046	5.52%	\$147,471,271	\$135,568,402	\$10,167,630	\$6,216,997	50	\$14,107,550	\$28,650,063	\$1,299,981	\$27,350,082	\$1,947,5
/pdates for IRRs Nov 2020	Update Rates of Return & 2020 Estimated Actual loan rate of 2.1%	\$7,837,347	5,31%	\$147,472,293	\$135,582,030	\$10,168,652	\$6,216,997	50	\$14,107,550	\$20,348,364	\$1,299,981	\$27,048,383	\$1,336,8
	Charge	\$(301,609)	-0.20%	\$1,022	\$13,528	\$1,022	50	50	30	5(301,699)	\$0	\$(301,600)	B(611,0
Settlement Proposal	Reduce 2021 Capital expenditures by \$1.5m Change	\$7,799,196 \$(39,161)	5,31% 0,00%	\$146,735,418 5(736,875)	\$135,592,030 \$0	\$10,168,652 \$0	\$6,190,747 \$(76,250)	\$0 \$0	\$14,107,550 \$0	\$29,282,953 \$(65,411)	\$1,299,981	\$26,982,972 \$(66,411)	\$1,259,6 \$(76,9
Settlement Proposal	Adjust Pole Attachment 2021 rate per IR Clarification Question VECC 59	\$7,798,188	6,31%	\$146,735,418	\$135,582,030	\$10,168,652	\$6,190,747	50	\$14,107,550	\$28,282,063	\$1,296,999	\$26,965,954	81,283,1
	Change	\$0	0.00%	\$0	\$0	50	\$0	\$0	30	\$0	\$(2,982)	\$2,982	\$3,
Settlement Proposal	Reduce OM MA by \$275k Change	\$7,797,090 \$(1,096)	5,31% 0,00%	\$146,714,792 \$(20,625)	\$135,307,030 \$(275,000)	\$10,148,027 \$(20,625)	\$6,190,747 \$0	\$0 \$0	\$13,832,550 \$(275,000)	\$29,000,957 \$(276,096)	\$1,296,999 \$0	\$26,709,858 \$(276,096)	\$938,2 5(324,8
Settlement Proposal	Adjust Cost of Debt per Settlement Proposal (3 65% existing \$60m, 2 227% new 2020/2021 debt, and 2 86% in Unfunded portion). Weighted Cost of Debt = 3 34%.	\$7,740,710	5.29%	\$146,714,793	\$135,307,030	\$10,146,027	\$6,190,747	50	\$13,832,550	\$27,950,477	\$1,296,999	\$26,653,478	\$871,9
	Charge	\$(56,380)	-0,04%	\$0	\$0	50	50	50	\$0	\$(56,300)	50	\$(56,380)	\$(66,3
Settlement Proposal	Update for 2021 Uniform Transmission Rates Change	\$7,746,096 \$6,386	5:29% 0:00%	\$146,022,480 \$107,667	\$136,742,591 \$1,435,561	\$10,255,694 \$107,667	\$6,190,747 \$0	\$0 \$0	\$13,832,550	\$27,955,863 \$5,386	\$1,296,999	\$26,656,864 \$5,386	\$879,2 \$6,3
Settlement Proposal	Adjust Cost of Power calculation to remove wholesale market particiant customers (IR: Clarification Question VECC 65, part to)	\$7,745,504	5,28%	\$146,810,629	\$136,584,843	\$10,245,863	\$6,190,747	50	\$13,832,550	\$27,955,271	\$1,296,999	\$26,658,272	\$877,5
	Charge	\$(502)	0.00%	8(11,831)	\$(157,748)	\$(11,831)	50	50	50	5(592)	30	\$(502)	5/5
Settlement Proposal	Cost of Power calculation updated with 2021 forecast commodity prices and 2021 OER rate of 21:2%	\$7,742,576	5,28%	\$146,752,101	\$135,804,460	\$10,185,335	\$6,190,747	50	\$13,832,550	\$27,951,512	\$1,296,999	\$26,654,513	\$1,009,7
	Change	\$(2,928)	0.00%	\$(50,529)	\$(700,303)	\$(56,629)	\$0	\$0	\$0	\$(3,750)	\$0	\$(3,759)	\$132.1

### Appendix E – Bill Impacts

See below for updated bill impacts to OPUCN customers reflecting this Settlement Proposal.

Customer Class:	RESIDENTIAL	SERVICE CLASSIFICATION	
RPP / Non-RPP:	RPP		·
Consumption	750	kWh	
Demand	-	kW	
Current Loss Factor	1.0486		
Proposed/Approved Loss Factor	1.0432		

		Current Ol	B-Approve	d				Proposed	1			lm	pact
		Rate	Volume		Charge		Rate	Volume		Charge			
		(\$)			(\$)		(\$)			(\$)	\$	Change	% Change
Monthly Service Charge	\$	24.67	1	\$	24.67	\$	25.77	1	\$	25.77	\$	1.10	4.46
Distribution Volumetric Rate	\$	-	750	\$	-	\$	-	750	\$	-	\$	-	
Fixed Rate Riders	\$	-	1	\$	-	\$	0.14	1	\$	0.14	\$	0.14	
Volumetric Rate Riders	\$	0.0005	750	\$	0.38	\$	0.0002	750	\$	0.15	\$	(0.23)	-60.00
Sub-Total A (excluding pass through)				\$	25.05				\$	26.06	\$	1.02	4.059
Line Losses on Cost of Power	\$	0.1072	36	\$	3.91	\$	0.1072	32	\$	3.47	\$	(0.43)	-11.11
Total Deferral/Variance Account Rate			750	_		١.		750	_		_		
Riders	\$	-	750	\$	-	\$	-	750	\$	-	\$	-	
CBR Class B Rate Riders	\$	-	750	\$	-	\$	-	750	\$	-	\$	-	
GA Rate Riders	\$	-	750	\$	-	\$	-	750	\$	-	\$	-	
Low Voltage Service Charge	\$	-	750	\$	-			750	\$	-	\$	-	
Smart Meter Entity Charge (if applicable)		0.57		s	0.57	\$	0.57		s	0.57	s	_	0.00
	*	0.57	1	э	0.57	Þ	0.57	1	Þ	0.57	Э	-	0.00
Additional Fixed Rate Riders	\$	-	1	\$	-	\$	-	1	\$	-	\$	-	
Additional Volumetric Rate Riders			750	\$	-	\$	-	750	\$	-	\$	-	
Sub-Total B - Distribution (includes				s	29.52				s	30.10	s	0.58	1.979
Sub-Total A)				*					9				
RTSR - Network	\$	0.0073	786	\$	5.74	\$	0.0089	782	\$	6.96	\$	1.22	21.29
RTSR - Connection and/or Line and	s	0.0066	786	s	5.19	\$	0.0067	782	s	5.24	\$	0.05	0.99
Transformation Connection	4	0.0000	700	Ψ	5.15	Ÿ	0.0007	702	•	3.24	Ψ	0.00	0.33
Sub-Total C - Delivery (including Sub-				s	40.45				s	42.31	s	1.85	4.599
Total B)				۳	40.40				•	42.01	Ψ	1.00	4.00
Wholesale Market Service Charge	s	0.0034	786	s	2.67	\$	0.0034	782	s	2.66	\$	(0.01)	-0.519
(WMSC)	*	0.0054	700	Ψ	2.07	Ψ	0.0004	702	*	2.00	Ψ	(0.01)	0.51
Rural and Remote Rate Protection	s	0.0005	786	s	0.39	\$	0.0005	782	s	0.39	\$	(0.00)	-0.519
(RRRP)	*		700	Ψ		Ψ		702	*		Ψ	(0.00)	
Standard Supply Service Charge	\$	0.25	1	\$	0.25	\$	0.25	1	\$	0.25	\$	-	0.00
TOU - Off Peak	\$	0.0850	488	\$	41.44	\$	0.0850	488	\$	41.44	\$	-	0.00
TOU - Mid Peak	\$	0.1190	128	\$	15.17	\$	0.1190	128	\$	15.17	\$	-	0.00
TOU - On Peak	\$	0.1760	135	\$	23.76	\$	0.1760	135	\$	23.76	\$	-	0.00
Total Bill on TOU (before Taxes)				\$	124.14				\$	125.98		1.84	1.489
HST		13%		\$	16.14	1	13%		\$	16.38		0.24	1.489
Ontario Electricity Rebate		21.2%		\$	(26.32)		21.2%		\$	(26.71)		(0.39)	
Total Bill on TOU				\$	113.96				\$	115.65	\$	1.69	1.48

Customer Class: GENEI RPP / Non-RPP: RPP 2,000 kWh - kW Consumption Demand Current Loss Factor
Proposed/Approved Loss Factor 1.0486

		Current Of	B-Approve	d				Proposed				Im	pact
	Rate		Volume		Charge		Rate	Volume		Charge			
	(\$)				(\$)		(\$)			(\$)		Change	% Change
Monthly Service Charge	\$	17.39	1	\$	17.39	\$	17.89	1	\$	17.89	\$	0.50	2.88%
Distribution Volumetric Rate	\$	0.0177	2000	\$	35.40	\$	0.0182	2000	\$	36.40	\$	1.00	2.82%
Fixed Rate Riders	\$	-	1	\$	-	\$	-	1	\$	-	\$	-	
Volumetric Rate Riders	\$	0.0003	2000	\$	0.60	\$	0.0003	2000	\$	0.60	\$	-	0.00%
Sub-Total A (excluding pass through)				\$	53.39				\$	54.89	\$	1.50	2.81%
Line Losses on Cost of Power	\$	0.1072	97	\$	10.42	\$	0.1072	86	\$	9.26	\$	(1.16)	-11.11%
Total Deferral/Variance Account Rate		_	2.000	\$	_	s		2,000	s	_	\$		
Riders	*	-	2,000	φ	-	ð	-	2,000	Þ	-	Φ	-	
CBR Class B Rate Riders	\$	-	2,000	\$	-	\$	-	2,000	\$	-	\$	-	
GA Rate Riders	\$	-	2,000	\$	-	\$	-	2,000	\$	-	\$	-	
Low Voltage Service Charge	\$	-	2,000	\$	-			2,000	\$	-	\$	-	
Smart Meter Entity Charge (if applicable)				\$	0.57						\$	_	0.00%
	\$	0.57	1	Э	0.57	\$	0.57	1	\$	0.57	Ф	-	0.00%
Additional Fixed Rate Riders	\$	-	1	\$	-	\$	-	1	\$	-	\$	-	
Additional Volumetric Rate Riders			2,000	\$	-	\$	-	2,000	\$	-	\$	-	
Sub-Total B - Distribution (includes				•	64.38				•	64.72	•	0.34	0.53%
Sub-Total A)				\$	64.38				\$	64.72	\$	0.34	0.53%
RTSR - Network	\$	0.0068	2,097	\$	14.26	\$	0.0083	2,086	\$	17.32	\$	3.06	21.43%
RTSR - Connection and/or Line and	s	0.0061	2,097	\$	12.79		0.0062	2,086	s	12.94	\$	0.14	1.12%
Transformation Connection	*	0.0061	2,097	φ	12.79	ð	0.0062	2,000	Þ	12.94	Φ	0.14	1.1270
Sub-Total C - Delivery (including Sub-				\$	91.43				\$	94.97	\$	3.54	3.87%
Total B)				Þ	91.43				Þ	94.97	Þ	3.34	3.0176
Wholesale Market Service Charge	s	0.0034	2,097	\$	7.13		0.0034	2,086	s	7.09	6	(0.04)	-0.51%
(WMSC)	*	0.0034	2,037	Ψ	7.13	9	0.0034	2,000	Ψ	7.05	Ψ	(0.04)	-0.5176
Rural and Remote Rate Protection		0.0005	2,097	\$	1.05		0.0005	2,086		1.04	œ	(0.01)	-0.51%
(RRRP)	*	0.0005	2,037	Ψ	1.03	ð	0.0005	2,000	Þ	1.04	Ψ	(0.01)	
Standard Supply Service Charge	\$	0.25	1	\$	0.25	\$	0.25	1	\$	0.25	\$	-	0.00%
TOU - Off Peak	\$	0.0850	1,300	\$	110.50	\$	0.0850	1,300	\$	110.50	\$	-	0.00%
TOU - Mid Peak	\$	0.1190	340	\$	40.46	\$	0.1190	340	\$	40.46	\$	-	0.00%
TOU - On Peak	\$	0.1760	360	\$	63.36	\$	0.1760	360	\$	63.36	\$	-	0.00%
Total Bill on TOU (before Taxes)				\$	314.18				\$	317.68	\$	3.50	1.11%
HST		13%		\$	40.84	l	13%		\$	41.30	\$	0.45	1.11%
Ontario Electricity Rebate		21.2%		\$	(66.61)	l	21.2%		\$	(67.35)	\$	(0.74)	
Total Bill on TOU				\$	288.42				\$	291.63	\$	3.21	1.11%
	•												

Customer Class: GENERAL SERVICE 3
RPP / Non-RPP: Mon-RPP (Other)

Consumption 54,052 kWh

Demand 137 kW

current Loss Factor 1.0486

Demand Current Loss Factor Proposed/Approved Loss Factor

		Current OF	B-Approve	d			Proposed		Im	pact
	Rate (\$)		Volume	Charge (\$)		Rate (\$)	Volume	Charge (\$)	\$ Change	% Change
Monthly Service Charge	\$	58.43	1	\$ 58.4	3 \$	60.07	1	\$ 60.07	\$ 1.64	2.819
Distribution Volumetric Rate	\$	4.9998	137	\$ 684.9	7 \$	5.1416	137	\$ 704.40	\$ 19.43	2.849
Fixed Rate Riders	\$	-	1	\$ -	\$	-	1	\$ -	\$ -	
/olumetric Rate Riders	\$	(0.1287)	137	\$ (17.6	3) \$	(0.1569)	137	\$ (21.50)	\$ (3.86)	21.919
Sub-Total A (excluding pass through)				\$ 725.7	7			\$ 742.97	\$ 17.20	2.37
ine Losses on Cost of Power	\$	-	-	\$ -	\$	-	1	\$ -	\$ -	
Total Deferral/Variance Account Rate		_	137	s -	s	_	137	s -	s -	
Riders	*		-	Ψ	1	_		•	Ψ	
CBR Class B Rate Riders	\$	-	137	\$ -	\$		137	\$ -	\$ -	
GA Rate Riders	\$	-			\$	-	54,052	\$ -	\$ -	
Low Voltage Service Charge	\$	-	137	\$ -			137	\$ -	\$ -	
Smart Meter Entity Charge (if applicable)	\$	-	1	\$ -	\$	-	1	\$ -	\$ -	
Additional Fixed Rate Riders	s	-	1	\$ -	s	_	1	s -	\$ -	
Additional Volumetric Rate Riders	l ·		137	\$ -	s	-	137	\$ -	\$ -	
Sub-Total B - Distribution (includes Sub-Total A)				\$ 725.7	7			\$ 742.97	\$ 17.20	2.37
RTSR - Network	s	2,4777	137	\$ 339.4	4 \$	3.0281	137	\$ 414.85	\$ 75.40	22.219
RTSR - Connection and/or Line and	·				- 1 '			· ·	l '	
Transformation Connection	\$	2.1429	137	\$ 293.5	8   \$	2.1685	137	\$ 297.08	\$ 3.51	1.199
Sub-Total C - Delivery (including Sub-				\$ 1,358.7	_			\$ 1,454.91	\$ 96.12	7.07
Total B)				\$ 1,358.7	"			\$ 1,454.91	\$ 90.12	7.07
Wholesale Market Service Charge	s	0.0034	56,679	\$ 192.7	1 S	0.0034	56,387	\$ 191.72	\$ (0.99)	-0.519
WMSC)	*		00,010		1			•	(0.00)	
Rural and Remote Rate Protection RRRP)	\$	0.0005	56,679	\$ 28.3	4 \$	0.0005	56,387	\$ 28.19	\$ (0.15)	-0.519
Standard Supply Service Charge		0.05	4	\$ 0.2	5 8	0.05	4		•	0.009
Average IESO Wholesale Market Price	\$	0.25	56,679	\$ 6,240.3			50.007	\$ 0.25 \$ 6,208.21		-0.519
Average IESO Wholesale Market Price	\$	0.1101	56,679	\$ 6,240.3	5	0.1101	56,387	\$ 6,208.21	\$ (32.14)	-0.517
atal Bill an Assaura IEGO Whalanala Maria Co	1			£ 7.000 f	4			¢ 7,000.00	6 60.01	
otal Bill on Average IESO Wholesale Market Price		13%		\$ 7,820.4 \$ 1,016.6		13%		\$ 7,883.28 \$ 1,024.83		<b>0.80</b> 0.80
				\$ 1,016.6	0	13% 21.2%			φ 8.17	0.80
Ontario Electricity Rebate		21.2%		*		21.2%		\$ - \$ 8.908.11	\$ 71.01	0.00
Total Bill on Average IESO Wholesale Market Price				\$ 8,837.1	٠			\$ 8,908.11	\$ 71.01	0.80

Customer Class: | GENERAL SERVICE 1,000 TO 4,999 KW SERVICE CLASSIFICATION | RPP / Non-RPP: | Non-RPP (Other) | 601,593 | kWh | Demand | 1,329 | kW | Current Loss Factor | 1.0486 | Proposed/Approved Loss Factor | 1.0432 |

		Current Ol	B-Approve	d			Proposed		Ir	npact
	Rate		Volume	Charge		Rate	Volume	Charge		
	(\$)			(\$)		(\$)		(\$)	\$ Change	% Change
Monthly Service Charge	\$	1,227.87	1	\$ 1,227.87		1,227.87	1			0.00%
Distribution Volumetric Rate	\$	2.6132	1329	\$ 3,472.94	\$	2.7004	1329	\$ 3,588.83		3.34%
Fixed Rate Riders	\$	-	1	\$ -	\$	-	1	\$ -	\$ -	
Volumetric Rate Riders	\$	0.2944	1329		\$	0.1669	1329		\$ (169.45	-43.31%
Sub-Total A (excluding pass through)				\$ 5,092.07				\$ 5,038.51	\$ (53.56)	-1.05%
Line Losses on Cost of Power	\$	-	-	\$ -	\$	-	-	\$ -	\$ -	
Total Deferral/Variance Account Rate	s	-	1.329	\$ -	s		1,329	s -	s -	
Riders	*		,	·	*		•	*	,	
CBR Class B Rate Riders	\$	-	1,329	\$ -	\$	-	1,329	\$ -	\$ -	
GA Rate Riders	\$	-	601,593	\$ -	\$	-	601,593	\$ -	\$ -	
Low Voltage Service Charge	\$	-	1,329	\$ -			1,329	\$ -	\$ -	
Smart Meter Entity Charge (if applicable)	\$	-	1	\$ -	\$	-	1	\$ -	\$ -	
Additional Fixed Rate Riders	s		1	\$ -	s		1	s -	\$ -	
Additional Volumetric Rate Riders			1,329	\$ -	s	-	1,329	\$ -	\$ -	
Sub-Total B - Distribution (includes			, , , , , ,				,,,,,,		4 (50.50)	4.050/
Sub-Total A)				\$ 5,092.07				\$ 5,038.51	\$ (53.56)	-1.05%
RTSR - Network	\$	3.1758	1,329	\$ 4,220.64	\$	3.8813	1,329	\$ 5,158.25	\$ 937.61	22.21%
RTSR - Connection and/or Line and		2.7221	1,329	\$ 3,617.67		2.7547	1,329	\$ 3,661.00	\$ 43.33	1.20%
Transformation Connection	•	2.7221	1,329	\$ 3,017.07	•	2.7347	1,329	\$ 3,001.00	φ 43.33	1.20%
Sub-Total C - Delivery (including Sub-				\$ 12,930.38				\$ 13,857.76	\$ 927.38	7.17%
Total B)				φ 12,930.30				φ 13,037.70	\$ 321.30	7.1770
Wholesale Market Service Charge	s	0.0034	630,830	\$ 2,144.82		0.0034	627,582	\$ 2,133.78	\$ (11.05	-0.51%
(WMSC)	•	0.0034	000,000	Ψ 2,144.02	*	0.0034	027,302	φ 2,133.76	Ψ (11.05)	0.5170
Rural and Remote Rate Protection	•	0.0005	630,830	\$ 315.42		0.0005	627,582	\$ 313.79	\$ (1.62)	-0.51%
(RRRP)	*		000,000	· ·	1		021,002	-	, , ,	
Standard Supply Service Charge	\$	0.25	1	\$ 0.25		0.25	1	\$ 0.25		0.00%
Average IESO Wholesale Market Price	\$	0.1101	630,830	\$ 69,454.43	\$	0.1101	627,582	\$ 69,096.76	\$ (357.67)	-0.51%
Total Bill on Average IESO Wholesale Market Price		-		\$ 84,845.30			·	\$ 85,402.33		0.66%
HST		13%		\$ 11,029.89		13%		\$ 11,102.30	\$ 72.41	0.66%
Ontario Electricity Rebate		21.2%		\$ -		21.2%		\$ -		
Total Bill on Average IESO Wholesale Market Price				\$ 95,875.19				\$ 96,504.64	\$ 629.45	0.66%

Customer Class: LARGE USE SERVICE CLASSIFICATION

RPP / Non-RPP: Non-RPP (Dther)

Consumption 3,559,916 kWh

Demand 8,052

Current Loss Factor 1.0145

Proposed/Approved Loss Factor 1.0145

		Current Ol	EB-Approve	d		Proposed						pact	
	Rate		Volume		Charge		Rate	Volume		Charge			
	(\$)				(\$)		(\$)			(\$)	\$	Change	% Change
Monthly Service Charge	\$	9,343.15	1	\$	9,343.15	\$	9,343.15	1	\$	9,343.15	\$	-	0.00%
Distribution Volumetric Rate	\$	2.2526	8052	\$	18,137.94	\$	2.3387	8052	\$	18,831.21	\$	693.28	3.82%
Fixed Rate Riders	\$	-	1	\$	-	\$	-	1	\$	-	\$	-	
Volumetric Rate Riders	\$	(0.0996)	8052	\$	(801.98)	\$	(0.0950)	8052	\$	(764.94)	\$	37.04	-4.62%
Sub-Total A (excluding pass through)				\$	26,679.11				\$	27,409.42	\$	730.32	2.74%
Line Losses on Cost of Power	\$		-	\$	-	\$	-	-	\$	-	\$	-	
Total Deferral/Variance Account Rate	e	_	8,052	¢	_	s	_	8,052	s	_	\$	_	
Riders	•					9	-		1		Ψ		
CBR Class B Rate Riders	\$	-	8,052		-	\$	-	8,052		-	\$	-	
GA Rate Riders	\$	-	3,559,916		-	\$	-	3,559,916		-	\$	-	
Low Voltage Service Charge	\$	-	8,052	\$	-			8,052	\$	-	\$	-	
Smart Meter Entity Charge (if applicable)	e	_	1	s		\$	_	4	s	_	\$		
	•	-	'	Ψ	-	9	-	'	٠	-	Ψ	-	
Additional Fixed Rate Riders	\$	-	1	\$	-	\$	-	1	\$	-	\$	-	
Additional Volumetric Rate Riders			8,052	\$	-	\$	-	8,052	\$	-	\$	-	
Sub-Total B - Distribution (includes				\$	26,679.11				s	27,409.42	•	730.32	2.74%
Sub-Total A)				l '									
RTSR - Network	\$	3.3839	8,052	\$	27,247.16	\$	4.1356	8,052	\$	33,299.85	\$	6,052.69	22.21%
RTSR - Connection and/or Line and	•	2.9701	8,052	\$	23,915.25		3.0056	8.052	\$	24.201.09	\$	285.85	1.20%
Transformation Connection	Ÿ	2.5701	0,002	Ť	20,010.20	•	5.0050	0,032	•	24,201.03	•	200.00	1.2070
Sub-Total C - Delivery (including Sub-				s	77,841.51				\$	84,910.36	\$	7.068.85	9.08%
Total B)				Ψ	77,041.01				•	04,510.50	Ψ	7,000.00	3.0070
Wholesale Market Service Charge	s	0.0034	3,611,535	\$	12,279.22		0.0034	3,611,535	\$	12,279.22	\$	_	0.00%
(WMSC)	*	0.000	0,011,000	Ť	,	*	0.000	0,011,000	Υ	12,210122	*		
Rural and Remote Rate Protection	s	0.0005	3,611,535	\$	1,805.77	s	0.0005	3,611,535	s	1,805.77	\$	-	0.00%
(RRRP)	*		0,011,000					0,011,000	*				
Standard Supply Service Charge	\$	0.25	1	\$	0.25		0.25	1	\$	0.25		-	0.00%
Average IESO Wholesale Market Price	\$	0.1101	3,611,535	\$	397,629.98	\$	0.1101	3,611,535	\$	397,629.98	\$	-	0.00%
Total Bill on Average IESO Wholesale Market Price				\$	489,556.73				\$	496,625.58		7,068.85	1.44%
HST		13%		\$	63,642.37	ĺ	13%		\$	64,561.33	\$	918.95	1.44%
Ontario Electricity Rebate		21.2%		\$	-		21.2%		\$	-			
Total Bill on Average IESO Wholesale Market Price				\$	553,199.10				\$	561,186.91	\$	7,987.80	1.44%

		Current Ol	B-Approve	i				Proposed			Im	pact
	F	Rate	Volume	Charge			Rate	Volume	Charge			
		(\$)		(\$)			(\$)		(\$)		Change	% Change
Monthly Service Charge	\$	4.87		\$	4.87	\$	5.24		\$ 5.24		0.37	7.60%
Distribution Volumetric Rate	\$	0.0200	738	\$	14.76	\$	0.0215	738	\$ 15.87	\$	1.11	7.50%
Fixed Rate Riders	\$	-	1	\$	-	\$	-	1	\$ -	\$	-	
Volumetric Rate Riders	\$	(0.0032)	738	\$	(2.36)	\$	(0.0015)	738	\$ (1.11	) \$	1.25	-53.13%
Sub-Total A (excluding pass through)				\$	17.27				\$ 20.00	\$	2.73	15.82%
Line Losses on Cost of Power	\$	0.1072	36	\$	3.84	\$	0.1072	32	\$ 3.42	\$	(0.43)	-11.11%
Total Deferral/Variance Account Rate			738	\$	_	s		738	s -	\$		
Riders	3	•	730	φ	-	Þ	-	130	-	Φ	-	
CBR Class B Rate Riders	\$	-	738	\$	-	\$	-	738	\$ -	\$	-	
GA Rate Riders	\$	-	738	\$	-	\$	-	738	\$ -	\$	-	
Low Voltage Service Charge	\$	-	738	\$	-			738	\$ -	\$	-	
Smart Meter Entity Charge (if applicable)			4	\$	_					\$		
	*	-	1	Ф	-	\$	-	1	\$ -	Þ	-	
Additional Fixed Rate Riders	\$	-	1	\$	-	\$	-	1	\$ -	\$	-	
Additional Volumetric Rate Riders			738	\$	-	\$	-	738	\$ -	\$	-	
Sub-Total B - Distribution (includes				•	21.11				\$ 23.42		2.30	10.92%
Sub-Total A)				\$	21.11				\$ 23.42	\$	2.30	10.92%
RTSR - Network	\$	0.0068	774	\$	5.26	\$	0.0083	770	\$ 6.39	\$	1.13	21.43%
RTSR - Connection and/or Line and	s	0.0061	774	\$	4.72		0.0062	770	\$ 4.77	s	0.05	1.12%
Transformation Connection	3	0.0001	774	φ	4.12	Þ	0.0062	770	\$ 4.77	Φ	0.05	1.1276
Sub-Total C - Delivery (including Sub-				\$	31.09				\$ 34.58		3.48	11.21%
Total B)				•	31.09				\$ 34.30	1 3	3.40	11.2170
Wholesale Market Service Charge	s	0.0034	774	\$	2.63		0.0034	770	\$ 2.62	6	(0.01)	-0.51%
(WMSC)	3	0.0034	774	φ	2.03	Þ	0.0034	770	\$ 2.02	ıφ	(0.01)	-0.51%
Rural and Remote Rate Protection		0.0005	774	\$	0.39		0.0005	770	\$ 0.38		(0.00)	-0.51%
(RRRP)	3	0.0005	774	φ	0.39	<b>&gt;</b>	0.0005	770	\$ 0.38	Ψ	(0.00)	-0.51%
Standard Supply Service Charge	\$	0.25	1	\$	0.25	\$	0.25	1	\$ 0.25	\$	-	0.00%
TOU - Off Peak	\$	0.0850	480	\$	40.77	\$	0.0850	480	\$ 40.77	\$	-	0.00%
TOU - Mid Peak	\$	0.1190	125	\$	14.93	\$	0.1190	125	\$ 14.93	\$	-	0.00%
TOU - On Peak	\$	0.1760	133	\$	23.38	\$	0.1760	133	\$ 23.38	\$	-	0.00%
Total Bill on TOU (before Taxes)				\$ 1	13.45				\$ 116.92	\$	3.47	3.06%
HST		13%		\$	14.75		13%		\$ 15.20	\$	0.45	3.06%
Ontario Electricity Rebate		21.2%		\$ (	24.05)		21.2%		\$ (24.79	) \$	(0.74)	
Total Bill on TOU				\$ 1	04.14				\$ 107.33	\$	3.18	3.06%

		Current OI	B-Approve	d				Proposed				Im	pact
		Rate	Volume		Charge		Rate	Volume		Charge			
		(\$)			(\$)		(\$)			(\$)	\$	Change	% Change
Monthly Service Charge	\$	5.88	1	\$	5.88	\$	5.89		\$	5.89		0.01	0.17%
Distribution Volumetric Rate	\$	8.4045	0.351	\$	2.95	\$	8.4126	0.351	\$	2.95	\$	0.00	0.10%
Fixed Rate Riders	\$	-	1	\$	-	\$	-	1	\$	-	\$	-	
Volumetric Rate Riders	\$	(0.4706)	0.351	\$	(0.17)	\$	(0.7259)	0.351	\$	(0.25)	\$	(0.09)	54.25%
Sub-Total A (excluding pass through)				\$					\$	8.59		(0.08)	-0.89%
Line Losses on Cost of Power	\$	0.1101	6	\$	0.64	\$	0.1101	5	\$	0.57	\$	(0.07)	-11.11%
Total Deferral/Variance Account Rate			0	\$	_	s	_	0	\$	_	s		
Riders	<b>*</b>	-		Ψ	=	٠	-	۰	Ψ	-	Ψ	-	
CBR Class B Rate Riders	\$	-	0	\$	-	\$	-	0	\$	-	\$	-	
GA Rate Riders	\$	-	120	\$	-	\$	-	120	\$	-	\$	-	
Low Voltage Service Charge	\$	-	0	\$	-			0	\$	-	\$	-	
Smart Meter Entity Charge (if applicable)			1	\$		s			s		\$		
	*	•	'	Ψ	=	ð	-	'	Þ	•	Ψ	-	
Additional Fixed Rate Riders	\$	-	1	\$		\$	-	1	\$	-	\$	-	
Additional Volumetric Rate Riders			0	\$	-	\$	-	0	\$	-	\$	-	
Sub-Total B - Distribution (includes				\$	9.31				\$	9.16	\$	(0.15)	-1.59%
Sub-Total A)									9			` ′	
RTSR - Network	\$	1.7090	0	\$	0.60	\$	2.0887	0	\$	0.73	\$	0.13	22.22%
RTSR - Connection and/or Line and	s	2,5155	0	\$	0.88	•	2,5456	0	\$	0.89	\$	0.01	1.20%
Transformation Connection	*	2.5155	Ů	Ψ	0.00	٠	2.0400	•	•	0.03	Ψ	0.01	1.2070
Sub-Total C - Delivery (including Sub-				\$	10.79				\$	10.79	\$	(0.00)	-0.04%
Total B)				Ť	10.10				•		•	(0.00)	0.0170
Wholesale Market Service Charge	s	0.0034	126	\$	0.43	s	0.0034	125	s	0.43	s	(0.00)	-0.51%
(WMSC)	ľ	0.0001	120	Ψ.	0.10	*	0.0001	.20	*	0.10	*	(0.00)	0.0170
Rural and Remote Rate Protection	s	0.0005	126	\$	0.06	s	0.0005	125	s	0.06	\$	(0.00)	-0.51%
(RRRP)	ľ			1		١.		.20	١.		· ·	(0.00)	
Standard Supply Service Charge	\$	0.25	1	\$	0.25		0.25	1	\$	0.25		-	0.00%
Average IESO Wholesale Market Price	\$	0.1101	120	\$	13.21	\$	0.1101	120	\$	13.21	\$	-	0.00%
Total Bill on Average IESO Wholesale Market Price				\$	24.74				\$	24.74		(0.01)	-0.03%
HST		13%		\$	3.22		13%		\$	3.22	\$	(0.00)	-0.03%
Ontario Electricity Rebate		21.2%		\$	(5.25)		21.2%		\$	(5.24)			
Total Bill on Average IESO Wholesale Market Price				\$	22.71				\$	22.71	\$	(0.01)	-0.03%

Customer Class:	STREET LIGHTING SERVICE CLASSIFICATION	
RPP / Non-RPP:	Non-RPP (Other)	
Consumption	31	kWh
Demand	0	kW
Current Loss Factor	1.0486	
Proposed/Approved Loss Factor	1.0432	

		Current OF	B-Approve			Proposed						lm	npact	
	Rate		Volume	С	harge		Rate	Volume		Charge				
	(\$)				(\$)		(\$)			(\$)		Change	% Change	
Monthly Service Charge	\$	2.11		\$	2.11		1.44	1	\$	1.44		(0.67)	-31.75%	
Distribution Volumetric Rate	\$	32.5022	0.085	\$	2.76	\$	22.1235	0.085	\$	1.88		(0.88)	-31.93%	
Fixed Rate Riders	\$	-	1	\$	-	\$	-	1	\$	-	\$	-		
Volumetric Rate Riders	\$	(20.0597)	0.085		(1.71)	\$	18.7941	0.085	\$	1.60		3.30	-193.69%	
Sub-Total A (excluding pass through)				\$	3.17				\$	4.92		1.75	55.26%	
Line Losses on Cost of Power	\$	0.1101	2	\$	0.17	\$	0.1101	1	\$	0.15	\$	(0.02)	-11.11%	
Total Deferral/Variance Account Rate	•	_	0	\$	_		_	0	\$	_	\$	_		
Riders	*	_				•	_	•	Ι Ψ		· .			
CBR Class B Rate Riders	\$	-	0	\$	-	\$	-	0	\$	-	\$	-		
GA Rate Riders	\$	-	31	\$	-	\$	-	31	\$	-	\$	-		
Low Voltage Service Charge	\$	-	0	\$	-			0	\$	-	\$	-		
Smart Meter Entity Charge (if applicable)		_	1	\$	_		_	4			\$	_		
	*	- 1		Ψ		*	-	'	۳	-	· .			
Additional Fixed Rate Riders	\$	-	1	\$	-	\$	-	1	\$	-	\$	-		
Additional Volumetric Rate Riders			0	\$	-	\$	-	0	\$	-	\$	-		
Sub-Total B - Distribution (includes				\$	3.33				\$	5.07	\$	1.73	51.96%	
Sub-Total A)											· .			
RTSR - Network	\$	1.6801	0	\$	0.14	\$	2.0533	0	\$	0.17	\$	0.03	22.21%	
RTSR - Connection and/or Line and	s	2,4729	0	\$	0.21	s	2,5025	0	\$	0.21	¢	0.00	1.20%	
Transformation Connection	*	2.4723	0	Ψ	0.21	•	2.3023	•	۳	0.21	Ψ	0.00	1.2070	
Sub-Total C - Delivery (including Sub-				\$	3.69				\$	5.45	•	1.77	47.91%	
Total B)				Ψ	3.03				Ψ	0.40	Ψ		47.5170	
Wholesale Market Service Charge	s	0.0034	33	¢.	0.11	s	0.0034	32	s	0.11	6	(0.00)	-0.51%	
(WMSC)	*	0.0034	55	Ψ	0.11	*	0.0034	32	Ψ	0.11	Ψ	(0.00)	0.5170	
Rural and Remote Rate Protection	•	0.0005	33	¢	0.02	s	0.0005	32	e	0.02	¢	(0.00)	-0.51%	
(RRRP)	*		55	Ψ		l .		32	Ψ		· ·	(0.00)		
Standard Supply Service Charge	\$	0.25	1	\$	0.25		0.25	1	\$	0.25		-	0.00%	
Average IESO Wholesale Market Price	\$	0.1101	31	\$	3.41	\$	0.1101	31	\$	3.41	\$	-	0.00%	
Total Bill on Average IESO Wholesale Market Price				\$	7.48				\$	9.24	\$	1.77	23.61%	
HST		13%		\$	0.97	l	13%		\$	1.20	\$	0.23	23.61%	
Ontario Electricity Rebate		21.2%		\$	-	l	21.2%		\$	-	l			
Total Bill on Average IESO Wholesale Market Price				\$	8.45				\$	10.44	\$	2.00	23.61%	

### Appendix F – Metrics and Targets

		Proposed Unit Performance M				
OPUCN Category	OEB Performance Category	Proposed Measure (1),(2)(7)(4)	2021 Target <sup>(3)(4)(9)</sup>	Commentary (10)	Capital Project Codes <sup>(8)</sup>	Account #
inancial	Asset Management	Capital Design Cost \$/km UG renewal	\$ 3,605.00	2021 Target is based on 3 year historical average spend and includes only OPUCN internal costs.	SR-06	1845
		Capital Design Cost \$/km OH renewal	\$ 11,763.00	2021 Target is based on 5 year historical average spend and includes only OPUCN internal costs.	SR-01	1835
		Capital Design Cost \$/pole OH renewal	\$ 360.29	2021 Target is based on 5 year historical average spend and includes only OPUCN internal costs. Excludes 5 spot renewals.	SR-01	1830
		Capital Expansion Design Cost \$/Lot	\$ 315.00	Historical data inconsistent. 2021 Target based on assumptions of external and internal costs.	SA-03	1845
	Cost Control	\$/km - Vegetation Management	\$ 286.5:	2021 Target is based on 3 year historical average increased to account for expected contractor cost increases. External costs and internal administration based on a total of 1354 km of primary and secondary conductors. Excludes spot trimming	Not Applicable	5120
	cost control	\$/km - System Patrol	\$ 25.00	New internal work - no historical data. 2021 Target based estimates of internal costs to inspect 190km	Not Applicable	5120
			4 44400	Pole replacement & reactive programs. 2021 Target based on 3 year historical average for 44kV, 15kV, 3 phase and single phase poles.	SR-03, SR-10	1830
		\$/Pad-mount Tx spot replaced		Excludes motor vehicle accidents.     Reactive program. 2021 Target is based on 5 year historical average for padmount transformers ranging from 50kVA to 500kVA.	SR-10	1850
		\$/Pole-mount Tx spot replaced	\$ 4,463.00	Reactive program. 2021 Target is based on 5 year historical average of pole mount transformers single and three phase ranging from 25kVA to	SR-10	1850
		Wrench Time	509	2021 Target excludes travel time, training, vacation, administration, job planning, sick time, statutory 6 holidays.	Not Applicable	Not Applicable
		SAIDI (defective equipment - minutes) <sup>(5)</sup>	29.2	2021 Target is based on calculated 4 five year rolling average.	Not Applicable	Not Applicable
		SAIFI (defective equipment - number of occurrences) <sup>(5)</sup>	0.4	2021 Target is based on calculated 1 five year rolling average.	Not Applicable	Not Applicable
		SAIDI (scheduled outages - minutes) <sup>(6)</sup>	5.7	2021 Target is based calculated five 2 year rolling average.	Not Applicable	Not Applicable
-		SAIFI (scheduled outages - occurrences) <sup>(6)</sup>	0.0	2021 Target is based on calculated 9 five year rolling average.	Not Applicable	Not Applicable
Any of the above meas Targets will be updated	sures will be adjusted and d each year beyond 2021 a	   Ill try to identify explanatory variables to bet   aligned with the OEB's Activity and Program E  s more historical performance information is   ain metrics may need to be filed in confidenc	Based Benchmarking available to generat	Initiative (EB-2018-0278) to the extent i e meaningful targets for 2022-2025.		i.
) Cause Code 5 - Interrup ) Cause Code 1 - Interrup	ption caused by defective option caused by schedule o	equipment				
	orical based and have not	of the Distribution System Plan, July 2020 at <i>F</i> been adjusted to account for inflation.	Appendix 2-1 of Exhilator	pit 2.		